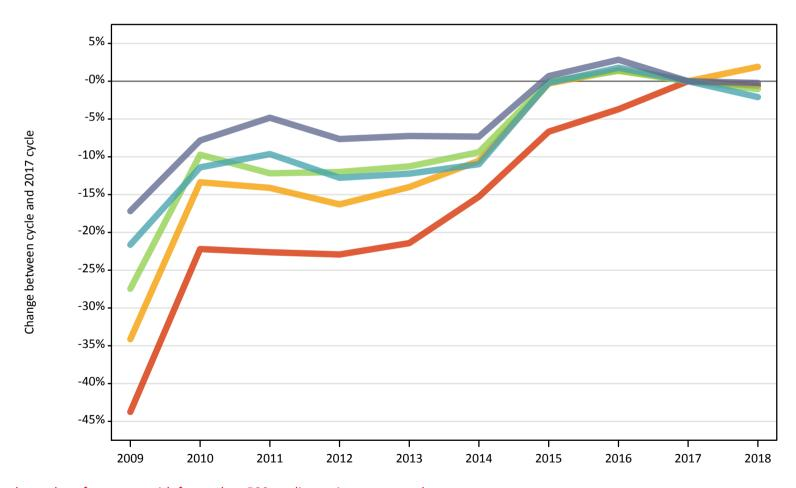
June Deadline Analysis: SIMD quintile



Applicants by SIMD quintile 2016, age and sex at the 30 June deadline


I.13.1 Applicants by SIMD quintile 2016: Scottish domiciled applicants Difference between cycle and 2017 cycle

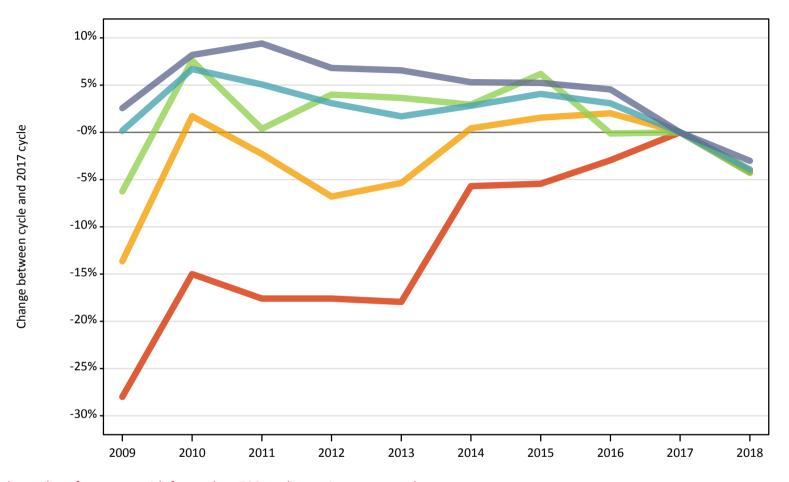




I.13.2 18 year old applicants by SIMD quintile 2016: Scottish domiciled applicants

Difference between cycle and 2017 cycle





I.13.3 Applicants by age and SIMD quintile 2016: Scottish domiciled applicants

Age group and SIMD quintile 2016		2009	2010	2011	2012	2013	2014	2015	2016	2017	2018
Under 18	Quintile 1	70	90	70	70	60	70	70	80	90	70
	Quintile 2	110	130	110	90	100	90	110	90	110	120
	Quintile 3	220	200	170	160	150	150	140	170	170	150
	Quintile 4	270	260	260	220	150	180	180	220	200	200
	Quintile 5	330	310	310	270	230	210	230	230	240	240
18	Quintile 1	1,440	1,700	1,650	1,650	1,640	1,890	1,890	1,940	2,000	1,920
	Quintile 2	2,220	2,620	2,510	2,400	2,440	2,580	2,610	2,630	2,570	2,470
	Quintile 3	3,260	3,750	3,500	3,620	3,610	3,580	3,700	3,480	3,480	3,330
	Quintile 4	4,610	4,910	4,830	4,740	4,680	4,730	4,790	4,740	4,600	4,420
	Quintile 5	6,390	6,740	6,810	6,650	6,640	6,560	6,550	6,510	6,230	6,040
19	Quintile 1	400	540	580	550	550	560	530	570	600	630
	Quintile 2	540	760	760	790	760	720	740	770	750	730
	Quintile 3	810	1,090	1,090	1,080	1,030	1,070	1,040	1,190	1,110	1,120
	Quintile 4	1,200	1,340	1,360	1,390	1,370	1,390	1,510	1,490	1,530	1,500
	Quintile 5	1,440	1,670	1,800	1,850	1,810	1,780	1,890	1,960	1,880	2,060
20 and over	Quintile 1	2,360	3,590	3,600	3,600	3,720	3,940	4,610	4,740	4,920	4,950
	Quintile 2	2,280	3,270	3,330	3,260	3,430	3,610	4,340	4,450	4,390	4,650
	Quintile 3	2,380	3,280	3,330	3,240	3,380	3,550	4,320	4,500	4,450	4,510
	Quintile 4	2,540	3,240	3,480	3,240	3,450	3,490	4,490	4,750	4,660	4,650
	Quintile 5	2,780	3,460	3,640	3,430	3,580	3,690	4,630	4,880	4,860	4,840
All ages	Quintile 1	4,280	5,920	5,890	5,870	5,980	6,450	7,100	7,330	7,610	7,560
	Quintile 2	5,150	6,780	6,720	6,550	6,730	7,000	7,800	7,940	7,820	7,970
	Quintile 3	6,680	8,310	8,090	8,100	8,170	8,340	9,200	9,330	9,210	9,110
	Quintile 4	8,620	9,740	9,930	9,590	9,650	9,790	10,970	11,190	11,000	10,760
	Quintile 5	10,940	12,170	12,570	12,200	12,250	12,240	13,300	13,580	13,210	13,180

I.13.4 Applicants by age and SIMD quintile 2016: Scottish domiciled applicants Difference between cycle and 2017 cycle

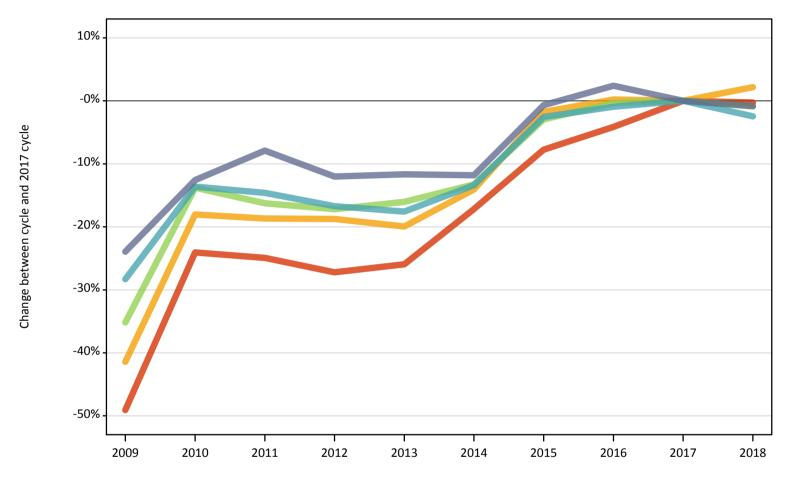
Age group and SIMD quintile 2016		2009	2010	2011	2012	2013	2014	2015	2016	2017	2018
Under 18	Quintile 1	-15%	8%	-22%	-20%	-31%	-23%	-21%	-12%	0%	-15%
	Quintile 2	3%	14%	-1%	-16%	-8%	-23%	-4%	-18%	0%	11%
	Quintile 3	31%	20%	3%	-5%	-12%	-14%	-14%	-1%	0%	-11%
	Quintile 4	36%	28%	31%	9%	-24%	-12%	-9%	8%	0%	-1%
	Quintile 5	38%	28%	31%	11%	-5%	-13%	-6%	-5%	0%	-0%
18	Quintile 1	-28%	-15%	-18%	-18%	-18%	-6%	-5%	-3%	0%	-4%
	Quintile 2	-14%	2%	-2%	-7%	-5%	0%	2%	2%	0%	-4%
	Quintile 3	-6%	8%	0%	4%	4%	3%	6%	-0%	0%	-4%
	Quintile 4	0%	7%	5%	3%	2%	3%	4%	3%	0%	-4%
	Quintile 5	3%	8%	9%	7%	7%	5%	5%	5%	0%	-3%
19	Quintile 1	-33%	-11%	-4%	-10%	-8%	-8%	-12%	-5%	0%	3%
	Quintile 2	-28%	2%	2%	5%	1%	-5%	-1%	2%	0%	-3%
	Quintile 3	-27%	-2%	-2%	-2%	-7%	-4%	-6%	7%	0%	1%
	Quintile 4	-22%	-13%	-11%	-10%	-11%	-9%	-1%	-3%	0%	-2%
	Quintile 5	-24%	-12%	-4%	-2%	-4%	-5%	0%	4%	0%	9%
20 and over	Quintile 1	-52%	-27%	-27%	-27%	-24%	-20%	-6%	-4%	0%	1%
	Quintile 2	-48%	-25%	-24%	-26%	-22%	-18%	-1%	2%	0%	6%
	Quintile 3	-46%	-26%	-25%	-27%	-24%	-20%	-3%	1%	0%	2%
	Quintile 4	-46%	-31%	-25%	-30%	-26%	-25%	-4%	2%	0%	-0%
	Quintile 5	-43%	-29%	-25%	-29%	-26%	-24%	-5%	0%	0%	-0%
All ages	Quintile 1	-44%	-22%	-23%	-23%	-21%	-15%	-7%	-4%	0%	-1%
	Quintile 2	-34%	-13%	-14%	-16%	-14%	-11%	-0%	1%	0%	2%
	Quintile 3	-27%	-10%	-12%	-12%	-11%	-9%	-0%	1%	0%	-1%
	Quintile 4	-22%	-11%	-10%	-13%	-12%	-11%	-0%	2%	0%	-2%
	Quintile 5	-17%	-8%	-5%	-8%	-7%	-7%	1%	3%	0%	-0%

Note: The percentage change is not recorded in the above table for groups with fewer than 10 applicants in that cycle or in the 2017 cycle.

I.13.5 Applicants by SIMD quintile 2016: Scottish domiciled applicants (Women)

Difference between cycle and 2017 cycle

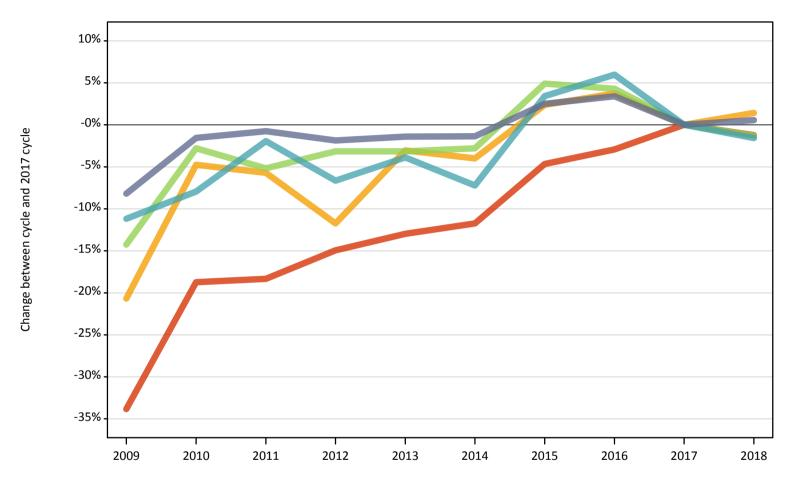




I.13.6 Applicants by SIMD quintile 2016: Scottish domiciled applicants (Men)

Difference between cycle and 2017 cycle





I.13.7 Applicants by sex and SIMD quintile 2016: Scottish domiciled applicants

Sex and SIMD quintile 2016		2009	2010	2011	2012	2013	2014	2015	2016	2017	2018
Women	Quintile 1	2,520	3,760	3,720	3,600	3,670	4,100	4,570	4,750	4,950	4,940
	Quintile 2	2,970	4,160	4,120	4,120	4,060	4,360	4,980	5,080	5,070	5,180
	Quintile 3	3,770	5,010	4,860	4,810	4,880	5,040	5,640	5,790	5,810	5,760
	Quintile 4	4,800	5,790	5,720	5,580	5,520	5,800	6,530	6,640	6,700	6,530
	Quintile 5	5,730	6,590	6,940	6,630	6,660	6,640	7,480	7,710	7,530	7,470
Men	Quintile 1	1,760	2,160	2,170	2,260	2,310	2,350	2,530	2,580	2,660	2,630
	Quintile 2	2,180	2,620	2,600	2,430	2,670	2,640	2,820	2,860	2,750	2,790
	Quintile 3	2,910	3,300	3,220	3,290	3,290	3,300	3,570	3,540	3,400	3,350
	Quintile 4	3,820	3,960	4,220	4,010	4,130	3,990	4,450	4,560	4,300	4,230
	Quintile 5	5,210	5,590	5,630	5,570	5,590	5,600	5,820	5,870	5,670	5,710

I.13.8 Applicants by sex and SIMD quintile 2016: Scottish domiciled applicants Difference between cycle and 2017 cycle

Sex and SIMD quintile 2016		2009	2010	2011	2012	2013	2014	2015	2016	2017	2018
Women	Quintile 1	-49%	-24%	-25%	-27%	-26%	-17%	-8%	-4%	0%	-0%
	Quintile 2	-41%	-18%	-19%	-19%	-20%	-14%	-2%	0%	0%	2%
	Quintile 3	-35%	-14%	-16%	-17%	-16%	-13%	-3%	-0%	0%	-1%
	Quintile 4	-28%	-14%	-15%	-17%	-18%	-13%	-3%	-1%	0%	-2%
	Quintile 5	-24%	-13%	-8%	-12%	-12%	-12%	-1%	2%	0%	-1%
Men	Quintile 1	-34%	-19%	-18%	-15%	-13%	-12%	-5%	-3%	0%	-1%
	Quintile 2	-21%	-5%	-6%	-12%	-3%	-4%	2%	4%	0%	1%
	Quintile 3	-14%	-3%	-5%	-3%	-3%	-3%	5%	4%	0%	-1%
	Quintile 4	-11%	-8%	-2%	-7%	-4%	-7%	3%	6%	0%	-2%
	Quintile 5	-8%	-2%	-1%	-2%	-1%	-1%	3%	3%	0%	1%

Note: The percentage change is not recorded in the above table for groups with fewer than 10 applicants in that cycle or in the 2017 cycle.

I.13.9 Technical notes and definitions

Applicants have been able to submit applications for all 2018 courses since early September.

Applicants who submit their applications to UCAS by the January deadline are considered 'on time' applicants for the large majority of courses offered through UCAS. Some art and design courses have a later deadline of 24 March. By definition all main scheme applications have been received by the 30 June deadline.

Counts of the number of applicants reported have been rounded to the nearest 10 applicants, this may result in instances where totals do not equal the sum of the components. Proportional changes have been rounded to the nearest whole percentage point.

Age

This statistical release uses country-specific age definitions which align with the cut off points for school/college cohorts within the different administrations of the UK. For England and Wales ages are defined on the 31 August, for Northern Ireland on the 1 July and for Scotland on the 28 February the following year. Defining ages in this way matches the assignment of children to school cohorts. For applicants outside of the UK the cohort cut off for England and Wales has been used.

Applicant

A person who has made an application in the UCAS system during the cycle reported (including applications for deferred entry). Records of prior acceptance (RPAs) are excluded.

Application

An application to a course at a provider made by an applicant in the UCAS main scheme. Applicants may make up to five main scheme applications.

Country of provider

An applicant may be counted once for each provider country they have applied to in the main scheme. If an applicant has applied to providers in multiple countries then the applicant is counted once within each country of provider applied to.

Domicile

Declared area of permanent residence. The Channel Islands and the Isle of Man have been assigned as 'Not EU'.

Ethnic group

High level grouping of ethnic origin as declared by the applicant: 'Asian', 'Black', 'Mixed', 'White', 'Other', 'Unknown'.

First time applicant

An applicant that did not apply to the UCAS scheme in the previous cycle.

Main scheme

The main UCAS application scheme through which up to five providers/courses can be applied to. This opens in September and closes to new applications on 30 June the following year.

Reapplier

An applicant that applied to the UCAS scheme in the previous cycle.

Sex

As declared by the applicant.

SIMD 2016

Scottish Index of Multiple Deprivation identifies small area concentrations of multiple deprivation across all of Scotland, providing a relative measure of deprivation among small areas (data zones). In this report, the SIMD 2016 has been used to group areas in each year in the times series.

POLAR3

Developed by HEFCE and classifies small areas across the UK into five groups, according to their level of young participation in HE. Each of these groups represents around 20 per cent of young people, and is ranked from quintile 1 (areas with the lowest young participation rates, considered as the most disadvantaged) to quintile 5 (highest young participation rates, considered most advantaged).

POLAR4

Developed by HEFCE and classifies small areas across the UK into five groups, according to their level of young participation in HE. Each of these groups represents around 20 per cent of young people, and is ranked from quintile 1 (areas with the lowest young participation rates, considered as the most disadvantaged) to quintile 5 (highest young participation rates, considered most advantaged). POLAR4 is the most recent version of the POLAR classification, and is available for the first time in UCAS? reporting since its launch in 2017.

Tariff Group of provider

Providers are grouped as higher, medium or lower tariff based on their average levels of attainment of their accepted applicants (summarised through UCAS Tariff points) in recent cycles. Each group of providers accounted for around a third of all UK 18 year old acceptances in recent cycles.

Subject group

The JACS3 classification used to classify courses into subject groups.