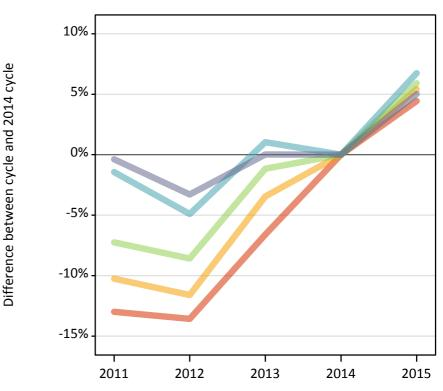
# **Daily Clearing Analysis: POLAR3**

Analysis at 00:05 on Friday 14 August 2015 (1 day after A level results day - No Scot.X1) PX.1 Placed 18 year old applicants from England by POLAR3 quintile: 1 day after A level results day Placed 18 year old applicants: change relative to 2014 cycle totals





#### PX.2 Placed 18 year old applicants from England by POLAR3 quintile: 1 day after A level results day

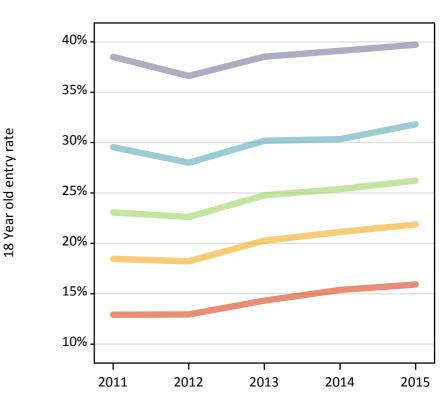
Applicant Status	POLAR3	2011	2012	2013	2014	2015
Placed	Quintile 1	16,170	16,060	17,360	18,580	19,410
	Quintile 2	23,430	23,070	25,200	26,100	27,520
	Quintile 3	30,240	29,800	32,220	32,600	34,530
	Quintile 4	37,770	36,440	38,720	38,320	40,900
	Quintile 5	51,060	49,570	51,260	51,250	53,820

#### **PX.3 Placed 18 year old applicants from England by POLAR3 quintile: 1 day after A level results day** Placed 18 year old applicants: change relative to 2014 cycle totals

Applicant Status	POLAR3	2011	2012	2013	2014	2015
Placed	Quintile 1	-13%	-14%	-7%	0%	4%
	Quintile 2	-10%	-12%	-3%	0%	5%
	Quintile 3	-7%	-9%	-1%	0%	6%
	Quintile 4	-1%	-5%	1%	0%	7%
	Quintile 5	-0%	-3%	0%	0%	5%

# **PX.4 Placed 18 year old applicants from England by POLAR3 quintile: 1 day after A level results day** Placed 18 year old applicants: entry rate





# **PX.5 Placed 18 year old applicants from England by POLAR3 quintile: 1 day after A level results day** Placed 18 year old applicants: entry rate

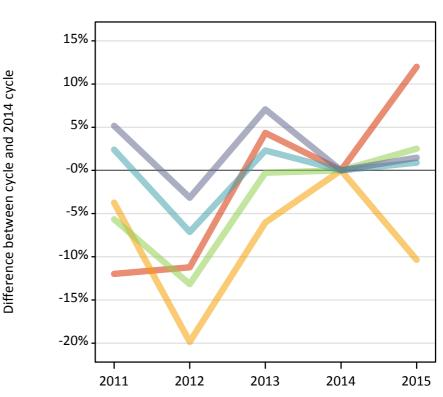
Applicant Status	POLAR3	2011	2012	2013	2014	2015
Placed	Quintile 1	12.9%	12.9%	14.3%	15.4%	15.9%
	Quintile 2	18.5%	18.2%	20.3%	21.1%	21.9%
	Quintile 3	23.1%	22.6%	24.8%	25.4%	26.2%
	Quintile 4	29.5%	28.0%	30.2%	30.3%	31.8%
	Quintile 5	38.5%	36.6%	38.5%	39.1%	39.7%

## PX.6 Placed 18 year old applicants from England by POLAR3 quintile: 1 day after A level results day

Applicant Status	POLAR3	2011	2012	2013	2014	2015
Placed	Quintile 1	100	100	100	100	100
	Quintile 2	143	141	142	137	137
	Quintile 3	179	175	173	165	165
	Quintile 4	229	216	211	197	200
	Quintile 5	298	283	269	254	249

## **PX.7 Placed 18 year old applicants from Northern Ireland by POLAR3 quintile: 1 day after A level results day** Placed 18 year old applicants: change relative to 2014 cycle totals





#### PX.8 Placed 18 year old applicants from Northern Ireland by POLAR3 quintile: 1 day after A level results day

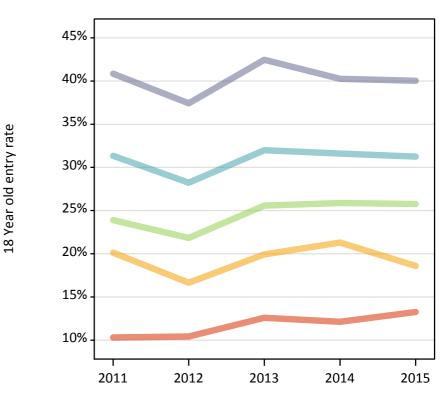
Applicant Status	POLAR3	2011	2012	2013	2014	2015
Placed	Quintile 1	350	350	410	390	440
	Quintile 2	670	560	650	700	620
	Quintile 3	1,020	940	1,080	1,080	1,110
	Quintile 4	2,170	1,970	2,170	2,120	2,140
	Quintile 5	2,920	2,690	2,970	2,780	2,820

#### **PX.9 Placed 18 year old applicants from Northern Ireland by POLAR3 quintile: 1 day after A level results day** Placed 18 year old applicants: change relative to 2014 cycle totals

Applicant Status	POLAR3	2011	2012	2013	2014	2015
Placed	Quintile 1	-12%	-11%	4%	0%	12%
	Quintile 2	-4%	-20%	-6%	0%	-10%
	Quintile 3	-6%	-13%	-0%	0%	3%
	Quintile 4	2%	-7%	2%	0%	1%
	Quintile 5	5%	-3%	7%	0%	1%

## **PX.10 Placed 18 year old applicants from Northern Ireland by POLAR3 quintile: 1 day after A level results day** Placed 18 year old applicants: entry rate





# **PX.11 Placed 18 year old applicants from Northern Ireland by POLAR3 quintile: 1 day after A level results day** Placed 18 year old applicants: entry rate

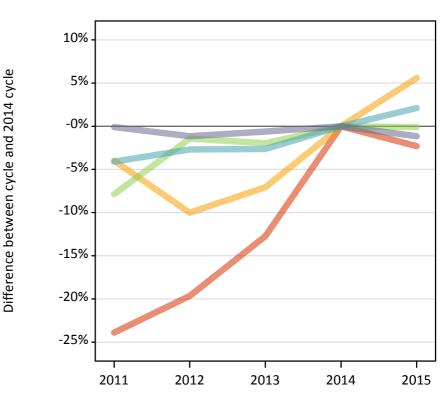
Applicant Status	POLAR3	2011	2012	2013	2014	2015
Placed	Quintile 1	10.3%	10.4%	12.6%	12.1%	13.2%
	Quintile 2	20.1%	16.6%	19.9%	21.3%	18.6%
	Quintile 3	23.9%	21.8%	25.6%	25.9%	25.8%
	Quintile 4	31.3%	28.2%	32.0%	31.6%	31.3%
	Quintile 5	40.9%	37.4%	42.5%	40.3%	40.0%

#### **PX.12** Placed 18 year old applicants from Northern Ireland by POLAR3 quintile: 1 day after A level results day Placed 18 year old applicants: entry rate (indexed to 100 = Quintile 1)

Applicant Status	POLAR3	2011	2012	2013	2014	2015
Placed	Quintile 1	100	100	100	100	100
	Quintile 2	195	160	158	176	140
	Quintile 3	232	209	203	213	194
	Quintile 4	304	271	254	261	236
	Quintile 5	396	359	338	332	302

## **PX.13 Placed 18 year old applicants from Scotland by POLAR3 quintile: 1 day after A level results day** Placed 18 year old applicants: change relative to 2014 cycle totals





## PX.14 Placed 18 year old applicants from Scotland by POLAR3 quintile: 1 day after A level results day

Applicant Status	POLAR3	2011	2012	2013	2014	2015
Placed	Quintile 1	430	450	490	570	550
	Quintile 2	1,280	1,200	1,240	1,330	1,400
	Quintile 3	1,920	2,060	2,050	2,090	2,080
	Quintile 4	3,090	3,130	3,140	3,220	3,290
	Quintile 5	6,510	6,440	6,480	6,520	6,440

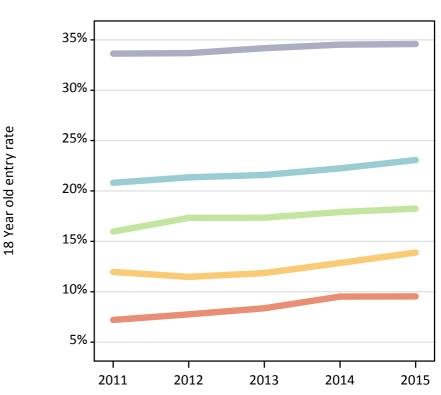
# PX.15 Placed 18 year old applicants from Scotland by POLAR3 quintile: 1 day after A level results day

Placed 18 year old applicants: change relative to 2014 cycle totals

Applicant Status	POLAR3	2011	2012	2013	2014	2015
Placed	Quintile 1	-24%	-20%	-13%	0%	-2%
	Quintile 2	-4%	-10%	-7%	0%	6%
	Quintile 3	-8%	-1%	-2%	0%	-0%
	Quintile 4	-4%	-3%	-3%	0%	2%
	Quintile 5	-0%	-1%	-1%	0%	-1%

## **PX.16 Placed 18 year old applicants from Scotland by POLAR3 quintile: 1 day after A level results day** Placed 18 year old applicants: entry rate





# **PX.17 Placed 18 year old applicants from Scotland by POLAR3 quintile: 1 day after A level results day** Placed 18 year old applicants: entry rate

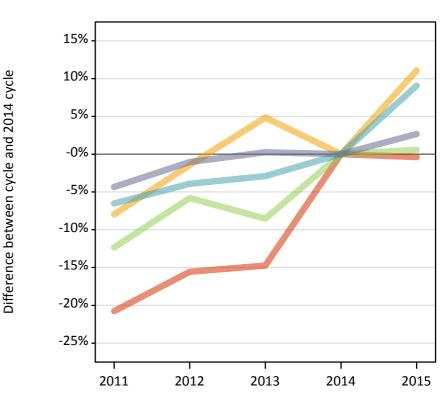
Applicant Status	POLAR3	2011	2012	2013	2014	2015
Placed	Quintile 1	7.2%	7.8%	8.4%	9.5%	9.5%
	Quintile 2	12.0%	11.5%	11.9%	12.9%	13.9%
	Quintile 3	16.0%	17.3%	17.3%	17.9%	18.3%
	Quintile 4	20.8%	21.4%	21.6%	22.2%	23.1%
	Quintile 5	33.6%	33.7%	34.2%	34.5%	34.6%

# PX.18 Placed 18 year old applicants from Scotland by POLAR3 quintile: 1 day after A level results day

Applicant Status	POLAR3	2011	2012	2013	2014	2015
Placed	Quintile 1	100	100	100	100	100
	Quintile 2	166	148	142	135	146
	Quintile 3	222	224	208	188	191
	Quintile 4	289	275	258	234	242
	Quintile 5	467	434	409	363	363

## **PX.19 Placed 18 year old applicants from Wales by POLAR3 quintile: 1 day after A level results day** Placed 18 year old applicants: change relative to 2014 cycle totals





## PX.20 Placed 18 year old applicants from Wales by POLAR3 quintile: 1 day after A level results day

Applicant Status	POLAR3	2011	2012	2013	2014	2015
Placed	Quintile 1	1,050	1,120	1,130	1,320	1,320
	Quintile 2	1,600	1,710	1,820	1,730	1,930
	Quintile 3	1,380	1,480	1,440	1,570	1,580
	Quintile 4	1,870	1,920	1,940	2,000	2,180
	Quintile 5	2,290	2,370	2,400	2,400	2,460

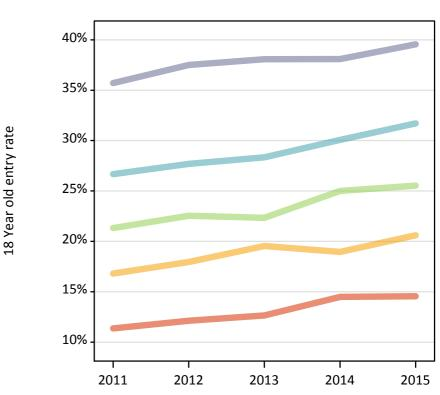
# PX.21 Placed 18 year old applicants from Wales by POLAR3 quintile: 1 day after A level results day

Placed 18 year old applicants: change relative to 2014 cycle totals

Applicant Status	POLAR3	2011	2012	2013	2014	2015
Placed	Quintile 1	-21%	-16%	-15%	0%	-0%
	Quintile 2	-8%	-1%	5%	0%	11%
	Quintile 3	-12%	-6%	-9%	0%	1%
	Quintile 4	-7%	-4%	-3%	0%	9%
	Quintile 5	-4%	-1%	0%	0%	3%

# **PX.22 Placed 18 year old applicants from Wales by POLAR3 quintile: 1 day after A level results day** Placed 18 year old applicants: entry rate






# **PX.23 Placed 18 year old applicants from Wales by POLAR3 quintile: 1 day after A level results day** Placed 18 year old applicants: entry rate

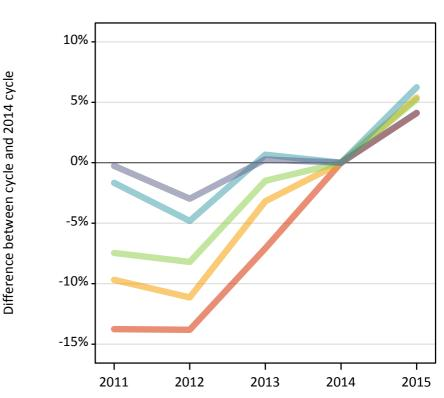
Applicant Status	POLAR3	2011	2012	2013	2014	2015
Placed	Quintile 1	11.4%	12.1%	12.6%	14.5%	14.5%
	Quintile 2	16.8%	18.0%	19.5%	19.0%	20.6%
	Quintile 3	21.3%	22.5%	22.3%	25.0%	25.5%
	Quintile 4	26.7%	27.7%	28.3%	30.1%	31.7%
	Quintile 5	35.7%	37.5%	38.1%	38.1%	39.6%

## PX.24 Placed 18 year old applicants from Wales by POLAR3 quintile: 1 day after A level results day

Applicant Status	POLAR3	2011	2012	2013	2014	2015
Placed	Quintile 1	100	100	100	100	100
	Quintile 2	148	148	155	131	142
	Quintile 3	188	186	177	173	175
	Quintile 4	235	228	224	208	218
	Quintile 5	314	310	301	263	272

## **PX.25 Placed 18 year old applicants from the UK by POLAR3 quintile: 1 day after A level results day** Placed 18 year old applicants: change relative to 2014 cycle totals





#### PX.26 Placed 18 year old applicants from the UK by POLAR3 quintile: 1 day after A level results day

Applicant Status	POLAR3	2011	2012	2013	2014	2015
Placed	Quintile 1	17,990	17,980	19,390	20,870	21,720
	Quintile 2	26,970	26,530	28,910	29,860	31,470
	Quintile 3	34,550	34,280	36,780	37,340	39,300
	Quintile 4	44,900	43,460	45,970	45,660	48,510
	Quintile 5	62,780	61,070	63,110	62,940	65,540

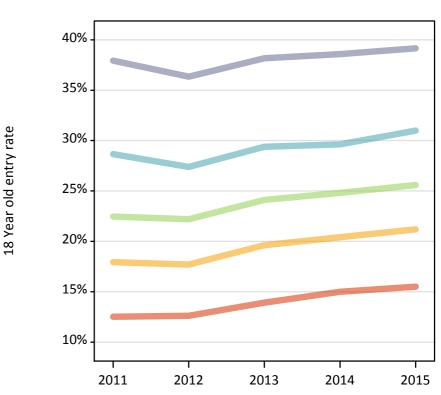
## PX.27 Placed 18 year old applicants from the UK by POLAR3 quintile: 1 day after A level results day

Placed 18 year old applicants: change relative to 2014 cycle totals

Applicant Status	POLAR3	2011	2012	2013	2014	2015
Placed	Quintile 1	-14%	-14%	-7%	0%	4%
	Quintile 2	-10%	-11%	-3%	0%	5%
	Quintile 3	-7%	-8%	-1%	0%	5%
	Quintile 4	-2%	-5%	1%	0%	6%
	Quintile 5	-0%	-3%	0%	0%	4%

# **PX.28 Placed 18 year old applicants from the UK by POLAR3 quintile: 1 day after A level results day** Placed 18 year old applicants: entry rate





# **PX.29 Placed 18 year old applicants from the UK by POLAR3 quintile: 1 day after A level results day** Placed 18 year old applicants: entry rate

Applicant Status	POLAR3	2011	2012	2013	2014	2015
Placed	Quintile 1	12.5%	12.6%	13.9%	15.0%	15.5%
	Quintile 2	17.9%	17.7%	19.6%	20.4%	21.2%
	Quintile 3	22.5%	22.2%	24.1%	24.8%	25.6%
	Quintile 4	28.7%	27.4%	29.4%	29.6%	31.0%
	Quintile 5	37.9%	36.3%	38.2%	38.6%	39.1%

## PX.30 Placed 18 year old applicants from the UK by POLAR3 quintile: 1 day after A level results day

Applicant Status	POLAR3	2011	2012	2013	2014	2015
Placed	Quintile 1	100	100	100	100	100
	Quintile 2	143	140	141	136	137
	Quintile 3	179	176	173	165	165
	Quintile 4	229	217	211	198	200
	Quintile 5	303	288	274	257	253