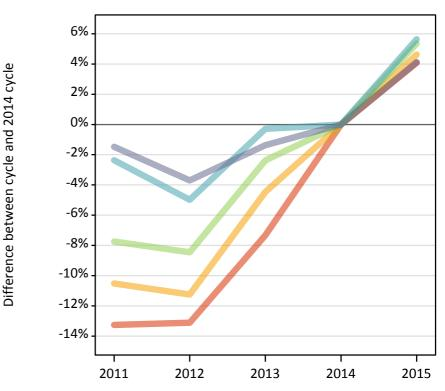
# **Daily Clearing Analysis: POLAR3**



Quintile 1
Quintile 2
Quintile 3
Quintile 4
Quintile 5



#### P.2 Placed 18 year old applicants from England by POLAR3 quintile: 4 days after A level results day

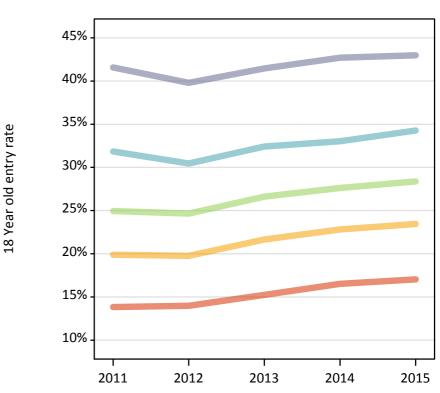
Applicant Status	POLAR3	2011	2012	2013	2014	2015
Placed	Quintile 1	17,300	17,330	18,490	19,950	20,760
	Quintile 2	25,230	25,020	26,930	28,190	29,490
	Quintile 3	32,710	32,460	34,620	35,460	37,360
	Quintile 4	40,710	39,620	41,580	41,700	44,050
	Quintile 5	55,120	53,880	55,180	55,950	58,250

#### **P.3 Placed 18 year old applicants from England by POLAR3 quintile: 4 days after A level results day** Placed 18 year old applicants: change relative to 2014 cycle totals

Applicant Status	POLAR3	2011	2012	2013	2014	2015
Placed	Quintile 1	-13%	-13%	-7%	0%	4%
	Quintile 2	-11%	-11%	-4%	0%	5%
	Quintile 3	-8%	-8%	-2%	0%	5%
	Quintile 4	-2%	-5%	-0%	0%	6%
	Quintile 5	-1%	-4%	-1%	0%	4%

# **P.4 Placed 18 year old applicants from England by POLAR3 quintile: 4 days after A level results day** Placed 18 year old applicants: entry rate





# **P.5 Placed 18 year old applicants from England by POLAR3 quintile: 4 days after A level results day** Placed 18 year old applicants: entry rate

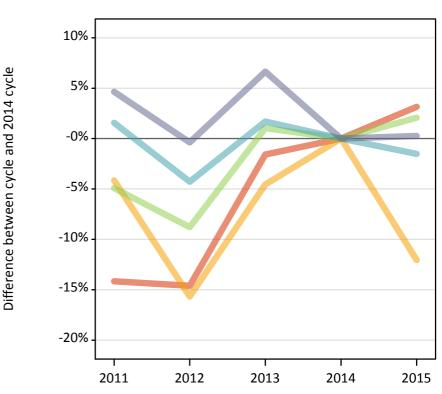
Applicant Status	POLAR3	2011	2012	2013	2014	2015
Placed	Quintile 1	13.8%	14.0%	15.2%	16.5%	17.0%
	Quintile 2	19.9%	19.8%	21.7%	22.8%	23.5%
	Quintile 3	24.9%	24.6%	26.6%	27.6%	28.4%
	Quintile 4	31.8%	30.5%	32.4%	33.0%	34.3%
	Quintile 5	41.6%	39.8%	41.5%	42.7%	43.0%

# P.6 Placed 18 year old applicants from England by POLAR3 quintile: 4 days after A level results day

Applicant Status	POLAR3	2011	2012	2013	2014	2015
Placed	Quintile 1	100	100	100	100	100
	Quintile 2	144	141	142	138	138
	Quintile 3	180	176	175	167	167
	Quintile 4	230	218	213	200	201
	Quintile 5	301	285	272	259	252

## **P.7 Placed 18 year old applicants from Northern Ireland by POLAR3 quintile: 4 days after A level results day** Placed 18 year old applicants: change relative to 2014 cycle totals





## P.8 Placed 18 year old applicants from Northern Ireland by POLAR3 quintile: 4 days after A level results day

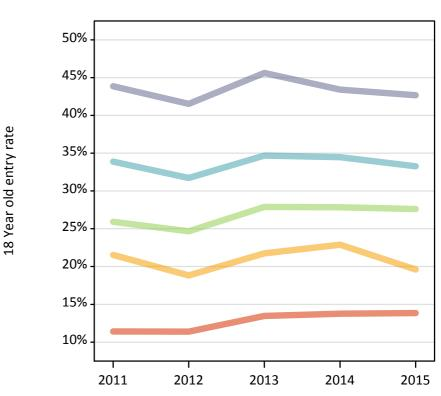
Applicant Status	POLAR3	2011	2012	2013	2014	2015
Placed	Quintile 1	380	380	440	450	460
	Quintile 2	720	630	710	750	660
	Quintile 3	1,100	1,060	1,170	1,160	1,180
	Quintile 4	2,350	2,210	2,350	2,310	2,280
	Quintile 5	3,130	2,980	3,190	3,000	3,000

## **P.9 Placed 18 year old applicants from Northern Ireland by POLAR3 quintile: 4 days after A level results day** Placed 18 year old applicants: change relative to 2014 cycle totals

Applicant Status	POLAR3	2011	2012	2013	2014	2015
Placed	Quintile 1	-14%	-15%	-2%	0%	3%
	Quintile 2	-4%	-16%	-5%	0%	-12%
	Quintile 3	-5%	-9%	1%	0%	2%
	Quintile 4	2%	-4%	2%	0%	-2%
	Quintile 5	5%	-0%	7%	0%	0%

## **P.10 Placed 18 year old applicants from Northern Ireland by POLAR3 quintile: 4 days after A level results day** Placed 18 year old applicants: entry rate





# **P.11 Placed 18 year old applicants from Northern Ireland by POLAR3 quintile: 4 days after A level results day** Placed 18 year old applicants: entry rate

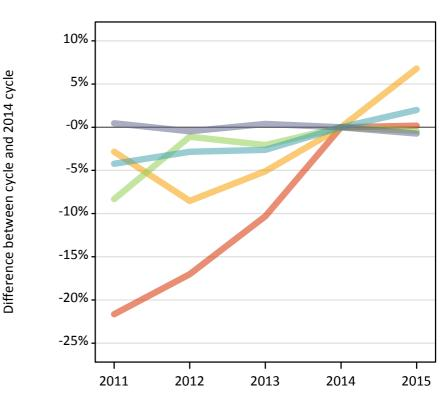
Applicant Status	POLAR3	2011	2012	2013	2014	2015
Placed	Quintile 1	11.4%	11.4%	13.5%	13.8%	13.9%
	Quintile 2	21.5%	18.8%	21.8%	22.9%	19.6%
	Quintile 3	25.9%	24.7%	27.9%	27.8%	27.6%
	Quintile 4	33.9%	31.7%	34.7%	34.5%	33.3%
	Quintile 5	43.8%	41.5%	45.6%	43.4%	42.7%

#### **P.12 Placed 18 year old applicants from Northern Ireland by POLAR3 quintile: 4 days after A level results day** Placed 18 year old applicants: entry rate (indexed to 100 = Quintile 1)

Applicant Status	POLAR3	2011	2012	2013	2014	2015
Placed	Quintile 1	100	100	100	100	100
	Quintile 2	189	165	161	166	142
	Quintile 3	227	217	207	202	199
	Quintile 4	297	279	257	250	240
	Quintile 5	384	365	339	315	308

## **P.13 Placed 18 year old applicants from Scotland by POLAR3 quintile: 4 days after A level results day** Placed 18 year old applicants: change relative to 2014 cycle totals





## P.14 Placed 18 year old applicants from Scotland by POLAR3 quintile: 4 days after A level results day

Applicant Status	POLAR3	2011	2012	2013	2014	2015
Placed	Quintile 1	460	480	520	580	580
	Quintile 2	1,330	1,250	1,300	1,370	1,460
	Quintile 3	1,990	2,150	2,130	2,170	2,160
	Quintile 4	3,210	3,250	3,260	3,350	3,420
	Quintile 5	6,730	6,670	6,720	6,700	6,650

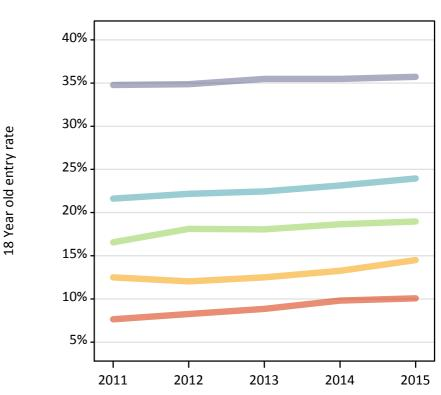
# P.15 Placed 18 year old applicants from Scotland by POLAR3 quintile: 4 days after A level results day

Placed 18 year old applicants: change relative to 2014 cycle totals

Applicant Status	POLAR3	2011	2012	2013	2014	2015
Placed	Quintile 1	-22%	-17%	-10%	0%	0%
	Quintile 2	-3%	-9%	-5%	0%	7%
	Quintile 3	-8%	-1%	-2%	0%	-0%
	Quintile 4	-4%	-3%	-3%	0%	2%
	Quintile 5	0%	-0%	0%	0%	-1%

# **P.16 Placed 18 year old applicants from Scotland by POLAR3 quintile: 4 days after A level results day** Placed 18 year old applicants: entry rate





# **P.17 Placed 18 year old applicants from Scotland by POLAR3 quintile: 4 days after A level results day** Placed 18 year old applicants: entry rate

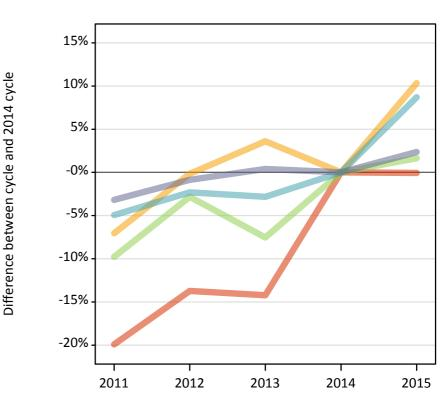
Applicant Status	POLAR3	2011	2012	2013	2014	2015
Placed	Quintile 1	7.6%	8.2%	8.8%	9.8%	10.1%
	Quintile 2	12.5%	12.0%	12.5%	13.3%	14.5%
	Quintile 3	16.6%	18.1%	18.1%	18.7%	19.0%
	Quintile 4	21.6%	22.2%	22.5%	23.1%	24.0%
	Quintile 5	34.8%	34.9%	35.5%	35.5%	35.7%

# P.18 Placed 18 year old applicants from Scotland by POLAR3 quintile: 4 days after A level results day

Applicant Status	POLAR3	2011	2012	2013	2014	2015
Placed	Quintile 1	100	100	100	100	100
	Quintile 2	164	146	141	135	144
	Quintile 3	217	220	204	190	188
	Quintile 4	283	269	254	236	238
	Quintile 5	455	423	401	362	355

## **P.19 Placed 18 year old applicants from Wales by POLAR3 quintile: 4 days after A level results day** Placed 18 year old applicants: change relative to 2014 cycle totals





## P.20 Placed 18 year old applicants from Wales by POLAR3 quintile: 4 days after A level results day

Applicant Status	POLAR3	2011	2012	2013	2014	2015
Placed	Quintile 1	1,130	1,210	1,210	1,410	1,410
	Quintile 2	1,730	1,860	1,930	1,860	2,050
	Quintile 3	1,500	1,610	1,530	1,660	1,690
	Quintile 4	2,020	2,080	2,070	2,130	2,310
	Quintile 5	2,470	2,530	2,560	2,550	2,610

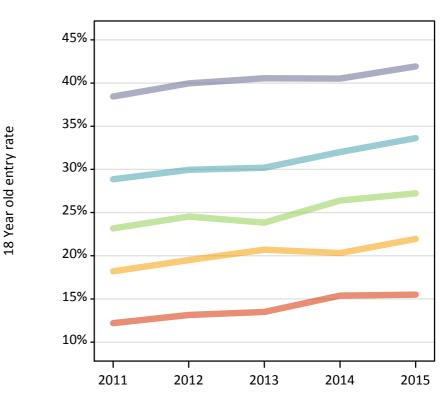
# P.21 Placed 18 year old applicants from Wales by POLAR3 quintile: 4 days after A level results day

Placed 18 year old applicants: change relative to 2014 cycle totals

Applicant Status	POLAR3	2011	2012	2013	2014	2015
Placed	Quintile 1	-20%	-14%	-14%	0%	-0%
	Quintile 2	-7%	-0%	4%	0%	10%
	Quintile 3	-10%	-3%	-8%	0%	2%
	Quintile 4	-5%	-2%	-3%	0%	9%
	Quintile 5	-3%	-1%	0%	0%	2%

# **P.22 Placed 18 year old applicants from Wales by POLAR3 quintile: 4 days after A level results day** Placed 18 year old applicants: entry rate





# **P.23 Placed 18 year old applicants from Wales by POLAR3 quintile: 4 days after A level results day** Placed 18 year old applicants: entry rate

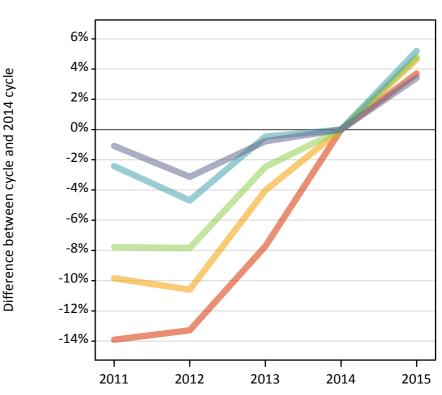
Applicant Status	POLAR3	2011	2012	2013	2014	2015
Placed	Quintile 1	12.2%	13.1%	13.5%	15.4%	15.5%
	Quintile 2	18.2%	19.5%	20.7%	20.3%	22.0%
	Quintile 3	23.2%	24.5%	23.8%	26.4%	27.2%
	Quintile 4	28.9%	29.9%	30.2%	32.0%	33.6%
	Quintile 5	38.4%	40.0%	40.6%	40.5%	41.9%

# P.24 Placed 18 year old applicants from Wales by POLAR3 quintile: 4 days after A level results day

Applicant Status	POLAR3	2011	2012	2013	2014	2015
Placed	Quintile 1	100	100	100	100	100
	Quintile 2	149	148	153	132	142
	Quintile 3	190	187	176	172	176
	Quintile 4	237	228	224	208	217
	Quintile 5	315	304	300	263	271

## **P.25 Placed 18 year old applicants from the UK by POLAR3 quintile: 4 days after A level results day** Placed 18 year old applicants: change relative to 2014 cycle totals





## P.26 Placed 18 year old applicants from the UK by POLAR3 quintile: 4 days after A level results day

Applicant Status	POLAR3	2011	2012	2013	2014	2015
Placed	Quintile 1	19,270	19,410	20,650	22,380	23,210
	Quintile 2	29,000	28,760	30,870	32,170	33,660
	Quintile 3	37,300	37,280	39,450	40,450	42,390
	Quintile 4	48,290	47,160	49,250	49,490	52,050
	Quintile 5	67,450	66,050	67,650	68,190	70,510

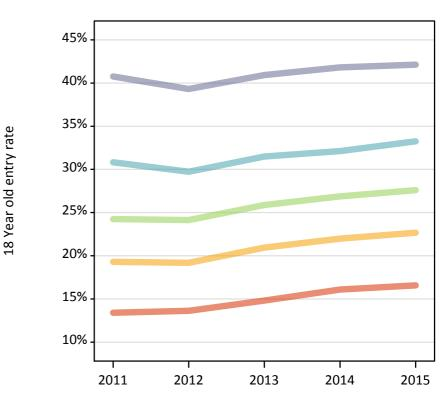
# P.27 Placed 18 year old applicants from the UK by POLAR3 quintile: 4 days after A level results day

Placed 18 year old applicants: change relative to 2014 cycle totals

Applicant Status	POLAR3	2011	2012	2013	2014	2015
Placed	Quintile 1	-14%	-13%	-8%	0%	4%
	Quintile 2	-10%	-11%	-4%	0%	5%
	Quintile 3	-8%	-8%	-2%	0%	5%
	Quintile 4	-2%	-5%	-0%	0%	5%
	Quintile 5	-1%	-3%	-1%	0%	3%

# **P.28 Placed 18 year old applicants from the UK by POLAR3 quintile: 4 days after A level results day** Placed 18 year old applicants: entry rate





# **P.29 Placed 18 year old applicants from the UK by POLAR3 quintile: 4 days after A level results day** Placed 18 year old applicants: entry rate

Applicant Status	POLAR3	2011	2012	2013	2014	2015
Placed	Quintile 1	13.4%	13.6%	14.8%	16.1%	16.6%
	Quintile 2	19.3%	19.2%	20.9%	22.0%	22.7%
	Quintile 3	24.2%	24.1%	25.9%	26.9%	27.6%
	Quintile 4	30.8%	29.7%	31.5%	32.1%	33.3%
	Quintile 5	40.7%	39.3%	40.9%	41.8%	42.1%

# P.30 Placed 18 year old applicants from the UK by POLAR3 quintile: 4 days after A level results day

Applicant Status	POLAR3	2011	2012	2013	2014	2015
Placed	Quintile 1	100	100	100	100	100
	Quintile 2	144	141	141	137	137
	Quintile 3	181	177	175	167	167
	Quintile 4	230	218	213	200	201
	Quintile 5	304	289	276	260	254