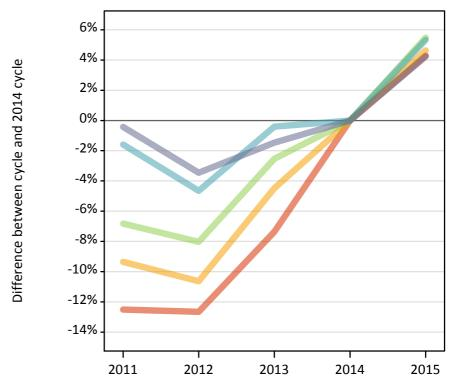


Daily Clearing Analysis: POLAR3

Analysis at 00:05 on Tuesday 18 August 2015 (5 days after A level results day - No Scot.X1)
PX.1 Placed 18 year old applicants from England by POLAR3 quintile: 5 days after A level results day

Placed 18 year old applicants: change relative to 2014 cycle totals





PX.2 Placed 18 year old applicants from England by POLAR3 quintile: 5 days after A level results day


Applicant Status	POLAR3	2011	2012	2013	2014	2015
Placed	Quintile 1	17,710	17,680	18,750	20,240	21,110
	Quintile 2	25,930	25,560	27,320	28,600	29,930
	Quintile 3	33,600	33,170	35,150	36,070	38,040
	Quintile 4	41,730	40,430	42,230	42,400	44,660
	Quintile 5	56,580	54,860	55,990	56,830	59,230

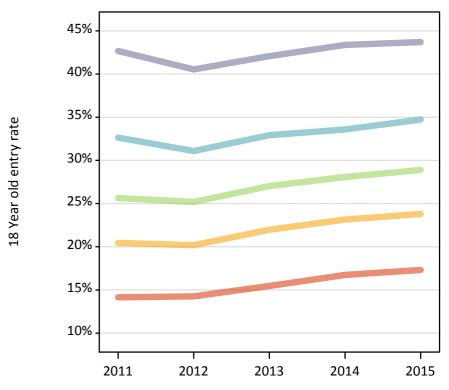
PX.3 Placed 18 year old applicants from England by POLAR3 quintile: 5 days after A level results day Placed 18 year old applicants: change relative to 2014 cycle totals

POLAR3 2012 2013 2014 **Applicant Status** 2011 2015 Placed Quintile 1 -13% -13% -7% 0% 4% Quintile 2 -9% -11% -4% 0% 5% Quintile 3 -7% -8% -3% 0% 5% Quintile 4 -2% -5% -0% 0% 5% Quintile 5 -0% -3% -1% 0% 4%

PX.4 Placed 18 year old applicants from England by POLAR3 quintile: 5 days after A level results day

Placed 18 year old applicants: entry rate





PX.5 Placed 18 year old applicants from England by POLAR3 quintile: 5 days after A level results day Placed 18 year old applicants: entry rate


Applicant Status	POLAR3	2011	2012	2013	2014	2015
Placed	Quintile 1	14.1%	14.3%	15.5%	16.7%	17.3%
	Quintile 2	20.4%	20.2%	22.0%	23.1%	23.8%
	Quintile 3	25.6%	25.2%	27.0%	28.1%	28.9%
	Quintile 4	32.6%	31.1%	32.9%	33.6%	34.7%
	Quintile 5	42.7%	40.5%	42.1%	43.4%	43.7%

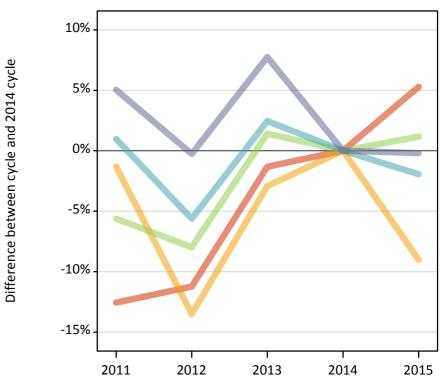
PX.6 Placed 18 year old applicants from England by POLAR3 quintile: 5 days after A level results day Placed 18 year old applicants: entry rate (indexed to 100 = Quintile 1)

Applicant Status	POLAR3	2011	2012	2013	2014	2015
Placed	Quintile 1	100	100	100	100	100
	Quintile 2	144	142	142	138	137
	Quintile 3	181	177	175	168	167
	Quintile 4	231	218	213	200	201
	Quintile 5	302	284	272	259	252

PX.7 Placed 18 year old applicants from Northern Ireland by POLAR3 quintile: 5 days after A level results day

Placed 18 year old applicants: change relative to 2014 cycle totals





PX.8 Placed 18 year old applicants from Northern Ireland by POLAR3 quintile: 5 days after A level results day

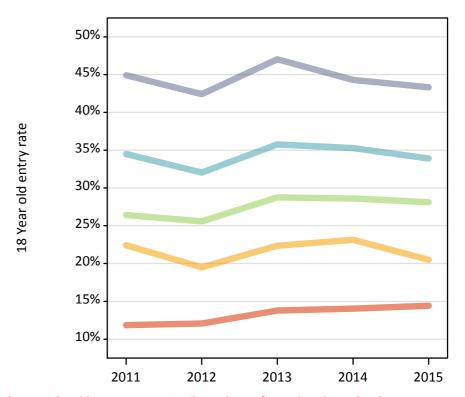
Applicant Status	POLAR3	2011	2012	2013	2014	2015
Placed	Quintile 1	400	400	450	450	480
	Quintile 2	750	650	730	760	690
	Quintile 3	1,130	1,100	1,210	1,190	1,210
	Quintile 4	2,390	2,230	2,430	2,370	2,320
	Quintile 5	3,210	3,050	3,290	3,060	3,050

PX.9 Placed 18 year old applicants from Northern Ireland by POLAR3 quintile: 5 days after A level results day Placed 18 year old applicants: change relative to 2014 cycle totals

Applicant Status	POLAR3	2011	2012	2013	2014	2015
Placed	Quintile 1	-13%	-11%	-1%	0%	5%
	Quintile 2	-1%	-14%	-3%	0%	-9%
	Quintile 3	-6%	-8%	1%	0%	1%
	Quintile 4	1%	-6%	2%	0%	-2%
	Quintile 5	5%	-0%	8%	0%	-0%

PX.10 Placed 18 year old applicants from Northern Ireland by POLAR3 quintile: 5 days after A level results day Placed 18 year old applicants: entry rate





PX.11 Placed 18 year old applicants from Northern Ireland by POLAR3 quintile: 5 days after A level results day Placed 18 year old applicants: entry rate


Applicant Status	POLAR3	2011	2012	2013	2014	2015
Placed	Quintile 1	11.9%	12.1%	13.8%	14.0%	14.4%
	Quintile 2	22.4%	19.5%	22.4%	23.1%	20.5%
	Quintile 3	26.4%	25.6%	28.8%	28.6%	28.1%
	Quintile 4	34.5%	32.0%	35.8%	35.3%	33.9%
	Quintile 5	44.9%	42.4%	47.0%	44.3%	43.3%

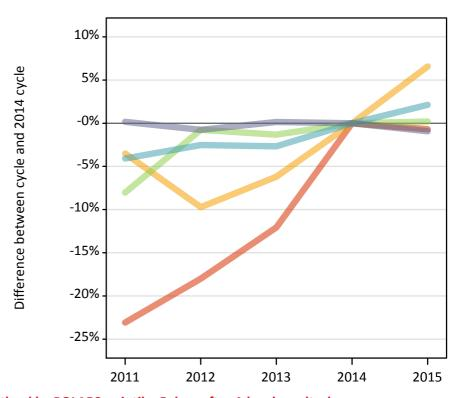
PX.12 Placed 18 year old applicants from Northern Ireland by POLAR3 quintile: 5 days after A level results day Placed 18 year old applicants: entry rate (indexed to 100 = Quintile 1)

Applicant Status	POLAR3	2011	2012	2013	2014	2015
Placed	Quintile 1	100	100	100	100	100
	Quintile 2	189	162	162	165	142
	Quintile 3	223	212	209	204	195
	Quintile 4	291	265	260	251	235
	Quintile 5	379	351	341	315	300

PX.13 Placed 18 year old applicants from Scotland by POLAR3 quintile: 5 days after A level results day

Placed 18 year old applicants: change relative to 2014 cycle totals





PX.14 Placed 18 year old applicants from Scotland by POLAR3 quintile: 5 days after A level results day


Applicant Status	POLAR3	2011	2012	2013	2014	2015
Placed	Quintile 1	440	470	500	570	570
	Quintile 2	1,290	1,210	1,260	1,340	1,430
	Quintile 3	1,940	2,090	2,080	2,110	2,110
	Quintile 4	3,120	3,170	3,170	3,250	3,320
	Quintile 5	6,570	6,510	6,570	6,560	6,500

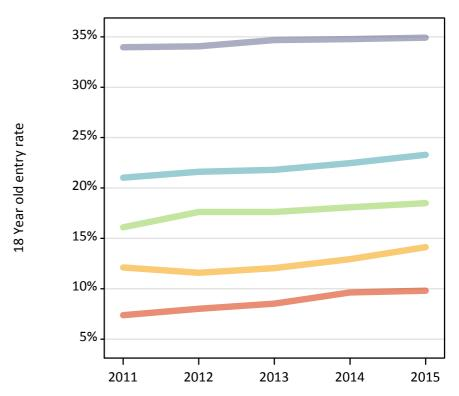
PX.15 Placed 18 year old applicants from Scotland by POLAR3 quintile: 5 days after A level results day Placed 18 year old applicants: change relative to 2014 cycle totals

Applicant Status	POLAR3	2011	2012	2013	2014	2015
Placed	Quintile 1	-23%	-18%	-12%	0%	-1%
	Quintile 2	-4%	-10%	-6%	0%	7%
	Quintile 3	-8%	-1%	-1%	0%	0%
	Quintile 4	-4%	-3%	-3%	0%	2%
	Quintile 5	0%	-1%	0%	0%	-1%

PX.16 Placed 18 year old applicants from Scotland by POLAR3 quintile: 5 days after A level results day

Placed 18 year old applicants: entry rate





PX.17 Placed 18 year old applicants from Scotland by POLAR3 quintile: 5 days after A level results day Placed 18 year old applicants: entry rate


Applicant Status	POLAR3	2011	2012	2013	2014	2015
Placed	Quintile 1	7.4%	8.0%	8.5%	9.6%	9.8%
	Quintile 2	12.1%	11.6%	12.0%	12.9%	14.1%
	Quintile 3	16.1%	17.6%	17.6%	18.1%	18.5%
	Quintile 4	21.0%	21.6%	21.8%	22.5%	23.3%
	Quintile 5	34.0%	34.1%	34.7%	34.8%	34.9%

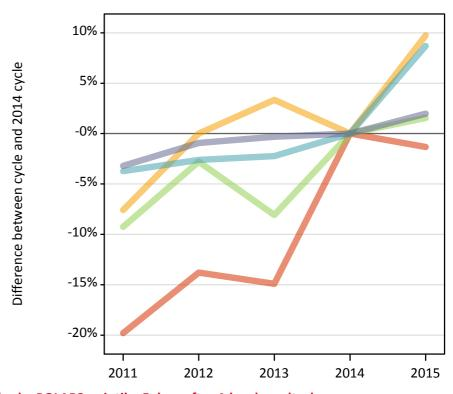
PX.18 Placed 18 year old applicants from Scotland by POLAR3 quintile: 5 days after A level results day Placed 18 year old applicants: entry rate (indexed to 100 = Quintile 1)

Applicant Status	POLAR3	2011	2012	2013	2014	2015
Placed	Quintile 1	100	100	100	100	100
	Quintile 2	164	145	141	134	144
	Quintile 3	218	220	207	188	188
	Quintile 4	285	270	256	233	237
	Quintile 5	461	425	407	361	356

PX.19 Placed 18 year old applicants from Wales by POLAR3 quintile: 5 days after A level results day

Placed 18 year old applicants: change relative to 2014 cycle totals





PX.20 Placed 18 year old applicants from Wales by POLAR3 quintile: 5 days after A level results day


Applicant Status	POLAR3	2011	2012	2013	2014	2015
Placed	Quintile 1	1,150	1,240	1,220	1,440	1,420
	Quintile 2	1,740	1,890	1,950	1,890	2,070
	Quintile 3	1,530	1,640	1,550	1,690	1,710
	Quintile 4	2,070	2,090	2,100	2,150	2,340
	Quintile 5	2,510	2,560	2,580	2,590	2,640

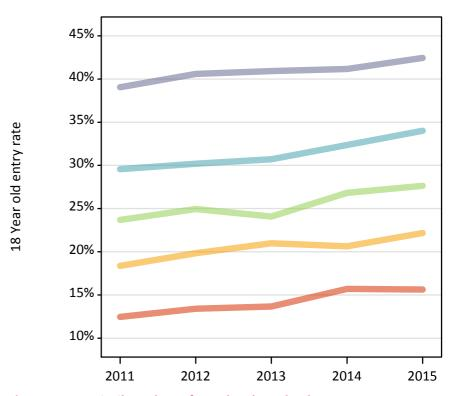
PX.21 Placed 18 year old applicants from Wales by POLAR3 quintile: 5 days after A level results day Placed 18 year old applicants: change relative to 2014 cycle totals

Applicant Status	POLAR3	2011	2012	2013	2014	2015
Placed	Quintile 1	-20%	-14%	-15%	0%	-1%
	Quintile 2	-8%	0%	3%	0%	10%
	Quintile 3	-9%	-3%	-8%	0%	2%
	Quintile 4	-4%	-3%	-2%	0%	9%
	Quintile 5	-3%	-1%	-0%	0%	2%

PX.22 Placed 18 year old applicants from Wales by POLAR3 quintile: 5 days after A level results day

Placed 18 year old applicants: entry rate





PX.23 Placed 18 year old applicants from Wales by POLAR3 quintile: 5 days after A level results day Placed 18 year old applicants: entry rate

Applicant Status	POLAR3	2011	2012	2013	2014	2015
Placed	Quintile 1	12.5%	13.4%	13.7%	15.7%	15.6%
	Quintile 2	18.4%	19.8%	21.0%	20.6%	22.2%
	Quintile 3	23.7%	25.0%	24.1%	26.8%	27.6%
	Quintile 4	29.6%	30.2%	30.7%	32.4%	34.0%
	Quintile 5	39.1%	40.6%	40.9%	41.2%	42.4%

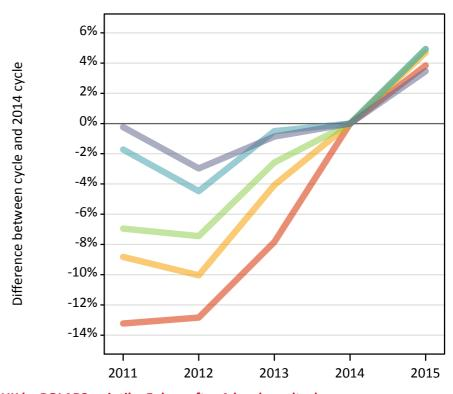
PX.24 Placed 18 year old applicants from Wales by POLAR3 quintile: 5 days after A level results day Placed 18 year old applicants: entry rate (indexed to 100 = Quintile 1)

Applicant Status	POLAR3	2011	2012	2013	2014	2015
Placed	Quintile 1	100	100	100	100	100
	Quintile 2	147	148	153	131	142
	Quintile 3	190	186	176	171	177
	Quintile 4	237	225	225	206	218
	Quintile 5	313	303	299	262	272

PX.25 Placed 18 year old applicants from the UK by POLAR3 quintile: 5 days after A level results day

Placed 18 year old applicants: change relative to 2014 cycle totals





PX.26 Placed 18 year old applicants from the UK by POLAR3 quintile: 5 days after A level results day


Applicant Status	POLAR3	2011	2012	2013	2014	2015
Placed	Quintile 1	19,700	19,790	20,920	22,700	23,570
	Quintile 2	29,710	29,310	31,260	32,580	34,110
	Quintile 3	38,200	37,990	39,990	41,050	43,070
	Quintile 4	49,310	47,930	49,920	50,170	52,640
	Quintile 5	68,870	66,990	68,440	69,030	71,420

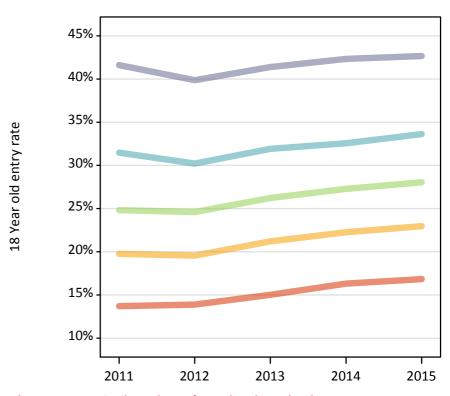
PX.27 Placed 18 year old applicants from the UK by POLAR3 quintile: 5 days after A level results day Placed 18 year old applicants: change relative to 2014 cycle totals

Applicant Status	POLAR3	2011	2012	2013	2014	2015
Placed	Quintile 1	-13%	-13%	-8%	0%	4%
	Quintile 2	-9%	-10%	-4%	0%	5%
	Quintile 3	-7%	-7%	-3%	0%	5%
	Quintile 4	-2%	-4%	-1%	0%	5%
	Quintile 5	-0%	-3%	-1%	0%	3%

PX.28 Placed 18 year old applicants from the UK by POLAR3 quintile: 5 days after A level results day

Placed 18 year old applicants: entry rate





PX.29 Placed 18 year old applicants from the UK by POLAR3 quintile: 5 days after A level results day Placed 18 year old applicants: entry rate

Applicant Status	POLAR3	2011	2012	2013	2014	2015
Placed	Quintile 1	13.7%	13.9%	15.0%	16.3%	16.8%
	Quintile 2	19.8%	19.5%	21.2%	22.3%	23.0%
	Quintile 3	24.8%	24.6%	26.2%	27.3%	28.0%
	Quintile 4	31.5%	30.2%	31.9%	32.6%	33.6%
	Quintile 5	41.6%	39.9%	41.4%	42.3%	42.7%

PX.30 Placed 18 year old applicants from the UK by POLAR3 quintile: 5 days after A level results day Placed 18 year old applicants: entry rate (indexed to 100 = Quintile 1)

Applicant Status	POLAR3	2011	2012	2013	2014	2015
Placed	Quintile 1	100	100	100	100	100
	Quintile 2	144	141	141	137	137
	Quintile 3	181	177	175	167	167
	Quintile 4	230	217	213	200	200
	Quintile 5	304	287	276	259	254