UCAS

AX.1 Applicants by type and status from Wales, 2015 cycle

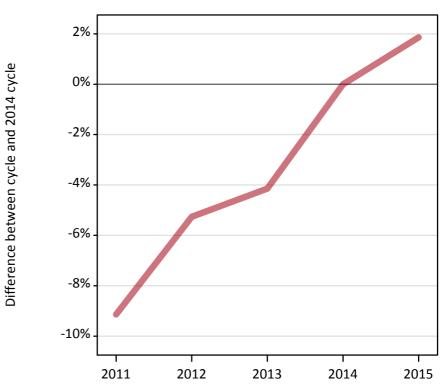
Applicant type	Status	2015
Main scheme	Placed (Clearing)	1,050
	Placed (Adjustment)	30
	Placed (Firm)	15,590
	Placed (Insurance)	1,120
	Placed (Other)	470
	Holding offer	1,230
	Free to be placed in Clearing	3,810
Direct to Clearing	Placed (Direct to Clearing)	230
	Other (Direct to Clearing)	300
All applicants	Placed	18,490

AX.2 Summary of applicants who are placed, holding offers or free to be placed in Clearing (Wales)



AX.3 All placed applicants from Wales: 6 days after A level results day All placed applicants: difference between cycle and 2014 cycle

Placed



AX.4 All placed applicants from Wales: 6 days after A level results day All placed applicants: applicants at 6 days after A level results day

Applicant type	Status	2011	2012	2013	2014	2015
All applicants	Placed	16,490	17,190	17,400	18,150	18,490

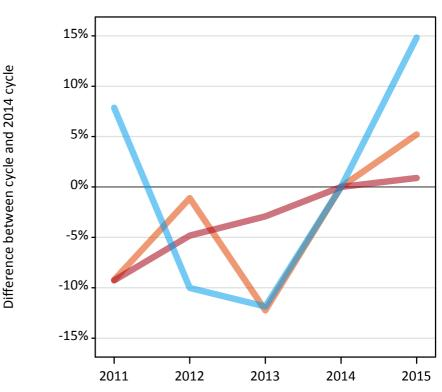
AX.5 All placed applicants from Wales: 6 days after A level results day

All placed applicants: difference between cycle and 2014 cycle

Applicant type	Status	2011	2012	2013	2014	2015
All applicants	Placed	-9%	-5%	-4%	0%	2%

AX.6 Placed main scheme applicants from Wales: 6 days after A level results day Selected placed routes: difference between cycle and 2014 cycle





AX.7 Placed main scheme applicants from Wales: 6 days after A level results day All Main scheme placed routes (excluding Adjustment): applicants at 6 days after A level results day

Applicant type	Status	2011	2012	2013	2014	2015
Main scheme	Placed (Clearing)	910	990	880	1,000	1,050
	Placed (Firm)	14,020	14,710	15,000	15,450	15,590
	Placed (Insurance)	1,060	880	860	980	1,120
	Placed (Other)	370	360	400	470	470

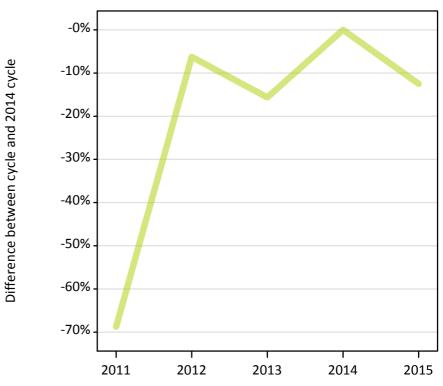
AX.8 Placed main scheme applicants from Wales: 6 days after A level results day

Selected placed routes: difference between cycle and 2014 cycle

Applicant type	Status	2011	2012	2013	2014	2015
Main scheme	Placed (Clearing)	-9%	-1%	-12%	0%	5%
	Placed (Firm)	-9%	-5%	-3%	0%	1%
	Placed (Insurance)	8%	-10%	-12%	0%	15%

AX.9 Main scheme applicants placed through adjustment: 6 days after A level results day Placed through adjustment: difference between cycle and 2014 cycle

Placed (Adjustment)



AX.10 Main scheme applicants placed through adjustment: 6 days after A level results day Placed through adjustment: applicants at 6 days after A level results day

Applicant type	Status	2011	2012	2013	2014	2015
Main scheme	Placed (Adjustment)	10	30	30	30	30

AX.11 Main scheme applicants placed through adjustment: 6 days after A level results day

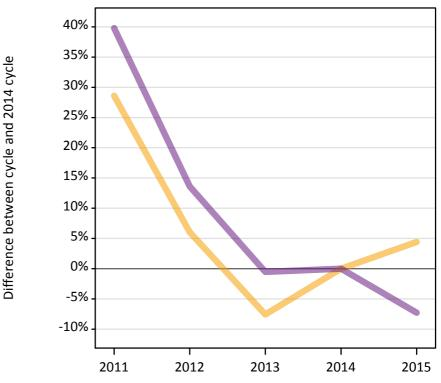
Placed through adjustment: difference between cycle and 2014 cycle

Applicant type	Status	2011	2012	2013	2014	2015
Main scheme	Placed (Adjustment)	-69%	-6%	-16%	0%	-13%

AX.12 Main scheme applicants not currently placed from Wales: 6 days after A level results day Applicants in unplaced states: difference between cycle and 2014 cycle

Holding offer

Free to be placed in Clearing



AX.13 Main scheme applicants not currently placed from Wales: 6 days after A level results day Applicants in unplaced states: applicants at 6 days after A level results day

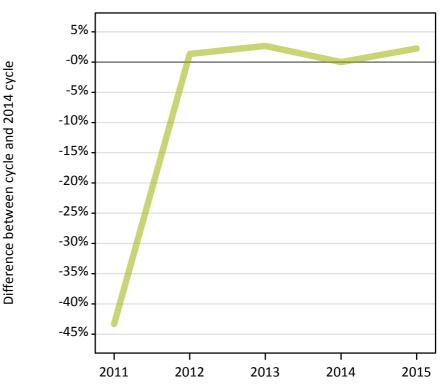
Applicant type	Status	2011	2012	2013	2014	2015
Main scheme	Holding offer	1,510	1,250	1,090	1,180	1,230
	Free to be placed in Clearing	5,750	4,670	4,090	4,110	3,810

AX.14 Main scheme applicants not currently placed from Wales: 6 days after A level results day Applicants in unplaced states: difference between cycle and 2014 cycle

Applicant type	Status	2011	2012	2013	2014	2015
Main scheme	Holding offer	29%	6%	-8%	0%	4%
	Free to be placed in Clearing	40%	14%	-1%	0%	-7%

AX.15 Direct to Clearing applicants from Wales: 6 days after A level results day Placed (Direct to Clearing): difference between cycle and 2014 cycle

Placed (Direct to Clearing)



AX.16 Direct to Clearing applicants from Wales: 6 days after A level results day Direct to Clearing 6 days after A level results day

Applicant type	Status	2011	2012	2013	2014	2015
Direct to Clearing	Placed (Direct to Clearing)	130	230	230	220	230
	Other (Direct to Clearing)	240	250	250	280	300

AX.17 Direct to Clearing applicants from Wales: 6 days after A level results day

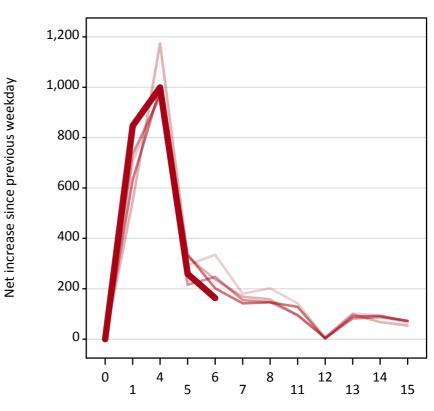
Placed (Direct to Clearing): difference between cycle and 2014 cycle

Applicant type	Status	2011	2012	2013	2014	2015
Direct to Clearing	Placed (Direct to Clearing)	-43%	1%	3%	0%	2%

AX.18 All Placed: Daily net change (from Wales)

Net increase since previous weekday (2015 cycle up to 6 days after A level results day)

 2011
2011
 2012
2013
2014
2015

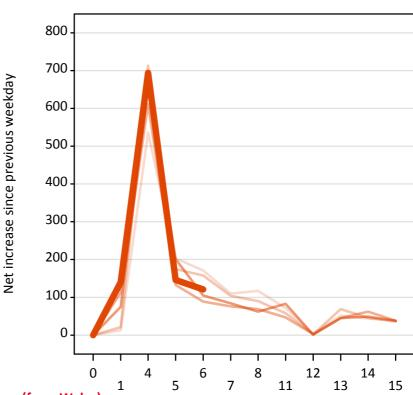


AX.19 All Placed: Daily net change (from Wales)

Applicant status, days since A level results day		2011	2012	2013	2014	2015
All Placed	0	0	0	0	0	0
	1	700	550	730	630	850
	4	980	1,170	970	1,000	1,000
	5	290	330	220	340	260
	6	340	240	250	200	160
	7	180	170	160	140	
	8	200	160	150	150	
	11	140	90	100	130	
	12	10	10	0	0	
	13	100	100	80	90	
	14	90	70	90	90	
	15	70	50	70	70	

AX.20 Placed through Clearing only: Daily net change (from Wales) Net increase since previous weekday (2015 cycle up to 6 days after A level results day)

 2011
2012
2013
 2014
2015

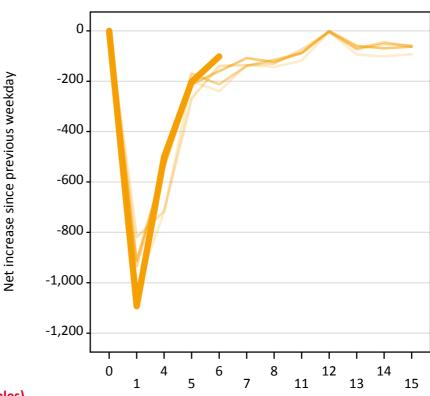


AX.21 Placed through Clearing only: Daily net change (from Wales)

Applicant status, days since A level results day		2011	2012	2013	2014	2015
Placed through Clearing only	0	0	0	0	0	0
	1	10	20	110	80	140
	4	540	710	610	660	690
	5	200	180	130	200	150
	6	170	160	90	110	120
	7	110	100	80	80	
	8	120	90	70	60	
	11	70	60	50	80	
	12	0	0	0	0	
	13	50	70	50	50	
	14	40	50	60	50	
	15	40	40	40	40	

AX.22 Holding Offer: Daily net change (from Wales) Net increase since previous weekday (2015 cycle up to 6 days after A level results day)

2011
 2012
 2013
 2014
2015

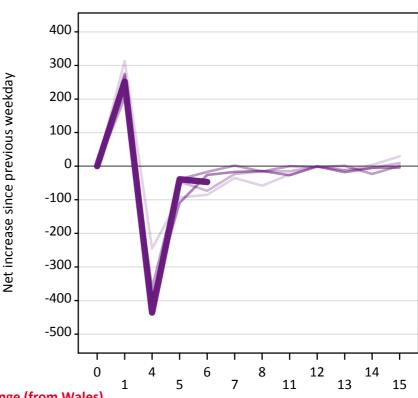


AX.23 Holding Offer: Daily net change (from Wales)

Applicant status, days since A level results day		2011	2012	2013	2014	2015
Holding Offer	0	0	0	0	0	0
	1	-1,020	-820	-930	-910	-1,090
	4	-720	-720	-540	-540	-500
	5	-200	-270	-170	-210	-200
	6	-240	-140	-210	-160	-100
	7	-140	-140	-140	-110	
	8	-140	-130	-120	-120	
	11	-120	-70	-90	-90	
	12	0	0	0	0	
	13	-90	-70	-70	-60	
	14	-100	-50	-50	-70	
	15	-90	-60	-60	-60	

AX.24 Free to be placed in Clearing: Daily net change (from Wales) Net increase since previous weekday (2015 cycle up to 6 days after A level results day)

 2011
2012
 2013
 2014
2015



AX.25 Free to be placed in Clearing: Daily net change (from Wales)

Applicant status, days since A level results day		2011	2012	2013	2014	2015
Free to be placed in Clearing	0	0	0	0	0	0
	1	310	270	200	280	250
	4	-250	-400	-360	-390	-440
	5	-90	-50	-40	-110	-40
	6	-90	-70	-20	-30	-50
	7	-40	-20	0	-20	
	8	-60	-20	-20	-10	
	11	-30	-20	0	-30	
	12	0	0	0	0	
	13	-10	-10	0	-20	
	14	0	-10	-20	-10	
	15	30	10	0	0	