

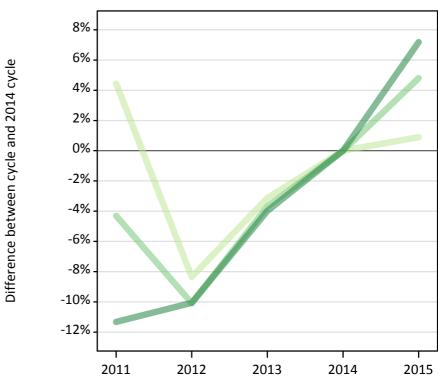
Daily Clearing Analysis: Tariff

Analysis at 00:05 on Tuesday 25 August 2015 (12 days after A level results day)

T.1 Placed applicants from all domiciles by tariff group: 12 days after A level results day

Placed applicants: change relative to 2014 cycle totals

Lower tariff
Medium tariff
Higher tariff



T.2 Placed applicants from all domiciles by tariff group: 12 days after A level results day

Applicant Status	Tariff group	2011	2012	2013	2014	2015
Placed	Lower tariff	194,620	170,780	180,510	186,340	188,000
	Medium tariff	142,190	133,590	143,100	148,580	155,710
	Higher tariff	118,830	120,510	128,650	134,000	143,620

T.3 Placed applicants from all domiciles by tariff group: 12 days after A level results day

Placed applicants: change relative to 2014 cycle totals

Applicant Status	Tariff group	2011	2012	2013	2014	2015
Placed	Lower tariff	4%	-8%	-3%	0%	1%
	Medium tariff	-4%	-10%	-4%	0%	5%
	Higher tariff	-11%	-10%	-4%	0%	7%

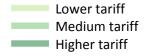
T.4 Placed applicants from all domiciles by tariff group: 12 days after A level results day

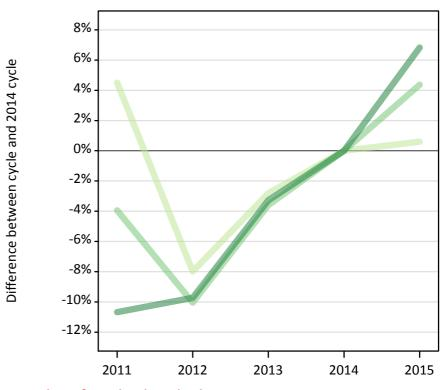
Placed applicants: absolute change relative to 2014 cycle totals

Applicant Status	Tariff group	2011	2012	2013	2014	2015
Placed	Lower tariff	8,280	-15,560	-5,830	0	1,660
	Medium tariff	-6,390	-14,990	-5,480	0	7,130
	Higher tariff	-15,170	-13,480	-5,350	0	9,630

T.5 Placed applicants from the UK by tariff group: 12 days after A level results day

Placed applicants: change relative to 2014 cycle totals





T.6 Placed applicants from the UK by tariff group: 12 days after A level results day

Applicant Status	Tariff group	2011	2012	2013	2014	2015
Placed	Lower tariff	182,660	160,840	169,870	174,790	175,840
	Medium tariff	126,530	118,490	126,990	131,720	137,470
	Higher tariff	94,100	95,100	101,900	105,350	112,540

T.7 Placed applicants from the UK by tariff group: 12 days after A level results day

Placed applicants: change relative to 2014 cycle totals

Applicant Status	Tariff group	2011	2012	2013	2014	2015
Placed	Lower tariff	5%	-8%	-3%	0%	1%
	Medium tariff	-4%	-10%	-4%	0%	4%
	Higher tariff	-11%	-10%	-3%	0%	7%

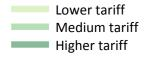
T.8 Placed applicants from the UK by tariff group: 12 days after A level results day

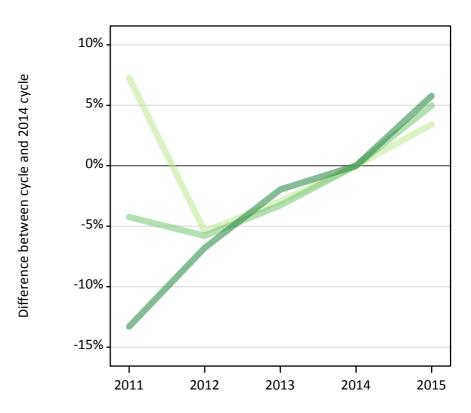
Placed applicants: absolute change relative to 2014 cycle totals

Applicant Status	Tariff group	2011	2012	2013	2014	2015
Placed	Lower tariff	7,870	-13,950	-4,920	0	1,050
	Medium tariff	-5,200	-13,230	-4,740	0	5,750
	Higher tariff	-11,260	-10,250	-3,450	0	7,190

T.9 Placed 18 year old applicants from the UK by tariff group: 12 days after A level results day

Placed 18 year old applicants: change relative to 2014 cycle totals





T.10 Placed 18 year old applicants from the UK by tariff group: 12 days after A level results day

Applicant Status	Tariff group	2011	2012	2013	2014	2015
Placed	Lower tariff	82,380	72,640	74,560	76,810	79,440
	Medium tariff	68,130	67,030	68,820	71,150	74,690
	Higher tariff	64,550	69,400	72,980	74,450	78,740

T.11 Placed 18 year old applicants from the UK by tariff group: 12 days after A level results day Placed 18 year old applicants: change relative to 2014 cycle totals

Applicant Status	Tariff group	2011	2012	2013	2014	2015
Placed	Lower tariff	7%	-5%	-3%	0%	3%
	Medium tariff	-4%	-6%	-3%	0%	5%
	Higher tariff	-13%	-7%	-2%	0%	6%

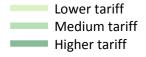
T.12 Placed 18 year old applicants from the UK by tariff group: 12 days after A level results day

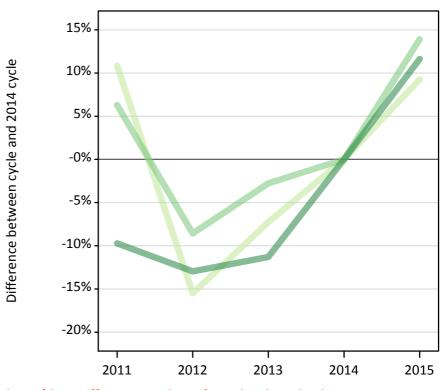
Placed 18 year old applicants: absolute change relative to 2014 cycle totals

Applicant Status	Tariff group	2011	2012	2013	2014	2015
Placed	Lower tariff	5,570	-4,170	-2,250	0	2,620
	Medium tariff	-3,020	-4,120	-2,330	0	3,540
	Higher tariff	-9,900	-5,050	-1,460	0	4,300

T.13 Placed applicants from the EU (excluding the UK) by tariff group: 12 days after A level results day

Placed applicants: change relative to 2014 cycle totals





T.14 Placed applicants from the EU (excluding the UK) by tariff group: 12 days after A level results day

Applicant Status	Tariff group	2011	2012	2013	2014	2015
Placed	Lower tariff	7,960	6,070	6,660	7,190	7,850
	Medium tariff	7,900	6,800	7,230	7,430	8,470
	Higher tariff	8,890	8,570	8,730	9,840	10,990

T.15 Placed applicants from the EU (excluding the UK) by tariff group: 12 days after A level results day Placed applicants: change relative to 2014 cycle totals

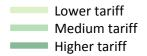
Applicant Status	Tariff group	2011	2012	2013	2014	2015
Placed	Lower tariff	11%	-16%	-7%	0%	9%
	Medium tariff	6%	-9%	-3%	0%	14%
	Higher tariff	-10%	-13%	-11%	0%	12%

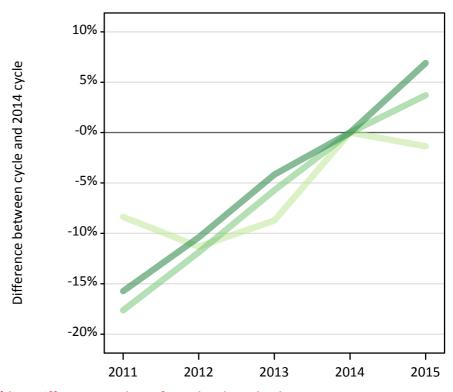
T.16 Placed applicants from the EU (excluding the UK) by tariff group: 12 days after A level results day Placed applicants: absolute change relative to 2014 cycle totals

Applicant Status	Tariff group	2011	2012	2013	2014	2015
Placed	Lower tariff	780	-1,110	-520	0	670
	Medium tariff	470	-640	-210	0	1,030
	Higher tariff	-960	-1,280	-1,110	0	1,140

T.17 Placed applicants from overseas (not EU) by tariff group: 12 days after A level results day

Placed applicants: change relative to 2014 cycle totals





T.18 Placed applicants from overseas (not EU) by tariff group: 12 days after A level results day

Applicant Status	Tariff group	2011	2012	2013	2014	2015
Placed	Lower tariff	4,000	3,870	3,980	4,360	4,310
	Medium tariff	7,760	8,300	8,880	9,420	9,770
	Higher tariff	15,850	16,850	18,020	18,800	20,100

T.19 Placed applicants from overseas (not EU) by tariff group: 12 days after A level results day Placed applicants: change relative to 2014 cycle totals

Applicant Status	Tariff group	2011	2012	2013	2014	2015
Placed	Lower tariff	-8%	-11%	-9%	0%	-1%
	Medium tariff	-18%	-12%	-6%	0%	4%
	Higher tariff	-16%	-10%	-4%	0%	7%

T.20 Placed applicants from overseas (not EU) by tariff group: 12 days after A level results day

Placed applicants: absolute change relative to 2014 cycle totals

Applicant Status	Tariff group	2011	2012	2013	2014	2015
Placed	Lower tariff	-370	-490	-380	0	-60
	Medium tariff	-1,660	-1,120	-540	0	350
	Higher tariff	-2,960	-1,960	-790	0	1,300