

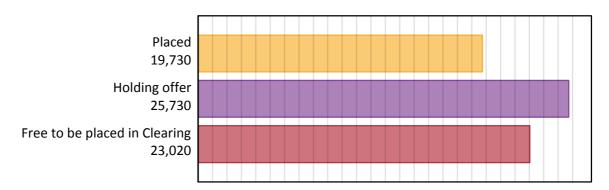
Daily Clearing Analysis: Overview

Analysis at 00:05 on Tuesday 9 August 2016 (SQA results day)

A.1 Applicants by type and status from outside the EU, 2016 cycle Applicants at SQA results day

Applicant type	Status	2016
Main scheme	Placed (Clearing)	450
	Placed (Adjustment)	0
	Placed (Firm)	16,870
	Placed (Insurance)	830
	Placed (Other)	1,430
	Holding offer	25,730
	Free to be placed in Clearing	23,020
Direct to Clearing	Placed (Direct to Clearing)	160
	Other (Direct to Clearing)	550
All applicants	Placed	19,730

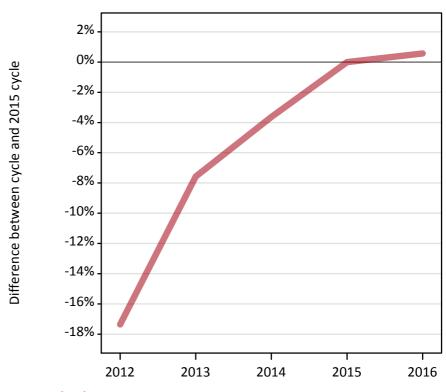
A.2 Summary of applicants who are placed, holding offers or free to be placed in Clearing, from outside the EU



A.3 All placed applicants from outside the EU: SQA results day

All placed applicants: change relative to 2015 cycle totals

Placed



A.4 All placed applicants from outside the EU: SQA results day

All placed applicants: applicants at SQA results day

Applicant type	Status	2012	2013	2014	2015	2016
All applicants	Placed	16,220	18,140	18,910	19,620	19,730

A.5 All placed applicants from outside the EU: SQA results day

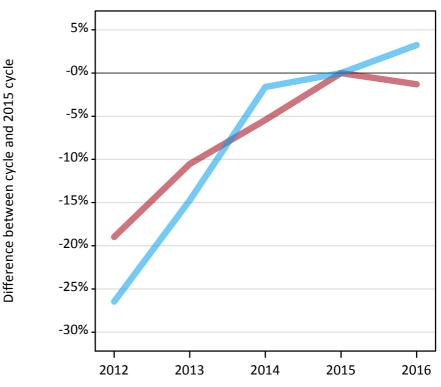
All placed applicants: change relative to 2015 cycle totals

Applicant type	Status	2012	2013	2014	2015	2016
All applicants	Placed	-17%	-8%	-4%	0%	1%

A.6 Placed main scheme applicants from outside the EU: SQA results day

Selected placed routes: change relative to 2015 cycle totals

Placed (Firm)
Placed (Insurance)



A.7 Placed main scheme applicants from outside the EU: SQA results day

All Main scheme placed routes (excluding Adjustment): applicants at SQA results day

Applicant type	Status	2012	2013	2014	2015	2016
Main scheme	Placed (Clearing)	200	280	310	340	450
	Placed (Firm)	13,850	15,300	16,170	17,100	16,870
	Placed (Insurance)	590	680	790	800	830
	Placed (Other)	1,510	1,770	1,560	1,300	1,430

A.8 Placed main scheme applicants from outside the EU: SQA results day

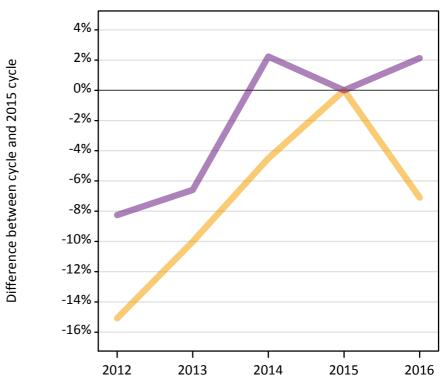
Selected placed routes: change relative to 2015 cycle totals

Applicant type	Status	2012	2013	2014	2015	2016
Main scheme	Placed (Firm)	-19%	-11%	-5%	0%	-1%
	Placed (Insurance)	-26%	-15%	-2%	0%	3%

A.9 Main scheme applicants not currently placed from outside the EU: SQA results day

Applicants in unplaced states: change relative to 2015 cycle totals

Holding offer
Free to be placed in Clearing



A.10 Main scheme applicants not currently placed from outside the EU: SQA results day

Applicants in unplaced states: applicants at SQA results day

Applicant type	Status	2012	2013	2014	2015	2016
Main scheme	Holding offer	23,520	24,930	26,450	27,700	25,730
	Free to be placed in Clearing	20,680	21,060	23,050	22,540	23,020

A.11 Main scheme applicants not currently placed from outside the EU: SQA results day

Applicants in unplaced states: change relative to 2015 cycle totals

Applicant type	Status	2012	2013	2014	2015	2016
Main scheme	Holding offer	-15%	-10%	-5%	0%	-7%
	Free to be placed in Clearing	-8%	-7%	2%	0%	2%