

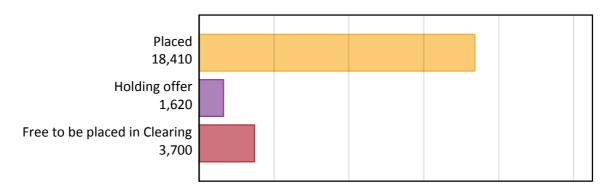
# **Daily Clearing Analysis: Overview**

# Analysis at 00:05 on Monday 22 August 2016 (4 days after A level results day)

#### A.1 Applicants by type and status from Wales, 2016 cycle

| Applicant type     | Status                        | 2016   |
|--------------------|-------------------------------|--------|
| Main scheme        | Placed (Clearing)             | 910    |
|                    | Placed (Adjustment)           | 20     |
|                    | Placed (Firm)                 | 15,670 |
|                    | Placed (Insurance)            | 1,070  |
|                    | Placed (Other)                | 520    |
|                    | Holding offer                 | 1,620  |
|                    | Free to be placed in Clearing | 3,700  |
| Direct to Clearing | Placed (Direct to Clearing)   | 220    |
|                    | Other (Direct to Clearing)    | 260    |
| All applicants     | Placed                        | 18,410 |

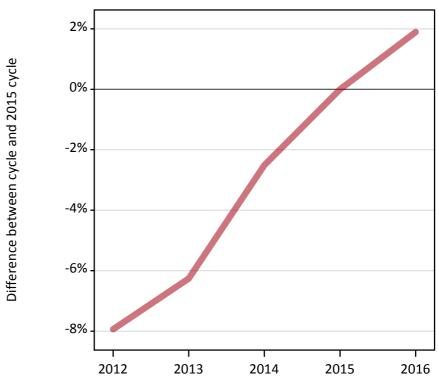
### A.2 Summary of applicants who are placed, holding offers or free to be placed in Clearing (Wales)



### A.3 All placed applicants from Wales: 4 days after A level results day

All placed applicants: difference between cycle and 2015 cycle

Placed



**A.4 All placed applicants from Wales: 4 days after A level results day** All placed applicants: applicants at 4 days after A level results day

| Applicant type Status | 2012   | 2013   | 2014   | 2015   | 2016   |
|-----------------------|--------|--------|--------|--------|--------|
| All applicants Placed | 16,630 | 16,930 | 17,610 | 18,070 | 18,410 |

## A.5 All placed applicants from Wales: 4 days after A level results day

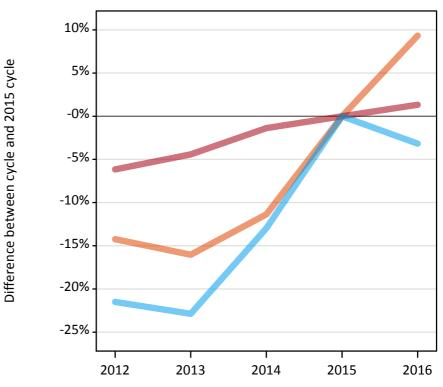
All placed applicants: difference between cycle and 2015 cycle

| Applicant type | Status | 2012 | 2013 | 2014 | 2015 | 2016 |
|----------------|--------|------|------|------|------|------|
| All applicants | Placed | -8%  | -6%  | -3%  | 0%   | 2%   |

#### A.6 Placed main scheme applicants from Wales: 4 days after A level results day

Selected placed routes: difference between cycle and 2015 cycle

Placed (Clearing)
Placed (Firm)
Placed (Insurance)



# A.7 Placed main scheme applicants from Wales: 4 days after A level results day

All Main scheme placed routes (excluding Adjustment): applicants at 4 days after A level results day

| Applicant type | oe Status           | 2012   | 2013   | 2014   | 2015   | 2016   |
|----------------|---------------------|--------|--------|--------|--------|--------|
| Main schem     | e Placed (Clearing) | 720    | 700    | 740    | 840    | 910    |
|                | Placed (Firm)       | 14,520 | 14,790 | 15,260 | 15,470 | 15,670 |
|                | Placed (Insurance)  | 870    | 850    | 960    | 1,100  | 1,070  |
|                | Placed (Other)      | 360    | 390    | 460    | 460    | 520    |

## A.8 Placed main scheme applicants from Wales: 4 days after A level results day

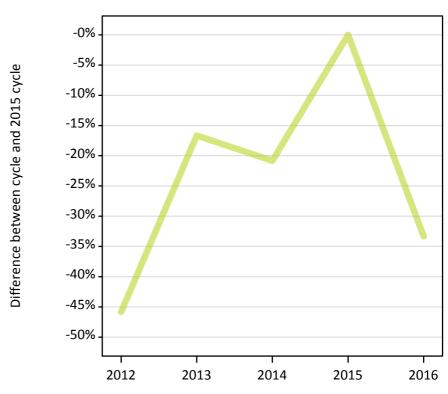
Selected placed routes: difference between cycle and 2015 cycle

| Applicant type | Status             | 2012 | 2013 | 2014 | 2015 | 2016 |
|----------------|--------------------|------|------|------|------|------|
| Main scheme    | Placed (Clearing)  | -14% | -16% | -11% | 0%   | 9%   |
|                | Placed (Firm)      | -6%  | -4%  | -1%  | 0%   | 1%   |
|                | Placed (Insurance) | -22% | -23% | -13% | 0%   | -3%  |

#### A.9 Main scheme applicants placed through adjustment: 4 days after A level results day

Placed through adjustment: difference between cycle and 2015 cycle

Placed (Adjustment)



## A.10 Main scheme applicants placed through adjustment: 4 days after A level results day

Placed through adjustment: applicants at 4 days after A level results day

| Applicant type | Status              | 2012 | 2013 | 2014 | 2015 | 2016 |
|----------------|---------------------|------|------|------|------|------|
| Main scheme    | Placed (Adjustment) | 10   | 20   | 20   | 20   | 20   |

### A.11 Main scheme applicants placed through adjustment: 4 days after A level results day

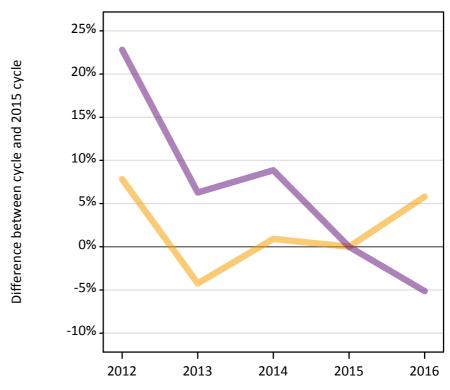
Placed through adjustment: difference between cycle and 2015 cycle

| А | applicant type | Status              | 2012 | 2013 | 2014 | 2015 | 2016 |
|---|----------------|---------------------|------|------|------|------|------|
| ٨ | lain scheme    | Placed (Adjustment) | -46% | -17% | -21% | 0%   | -33% |

#### A.12 Main scheme applicants not currently placed from Wales: 4 days after A level results day

Applicants in unplaced states: difference between cycle and 2015 cycle

Holding offer
Free to be placed in Clearing



**A.13 Main scheme applicants not currently placed from Wales: 4 days after A level results day** Applicants in unplaced states: applicants at 4 days after A level results day

| Applicant type | Status                        | 2012  | 2013  | 2014  | 2015  | 2016  |
|----------------|-------------------------------|-------|-------|-------|-------|-------|
| Main scheme    | Holding offer                 | 1,650 | 1,470 | 1,550 | 1,530 | 1,620 |
|                | Free to be placed in Clearing | 4,790 | 4,150 | 4,250 | 3,900 | 3,700 |

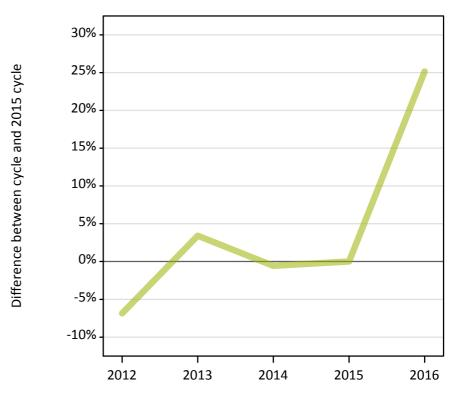
# **A.14 Main scheme applicants not currently placed from Wales: 4 days after A level results day** Applicants in unplaced states: difference between cycle and 2015 cycle

| Applicant type Status | 201                       | 2013 | 2014 | 2015 | 2016 |
|-----------------------|---------------------------|------|------|------|------|
| Main scheme Holding   | offer 89                  | -4%  | 1%   | 0%   | 6%   |
| Free to               | be placed in Clearing 239 | 6%   | 9%   | 0%   | -5%  |

#### A.15 Direct to Clearing applicants from Wales: 4 days after A level results day

Placed (Direct to Clearing): difference between cycle and 2015 cycle

Placed (Direct to Clearing)



# **A.16 Direct to Clearing applicants from Wales: 4 days after A level results day** Direct to Clearing 4 days after A level results day

| Applicant type     | Status                      | 2012 | 2013 | 2014 | 2015 | 2016 |
|--------------------|-----------------------------|------|------|------|------|------|
| Direct to Clearing | Placed (Direct to Clearing) | 160  | 180  | 170  | 180  | 220  |
|                    | Other (Direct to Clearing)  | 260  | 250  | 290  | 300  | 260  |

### A.17 Direct to Clearing applicants from Wales: 4 days after A level results day

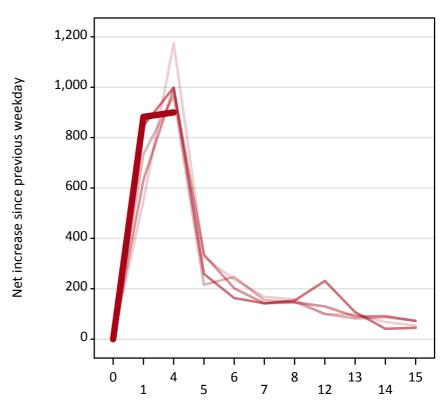
Placed (Direct to Clearing): difference between cycle and 2015 cycle

| Applicant type Status                | 2012          | 2013 | 2014 | 2015 | 2016 |
|--------------------------------------|---------------|------|------|------|------|
| Direct to Clearing Placed (Direct to | Clearing) -7% | 3%   | -1%  | 0%   | 25%  |

### A.18 All Placed: Daily net change (from Wales)

Net increase since previous weekday (2016 cycle up to 4 days after A level results day)





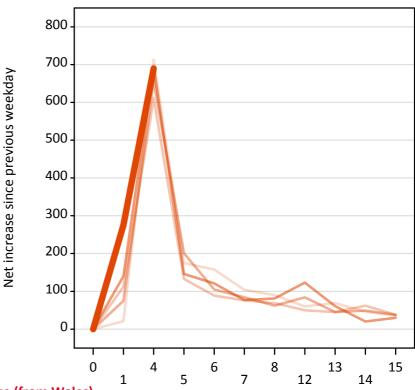
A.19 All Placed: Daily net change (from Wales)

| Applicant status, days since A level results day |    | 2012  | 2013 | 2014  | 2015  | 2016 |
|--|----|-------|------|-------|-------|------|
| All Placed                                       | 0  | 0     | 0    | 0     | 0     | 0    |
|  | 1  | 550   | 730  | 630   | 850   | 880  |
|  | 4  | 1,170 | 970  | 1,000 | 1,000 | 900  |
|  | 5  | 330   | 220  | 340   | 260   |      |
|  | 6  | 240   | 250  | 200   | 160   |      |
|  | 7  | 170   | 160  | 140   | 140   |      |
|  | 8  | 160   | 150  | 150   | 150   |      |
|  | 12 | 100   | 100  | 130   | 230   |      |
|  | 13 | 100   | 80   | 90    | 110   |      |
|  | 14 | 70    | 90   | 90    | 40    |      |
|  | 15 | 50    | 70   | 70    | 50    |      |

### A.20 Placed through Clearing only: Daily net change (from Wales)

Net increase since previous weekday (2016 cycle up to 4 days after A level results day)





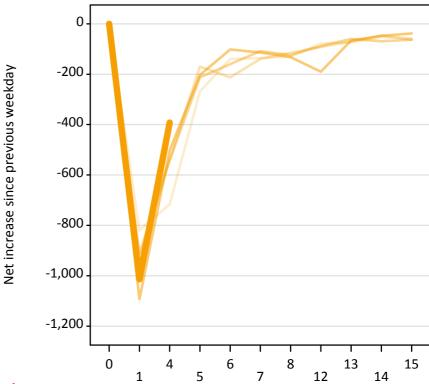
A.21 Placed through Clearing only: Daily net change (from Wales)

| Applicant status, days since A level results day |    | 2012 | 2013 | 2014 | 2015 | 2016 |
|--|----|------|------|------|------|------|
| Placed through Clearing only                     | 0  | 0    | 0    | 0    | 0    | 0    |
|  | 1  | 20   | 110  | 80   | 140  | 280  |
|  | 4  | 710  | 610  | 660  | 690  | 690  |
|  | 5  | 180  | 130  | 200  | 150  |      |
|  | 6  | 160  | 90   | 110  | 120  |      |
|  | 7  | 100  | 80   | 80   | 80   |      |
|  | 8  | 90   | 70   | 60   | 80   |      |
|  | 12 | 60   | 50   | 80   | 120  |      |
|  | 13 | 70   | 50   | 50   | 60   |      |
|  | 14 | 50   | 60   | 50   | 20   |      |
|  | 15 | 40   | 40   | 40   | 30   |      |

### A.22 Holding Offer: Daily net change (from Wales)

Net increase since previous weekday (2016 cycle up to 4 days after A level results day)





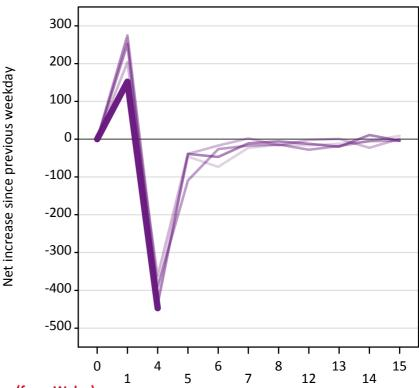
A.23 Holding Offer: Daily net change (from Wales)

| Applicant status, days since A level results day |    | 2012 | 2013 | 2014 | 2015   | 2016   |
|--|----|------|------|------|--------|--------|
| Holding Offer                                    | 0  | 0    | 0    | 0    | 0      | 0      |
|  | 1  | -820 | -930 | -910 | -1,090 | -1,010 |
|  | 4  | -720 | -540 | -540 | -500   | -390   |
|  | 5  | -270 | -170 | -210 | -200   |        |
|  | 6  | -140 | -210 | -160 | -100   |        |
|  | 7  | -140 | -140 | -110 | -110   |        |
|  | 8  | -130 | -120 | -120 | -130   |        |
|  | 12 | -80  | -90  | -90  | -190   |        |
|  | 13 | -70  | -70  | -60  | -70    |        |
|  | 14 | -50  | -50  | -70  | -50    |        |
|  | 15 | -60  | -60  | -60  | -40    |        |

### A.24 Free to be placed in Clearing: Daily net change (from Wales)

Net increase since previous weekday (2016 cycle up to 4 days after A level results day)





A.25 Free to be placed in Clearing: Daily net change (from Wales)

| Applicant status, days since A level results day |    | 2012 | 2013 | 2014 | 2015 | 2016 |
|--|----|------|------|------|------|------|
| Free to be placed in Clearing                    | 0  | 0    | 0    | 0    | 0    | 0    |
|  | 1  | 270  | 200  | 280  | 250  | 150  |
|  | 4  | -400 | -360 | -390 | -440 | -450 |
|  | 5  | -50  | -40  | -110 | -40  |      |
|  | 6  | -70  | -20  | -30  | -50  |      |
|  | 7  | -20  | 0    | -20  | -10  |      |
|  | 8  | -20  | -20  | -10  | -10  |      |
|  | 12 | -20  | 0    | -30  | -10  |      |
|  | 13 | -10  | 0    | -20  | -20  |      |
|  | 14 | -10  | -20  | -10  | 10   |      |
|  | 15 | 10   | 0    | 0    | 0    |      |