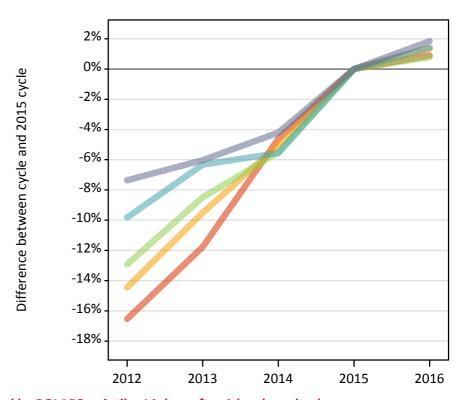


Daily Clearing Analysis: POLAR3

Analysis at 00:05 on Thursday 1 September 2016 (14 days after A level results day)
P.1 Placed 18 year old applicants from England by POLAR3 quintile: 14 days after A level results day

Placed 18 year old applicants: change relative to 2015 cycle totals





P.2 Placed 18 year old applicants from England by POLAR3 quintile: 14 days after A level results day

Applicant Status	POLAR3	2012	2013	2014	2015	2016
Placed	Quintile 1	18,410	19,460	21,030	22,050	22,250
	Quintile 2	26,630	28,160	29,550	31,120	31,540
	Quintile 3	34,530	36,290	37,470	39,650	39,970
	Quintile 4	41,710	43,330	43,680	46,250	46,900
	Quintile 5	56,320	57,120	58,240	60,790	61,910


P.3 Placed 18 year old applicants from England by POLAR3 quintile: 14 days after A level results day

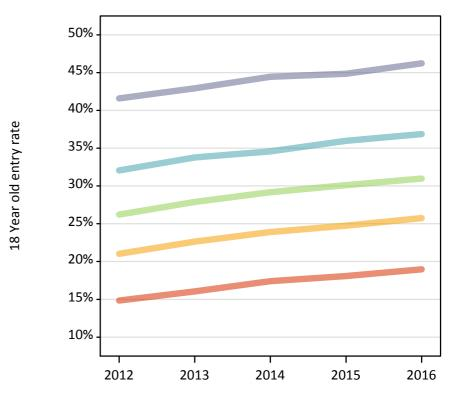
Placed 18 year old applicants: change relative to 2015 cycle totals

Applicant Status	POLAR3	2012	2013	2014	2015	2016
Placed	Quintile 1	-17%	-12%	-5%	0%	1%
	Quintile 2	-14%	-9%	-5%	0%	1%
	Quintile 3	-13%	-8%	-6%	0%	1%
	Quintile 4	-10%	-6%	-6%	0%	1%
	Quintile 5	-7%	-6%	-4%	0%	2%

P.4 Placed 18 year old applicants from England by POLAR3 quintile: 14 days after A level results day

Placed 18 year old applicants: entry rate





P.5 Placed 18 year old applicants from England by POLAR3 quintile: 14 days after A level results day Placed 18 year old applicants: entry rate

Applicant Status	POLAR3	2012	2013	2014	2015	2016
Placed	Quintile 1	14.8%	16.0%	17.4%	18.1%	19.0%
	Quintile 2	21.0%	22.6%	23.9%	24.7%	25.8%
	Quintile 3	26.2%	27.9%	29.2%	30.1%	31.0%
	Quintile 4	32.1%	33.8%	34.6%	36.0%	36.9%
	Quintile 5	41.6%	42.9%	44.4%	44.9%	46.2%

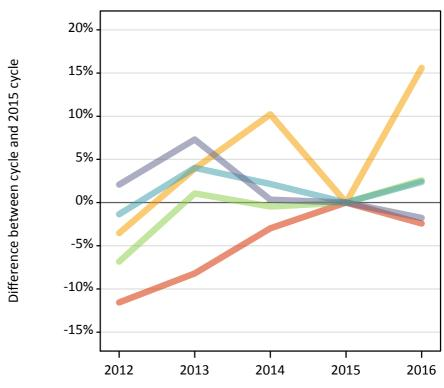
P.6 Placed 18 year old applicants from England by POLAR3 quintile: 14 days after A level results day Placed 18 year old applicants: entry rate (indexed to 100 = Quintile 1)

Applicant Status	POLAR3	2012	2013	2014	2015	2016
Placed	Quintile 1	100	100	100	100	100
	Quintile 2	142	141	137	137	136
	Quintile 3	177	174	168	167	163
	Quintile 4	216	211	199	199	194
	Quintile 5	280	268	255	248	244

P.7 Placed 18 year old applicants from Northern Ireland by POLAR3 quintile: 14 days after A level results day

Placed 18 year old applicants: change relative to 2015 cycle totals





P.8 Placed 18 year old applicants from Northern Ireland by POLAR3 quintile: 14 days after A level results day

Applicant Status	POLAR3	2012	2013	2014	2015	2016
Placed	Quintile 1	470	490	520	540	520
	Quintile 2	740	790	840	760	880
	Quintile 3	1,230	1,330	1,310	1,320	1,350
	Quintile 4	2,480	2,620	2,570	2,520	2,580
	Quintile 5	3,340	3,510	3,280	3,270	3,210

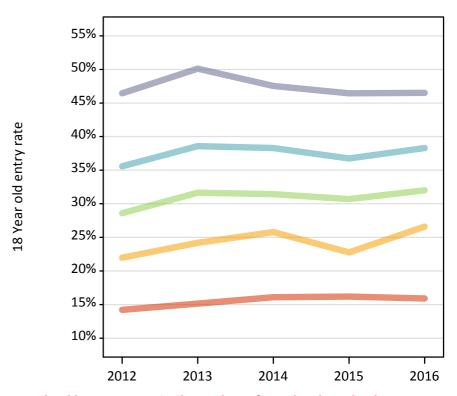
P.9 Placed 18 year old applicants from Northern Ireland by POLAR3 quintile: 14 days after A level results day Placed 18 year old applicants: change relative to 2015 cycle totals

Applicant Status	POLAR3	2012	2013	2014	2015	2016
Placed	Quintile 1	-12%	-8%	-3%	0%	-2%
	Quintile 2	-4%	4%	10%	0%	16%
	Quintile 3	-7%	1%	-0%	0%	3%
	Quintile 4	-1%	4%	2%	0%	2%
	Quintile 5	2%	7%	0%	0%	-2%

P.10 Placed 18 year old applicants from Northern Ireland by POLAR3 quintile: 14 days after A level results day

Placed 18 year old applicants: entry rate





P.11 Placed 18 year old applicants from Northern Ireland by POLAR3 quintile: 14 days after A level results day Placed 18 year old applicants: entry rate

Applicant Status	POLAR3	2012	2013	2014	2015	2016
Placed	Quintile 1	14.2%	15.1%	16.1%	16.2%	15.9%
	Quintile 2	22.0%	24.2%	25.8%	22.8%	26.6%
	Quintile 3	28.6%	31.6%	31.4%	30.7%	32.0%
	Quintile 4	35.6%	38.6%	38.3%	36.7%	38.3%
	Quintile 5	46.4%	50.1%	47.5%	46.4%	46.5%

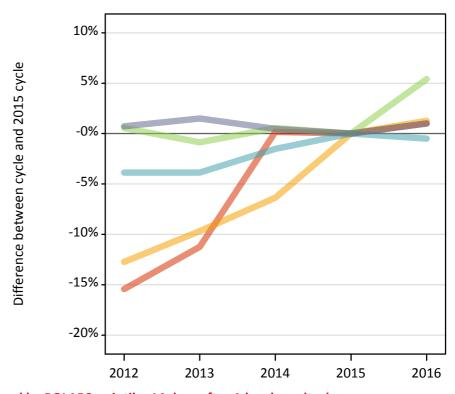
P.12 Placed 18 year old applicants from Northern Ireland by POLAR3 quintile: 14 days after A level results day Placed 18 year old applicants: entry rate (indexed to 100 = Quintile 1)

Applicant Status	POLAR3	2012	2013	2014	2015	2016
Placed	Quintile 1	100	100	100	100	100
	Quintile 2	155	160	160	141	167
	Quintile 3	201	209	195	190	201
	Quintile 4	251	255	238	227	241
	Quintile 5	327	331	296	287	292

P.13 Placed 18 year old applicants from Scotland by POLAR3 quintile: 14 days after A level results day

Placed 18 year old applicants: change relative to 2015 cycle totals





P.14 Placed 18 year old applicants from Scotland by POLAR3 quintile: 14 days after A level results day

Applicant Status	POLAR3	2012	2013	2014	2015	2016
Placed	Quintile 1	500	530	600	600	600
	Quintile 2	1,290	1,330	1,380	1,480	1,500
	Quintile 3	2,190	2,160	2,190	2,180	2,300
	Quintile 4	3,300	3,300	3,380	3,430	3,420
	Quintile 5	6,750	6,800	6,730	6,700	6,770

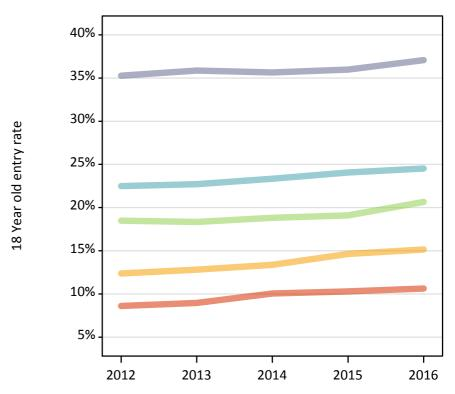
P.15 Placed 18 year old applicants from Scotland by POLAR3 quintile: 14 days after A level results day Placed 18 year old applicants: change relative to 2015 cycle totals

Applicant Status	POLAR3	2012	2013	2014	2015	2016
Placed	Quintile 1	-15%	-11%	0%	0%	1%
	Quintile 2	-13%	-10%	-6%	0%	1%
	Quintile 3	1%	-1%	1%	0%	5%
	Quintile 4	-4%	-4%	-2%	0%	-0%
	Quintile 5	1%	2%	0%	0%	1%

P.16 Placed 18 year old applicants from Scotland by POLAR3 quintile: 14 days after A level results day

Placed 18 year old applicants: entry rate





P.17 Placed 18 year old applicants from Scotland by POLAR3 quintile: 14 days after A level results day Placed 18 year old applicants: entry rate

Applicant Status	POLAR3	2012	2013	2014	2015	2016
Placed	Quintile 1	8.6%	9.0%	10.1%	10.3%	10.6%
	Quintile 2	12.4%	12.8%	13.4%	14.6%	15.1%
	Quintile 3	18.5%	18.3%	18.8%	19.1%	20.7%
	Quintile 4	22.5%	22.7%	23.3%	24.1%	24.5%
	Quintile 5	35.3%	35.9%	35.6%	36.0%	37.1%

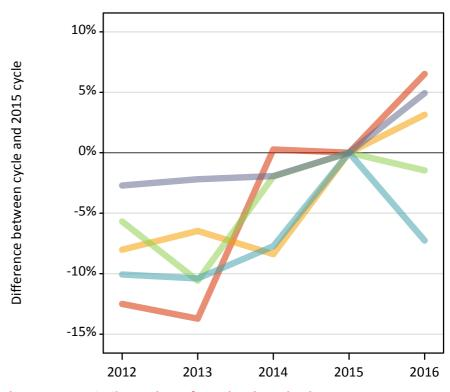
P.18 Placed 18 year old applicants from Scotland by POLAR3 quintile: 14 days after A level results day Placed 18 year old applicants: entry rate (indexed to 100 = Quintile 1)

Applicant Status	POLAR3	2012	2013	2014	2015	2016
Placed	Quintile 1	100	100	100	100	100
	Quintile 2	144	143	133	142	142
	Quintile 3	215	204	187	186	194
	Quintile 4	261	253	232	234	231
	Quintile 5	410	400	354	349	349

P.19 Placed 18 year old applicants from Wales by POLAR3 quintile: 14 days after A level results day

Placed 18 year old applicants: change relative to 2015 cycle totals





P.20 Placed 18 year old applicants from Wales by POLAR3 quintile: 14 days after A level results day

Applicant Status	POLAR3	2012	2013	2014	2015	2016
Placed	Quintile 1	1,290	1,270	1,480	1,470	1,570
	Quintile 2	1,960	2,000	1,960	2,140	2,200
	Quintile 3	1,680	1,590	1,740	1,780	1,750
	Quintile 4	2,150	2,150	2,210	2,400	2,220
	Quintile 5	2,630	2,640	2,650	2,700	2,830

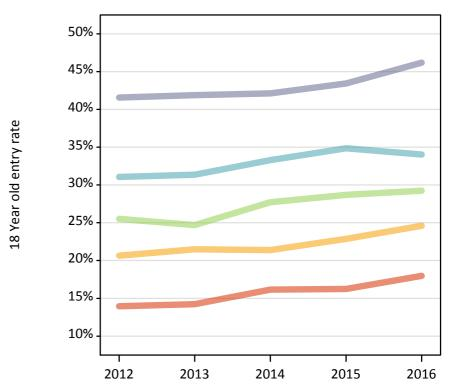
P.21 Placed 18 year old applicants from Wales by POLAR3 quintile: 14 days after A level results day Placed 18 year old applicants: change relative to 2015 cycle totals

Applicant Status	POLAR3	2012	2013	2014	2015	2016
Placed	Quintile 1	-13%	-14%	0%	0%	7%
	Quintile 2	-8%	-6%	-8%	0%	3%
	Quintile 3	-6%	-11%	-2%	0%	-1%
	Quintile 4	-10%	-10%	-8%	0%	-7%
	Quintile 5	-3%	-2%	-2%	0%	5%

P.22 Placed 18 year old applicants from Wales by POLAR3 quintile: 14 days after A level results day

Placed 18 year old applicants: entry rate





P.23 Placed 18 year old applicants from Wales by POLAR3 quintile: 14 days after A level results day Placed 18 year old applicants: entry rate

Applicant Status	POLAR3	2012	2013	2014	2015	2016
Placed	Quintile 1	14.0%	14.2%	16.2%	16.2%	18.0%
	Quintile 2	20.6%	21.5%	21.4%	22.9%	24.6%
	Quintile 3	25.5%	24.7%	27.7%	28.7%	29.2%
	Quintile 4	31.1%	31.4%	33.3%	34.9%	34.0%
	Quintile 5	41.6%	41.9%	42.1%	43.4%	46.2%

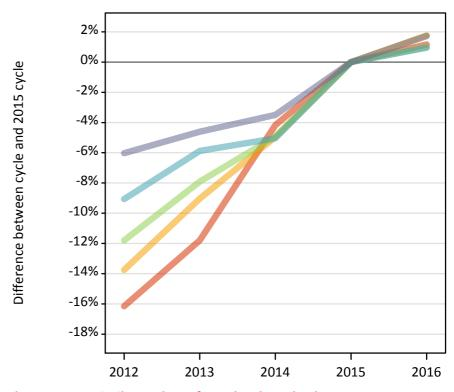
P.24 Placed 18 year old applicants from Wales by POLAR3 quintile: 14 days after A level results day Placed 18 year old applicants: entry rate (indexed to 100 = Quintile 1)

Applicant Status	POLAR3	2012	2013	2014	2015	2016
Placed	Quintile 1	100	100	100	100	100
	Quintile 2	148	151	132	141	137
	Quintile 3	183	174	172	177	163
	Quintile 4	223	221	206	215	189
	Quintile 5	298	295	261	267	257

P.25 Placed 18 year old applicants from the UK by POLAR3 quintile: 14 days after A level results day

Placed 18 year old applicants: change relative to 2015 cycle totals





P.26 Placed 18 year old applicants from the UK by POLAR3 quintile: 14 days after A level results day


Applicant Status	POLAR3	2012	2013	2014	2015	2016
Placed	Quintile 1	20,670	21,750	23,630	24,660	24,940
	Quintile 2	30,620	32,290	33,730	35,500	36,120
	Quintile 3	39,620	41,370	42,710	44,920	45,360
	Quintile 4	49,650	51,390	51,840	54,590	55,110
	Quintile 5	69,030	70,070	70,890	73,460	74,720

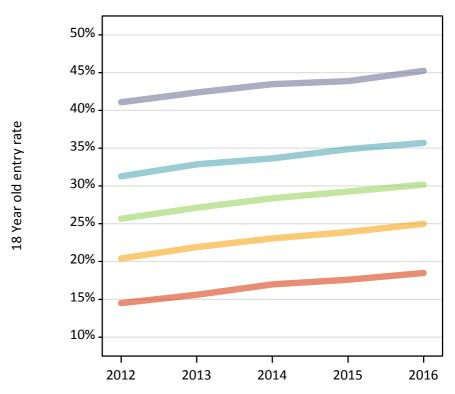
P.27 Placed 18 year old applicants from the UK by POLAR3 quintile: 14 days after A level results day Placed 18 year old applicants: change relative to 2015 cycle totals

Applicant Status	POLAR3	2012	2013	2014	2015	2016
Placed	Quintile 1	-16%	-12%	-4%	0%	1%
	Quintile 2	-14%	-9%	-5%	0%	2%
	Quintile 3	-12%	-8%	-5%	0%	1%
	Quintile 4	-9%	-6%	-5%	0%	1%
	Quintile 5	-6%	-5%	-3%	0%	2%

P.28 Placed 18 year old applicants from the UK by POLAR3 quintile: 14 days after A level results day

Placed 18 year old applicants: entry rate





P.29 Placed 18 year old applicants from the UK by POLAR3 quintile: 14 days after A level results day Placed 18 year old applicants: entry rate

Applicant Status	POLAR3	2012	2013	2014	2015	2016
Placed	Quintile 1	14.5%	15.6%	17.0%	17.6%	18.5%
	Quintile 2	20.4%	21.9%	23.1%	23.9%	25.0%
	Quintile 3	25.7%	27.1%	28.4%	29.3%	30.2%
	Quintile 4	31.3%	32.9%	33.6%	34.9%	35.7%
	Quintile 5	41.1%	42.4%	43.5%	43.9%	45.2%

P.30 Placed 18 year old applicants from the UK by POLAR3 quintile: 14 days after A level results day Placed 18 year old applicants: entry rate (indexed to 100 = Quintile 1)

Applicant Status	POLAR3	2012	2013	2014	2015	2016
Placed	Quintile 1	100	100	100	100	100
	Quintile 2	141	140	136	136	135
	Quintile 3	177	174	167	166	163
	Quintile 4	216	211	198	198	193
	Quintile 5	283	272	256	249	245