Daily Clearing Analysis: Country



B7 Nursing analysis at 00:05 on Thursday 13 September 2018 (28 days after A level results day)

BB.1 Placed applicants to nursing by country of provider and domicile, 2018 cycle


	Country of provider									
Domicile of applicant	England	Northern Ireland	Scotland	Wales	UK					
England	19,910				20,250					
Northern Ireland	180				1,050					
Scotland	20				3,340					
Wales	310				1,720					
EU (excluding UK)	170				400					
Not EU	110				130					
All	20,690				26,890					

Note that figures for providers in Northern Ireland, Scotland, and Wales are not reported here.

BB.2 Placed applicants to nursing by domicile group



BB.3 Placed applicants to nursing by country of provider

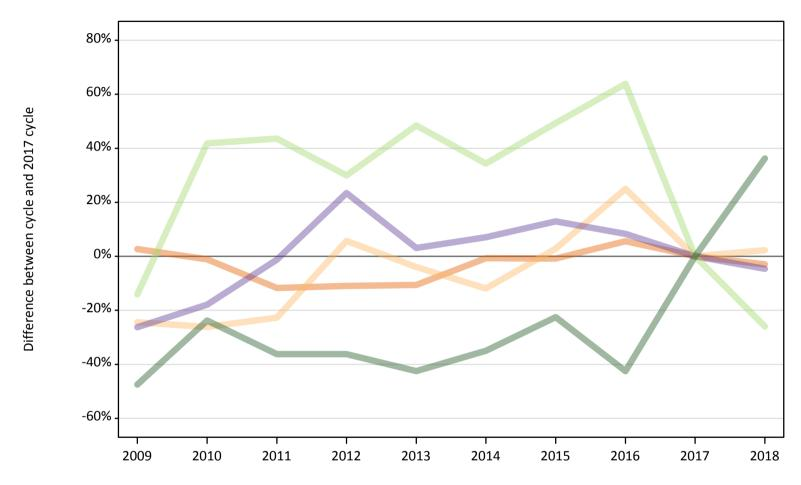


Note that figures for providers in Northern Ireland, Scotland, and Wales are not reported here.

BB.4 Placed applicants to nursing at 28 days after A level results day: providers in England

Selected applicant domiciles: difference between cycle and 2017 cycle (at 28 days after A level results day)





Note: The percentage change is not plotted in the above chart for groups with fewer than 30 placed applicants in any one cycle.

BB.5 Placed applicants to nursing at 28 days after A level results day: providers in England

Placed applicants to nursing by domicile (at 28 days after A level results day)

Domicile of applicant	2009	2010	2011	2012	2013	2014	2015	2016	2017	2018
England	21,060	20,290	18,110	18,270	18,330	20,370	20,350	21,660	20,510	19,910
Northern Ireland	130	130	140	190	170	160	180	220	180	180
Scotland	40	40	30	40	30	40	30	30	20	20
Wales	240	270	320	400	330	350	370	350	320	310
EU (excluding UK)	200	320	330	300	340	310	340	370	230	170
Not EU	40	60	50	50	50	50	60	50	80	110

BB.6 Placed applicants to nursing at 28 days after A level results day: providers in England

Selected applicant domiciles: difference between cycle and 2017 cycle (at 28 days after A level results day)

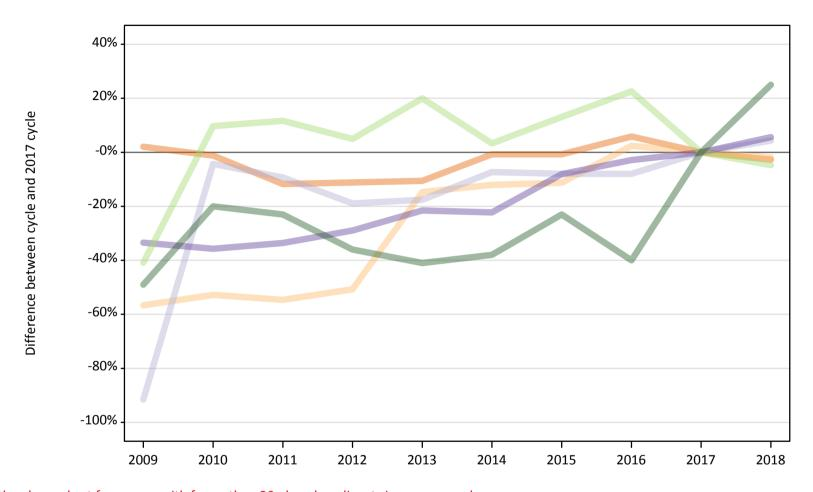
Domicile of applicant	2009	2010	2011	2012	2013	2014	2015	2016	2017	2018
England	3%	-1%	-12%	-11%	-11%	-1%	-1%	6%	0%	-3%
Northern Ireland	-24%	-26%	-23%	6%	-4%	-12%	3%	25%	0%	2%
Scotland	91%	73%	50%	82%	23%	82%	45%	55%	0%	-27%
Wales	-26%	-18%	-1%	23%	3%	7%	13%	8%	0%	-5%
EU (excluding UK)	-14%	42%	44%	30%	48%	34%	49%	64%	0%	-26%
Not EU	-48%	-24%	-36%	-36%	-43%	-35%	-23%	-43%	0%	36%

Note: The percentage change is not recorded in the above table for groups with fewer than 10 placed applicants in that cycle or in the 2017 cycle.

BB.7 Placed applicants to nursing at 28 days after A level results day: providers in the UK

Selected applicant domiciles: difference between cycle and 2017 cycle (at 28 days after A level results day)





Note: The percentage change is not plotted in the above chart for groups with fewer than 30 placed applicants in any one cycle.

BB.8 Placed applicants to nursing at 28 days after A level results day: providers in the UK

Placed applicants to nursing by domicile (at 28 days after A level results day)

Domicile of applicant	2009	2010	2011	2012	2013	2014	2015	2016	2017	2018
England	21,250	20,570	18,380	18,500	18,620	20,660	20,670	22,040	20,820	20,250
Northern Ireland	470	510	490	530	910	940	950	1,100	1,070	1,050
Scotland	270	3,060	2,900	2,590	2,640	2,970	2,950	2,950	3,200	3,340
Wales	1,090	1,050	1,080	1,160	1,280	1,270	1,500	1,580	1,630	1,720
EU (excluding UK)	250	460	470	440	510	440	480	520	420	400
Not EU	50	80	80	60	60	60	80	60	100	130

BB.9 Placed applicants to nursing at 28 days after A level results day: providers in the UK

Selected applicant domiciles: difference between cycle and 2017 cycle (at 28 days after A level results day)

Domicile of applicant	2009	2010	2011	2012	2013	2014	2015	2016	2017	2018
England	2%	-1%	-12%	-11%	-11%	-1%	-1%	6%	0%	-3%
Northern Ireland	-57%	-53%	-55%	-51%	-15%	-12%	-11%	2%	0%	-2%
Scotland	-92%	-4%	-9%	-19%	-18%	-7%	-8%	-8%	0%	4%
Wales	-33%	-36%	-34%	-29%	-22%	-22%	-8%	-3%	0%	6%
EU (excluding UK)	-41%	10%	12%	5%	20%	3%	13%	23%	0%	-5%
Not EU	-49%	-20%	-23%	-36%	-41%	-38%	-23%	-40%	0%	25%

Note: The percentage change is not recorded in the above table for groups with fewer than 10 placed applicants in that cycle or in the 2017 cycle.