

Daily Clearing Analysis: Overview

Analysis at 00:05 on Thursday 13 September 2018 (28 days after A level results day)

A.1 Applicants by type and status from outside the EU, 2018 cycle

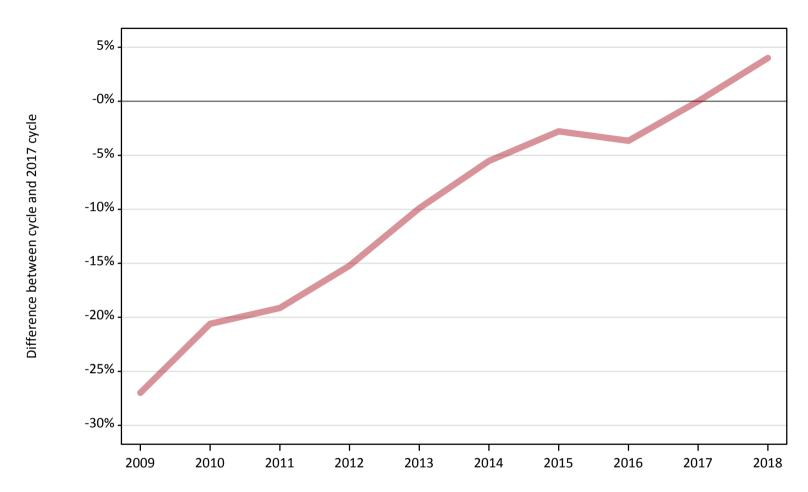
Applicant type	Status	2018
Main scheme	Placed (Clearing)	3,460
	Placed (Adjustment)	40
	Placed (Firm)	27,920
	Placed (Insurance)	4,060
	Placed (Other)	2,120
	Holding offer	6,040
	Free to be placed in Clearing	29,480
Direct to Clearing	Placed (Direct to Clearing)	730
	Other (Direct to Clearing)	790
All applicants	Placed	38,330

A.2 Summary of applicants who are placed, holding offers or free to be placed in Clearing (outside the EU)



All placed applicants: difference between cycle and 2017 cycle

Placed



A.4 All placed applicants from outside the EU: 28 days after A level results day

All placed applicants: applicants at 28 days after A level results day

Applicant type Status	2009	2010	2011	2012	2013	2014	2015	2016	2017	2018
All applicants Placed	26,910	29,260	29,800	31,240	33,210	34,820	35,830	35,500	36,850	38,330

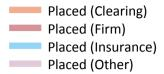
A.5 All placed applicants from outside the EU: 28 days after A level results day

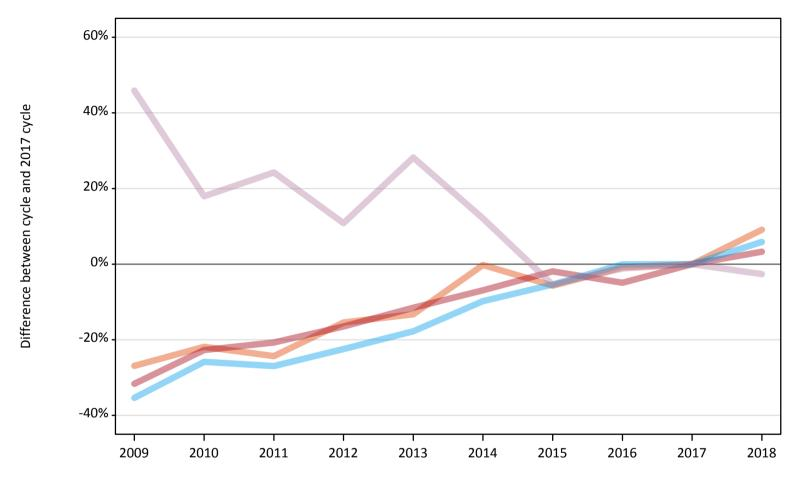
All placed applicants: difference between cycle and 2017 cycle

Applicant type Status	2009	2010	2011	2012	2013	2014	2015	2016	2017	2018
All applicants Placed	-27%	-21%	-19%	-15%	-10%	-6%	-3%	-4%	0%	4%

A.6 Placed main scheme applicants from outside the EU: 28 days after A level results day

All Main scheme placed routes (excluding Adjustment): difference between cycle and 2017 cycle





A.7 Placed main scheme applicants from outside the EU: 28 days after A level results day

All Main scheme placed routes (excluding Adjustment): applicants at 28 days after A level results day

Applicant type	Status	2009	2010	2011	2012	2013	2014	2015	2016	2017	2018
Main scheme	Placed (Clearing)	2,320	2,480	2,400	2,680	2,750	3,160	2,990	3,150	3,170	3,460
	Placed (Firm)	18,470	20,890	21,430	22,570	23,920	25,160	26,510	25,700	27,030	27,920
	Placed (Insurance)	2,480	2,840	2,800	2,970	3,150	3,460	3,620	3,830	3,830	4,060
	Placed (Other)	3,180	2,570	2,710	2,420	2,800	2,450	2,060	2,160	2,180	2,120

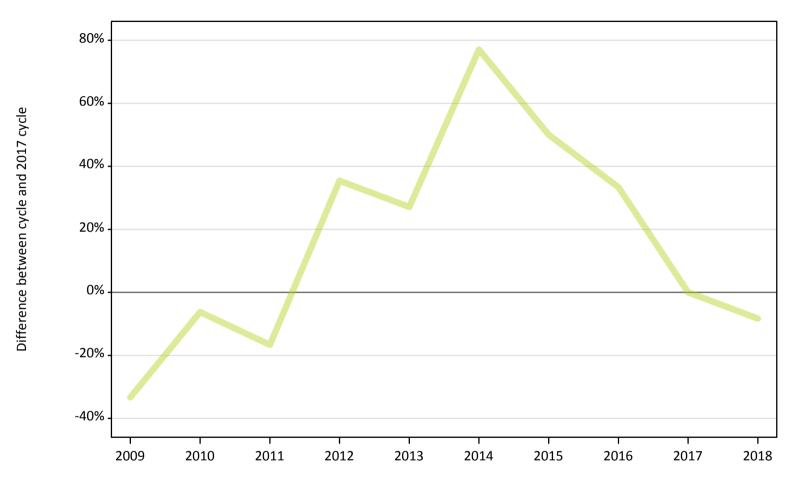
A.8 Placed main scheme applicants from outside the EU: 28 days after A level results day

All Main scheme placed routes (excluding Adjustment): difference between cycle and 2017 cycle

Applicant type	Status	2009	2010	2011	2012	2013	2014	2015	2016	2017	2018
Main scheme	Placed (Clearing)	-27%	-22%	-24%	-15%	-13%	-0%	-6%	-1%	0%	9%
	Placed (Firm)	-32%	-23%	-21%	-17%	-12%	-7%	-2%	-5%	0%	3%
	Placed (Insurance)	-35%	-26%	-27%	-22%	-18%	-10%	-5%	-0%	0%	6%
	Placed (Other)	46%	18%	24%	11%	28%	12%	-5%	-1%	0%	-3%

Placed through adjustment: difference between cycle and 2017 cycle

Placed (Adjustment)



A.10 Main scheme applicants placed through adjustment: 28 days after A level results day

Placed through adjustment: applicants at 28 days after A level results day

Applicant type Status	2009	2010	2011	2012	2013	2014	2015	2016	2017	2018
Main scheme Placed (Adjustment)	30	50	40	70	60	90	70	60	50	40

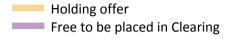
A.11 Main scheme applicants placed through adjustment: 28 days after A level results day

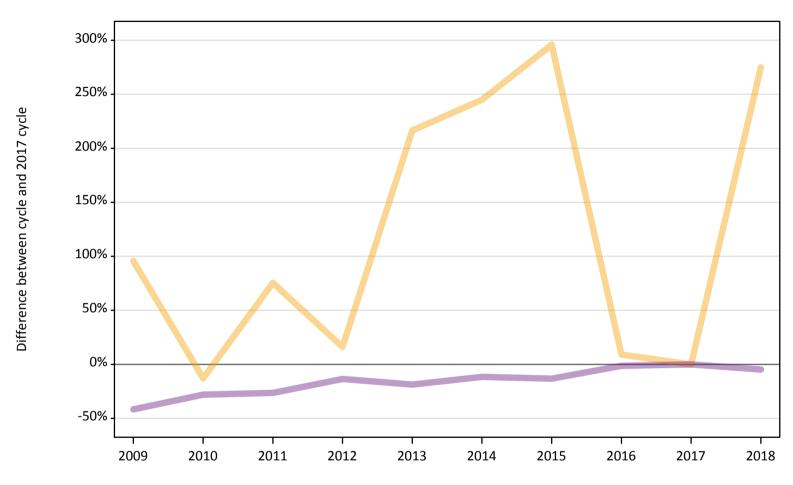
Placed through adjustment: difference between cycle and 2017 cycle

Applicant type Status	2009	2010	2011	2012	2013	2014	2015	2016	2017	2018
Main scheme Placed (Adjustment)	-33%	-6%	-17%	35%	27%	77%	50%	33%	0%	-8%

A.12 Main scheme applicants not currently placed from outside the EU: 28 days after A level results day

Applicants in unplaced states: difference between cycle and 2017 cycle





A.13 Main scheme applicants not currently placed from outside the EU: 28 days after A level results day

Applicants in unplaced states: applicants at 28 days after A level results day

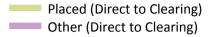
Applicant type	Status	2009	2010	2011	2012	2013	2014	2015	2016	2017	2018
Main scheme	Holding offer	3,150	1,400	2,830	1,870	5,100	5,560	6,380	1,760	1,610	6,040
	Free to be placed in Clearing	18,030	22,270	22,770	26,740	25,140	27,370	26,870	30,500	30,950	29,480

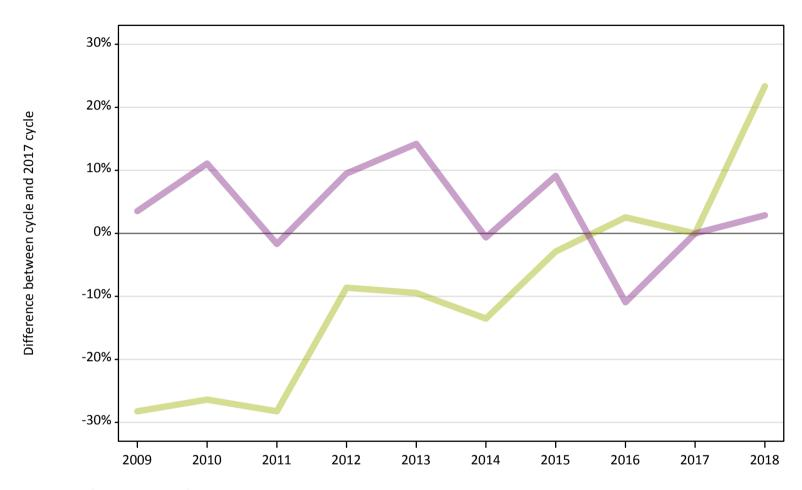
A.14 Main scheme applicants not currently placed from outside the EU: 28 days after A level results day

Applicants in unplaced states: difference between cycle and 2017 cycle

Applicant type	Status	2009	2010	2011	2012	2013	2014	2015	2016	2017	2018
Main scheme	Holding offer	96%	-13%	75%	16%	217%	245%	296%	9%	0%	275%
	Free to be placed in Clearing	-42%	-28%	-26%	-14%	-19%	-12%	-13%	-1%	0%	-5%

Direct to Clearing: difference between cycle and 2017 cycle





A.16 Direct to Clearing applicants from outside the EU: 28 days after A level results day

Direct to Clearing 28 days after A level results day

Applicant type Status	2009	2010	2011	2012	2013	2014	2015	2016	2017	2018
Direct to Clearing Placed (Direct to Clearing)	420	440	420	540	540	510	570	610	590	730
Other (Direct to Clearing)	800	850	760	840	880	760	840	680	770	790

A.17 Direct to Clearing applicants from outside the EU: 28 days after A level results day

Direct to Clearing: difference between cycle and 2017 cycle

Applicant type Status	200	2010	2011	2012	2013	2014	2015	2016	2017	2018
Direct to Clearing Placed (Di	rect to Clearing) -289	-26%	-28%	-9%	-9%	-14%	-3%	3%	0%	23%
Other (Dir	ect to Clearing) 49	11%	-2%	10%	14%	-1%	9%	-11%	0%	3%