

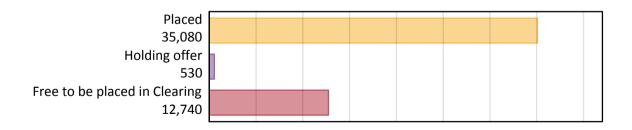
Daily Clearing Analysis: Overview

Analysis at 00:05 on Thursday 13 September 2018 (28 days after A level results day)

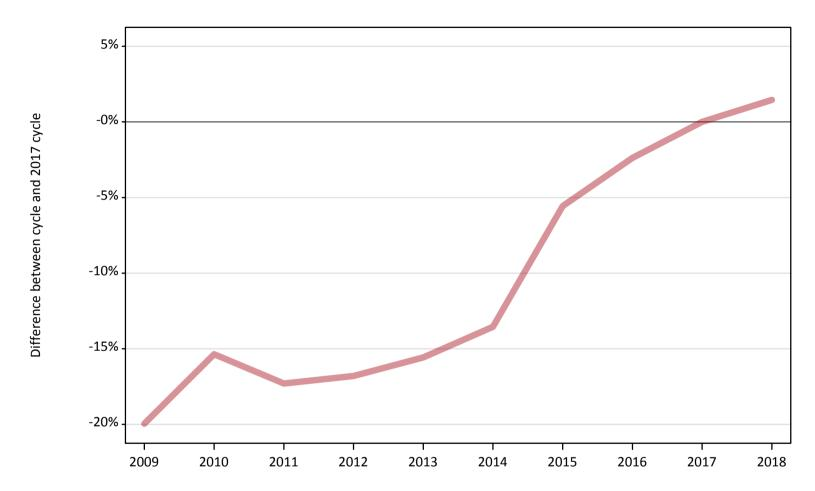
A.1 Applicants by type and status from Scotland, 2018 cycle

Applicant type	Status	2018
Main scheme	Placed (Clearing)	1,220
	Placed (Adjustment)	10
	Placed (Firm)	31,360
	Placed (Insurance)	1,340
	Placed (Other)	700
	Holding offer	530
	Free to be placed in Clearing	12,740
Direct to Clearing	Placed (Direct to Clearing)	450
	Other (Direct to Clearing)	330
All applicants	Placed	35,080

A.2 Summary of applicants who are placed, holding offers or free to be placed in Clearing (Scotland)







A.4 All placed applicants from Scotland: 28 days after A level results day

All placed applicants: applicants at 28 days after A level results day

Applicant type Status	2009	2010	2011	2012	2013	2014	2015	2016	2017	2018
All applicants Placed	27,680	29,270	28,600	28,770	29,200	29,900	32,660	33,760	34,580	35,080

A.5 All placed applicants from Scotland: 28 days after A level results day

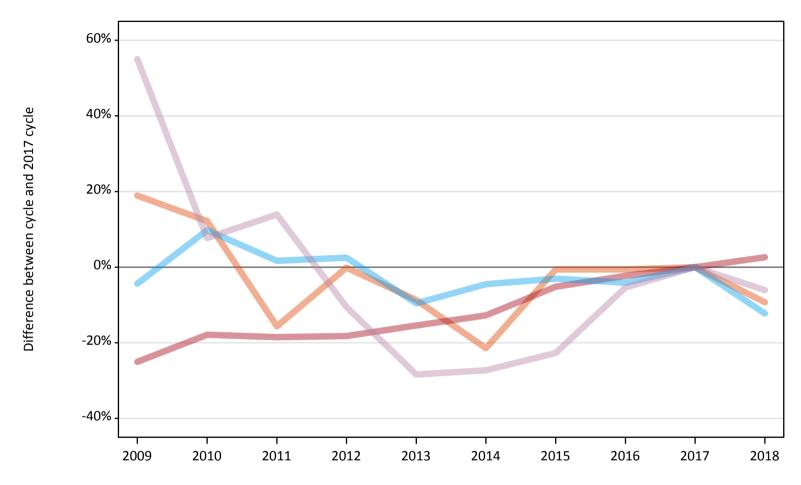
All placed applicants: difference between cycle and 2017 cycle

Applicant type Status	2009	2010	2011	2012	2013	2014	2015	2016	2017	2018
All applicants Placed	-20%	-15%	-17%	-17%	-16%	-14%	-6%	-2%	0%	1%

A.6 Placed main scheme applicants from Scotland: 28 days after A level results day

All Main scheme placed routes (excluding Adjustment): difference between cycle and 2017 cycle





A.7 Placed main scheme applicants from Scotland: 28 days after A level results day

All Main scheme placed routes (excluding Adjustment): applicants at 28 days after A level results day

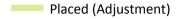
Applicant type	Status	2009	2010	2011	2012	2013	2014	2015	2016	2017	2018
Main scheme	Placed (Clearing)	1,600	1,510	1,140	1,350	1,230	1,060	1,340	1,340	1,350	1,220
	Placed (Firm)	22,910	25,090	24,900	24,990	25,840	26,660	28,980	29,860	30,560	31,360
	Placed (Insurance)	1,470	1,680	1,560	1,570	1,390	1,460	1,490	1,470	1,530	1,340
	Placed (Other)	1,150	800	840	660	530	540	570	700	740	700

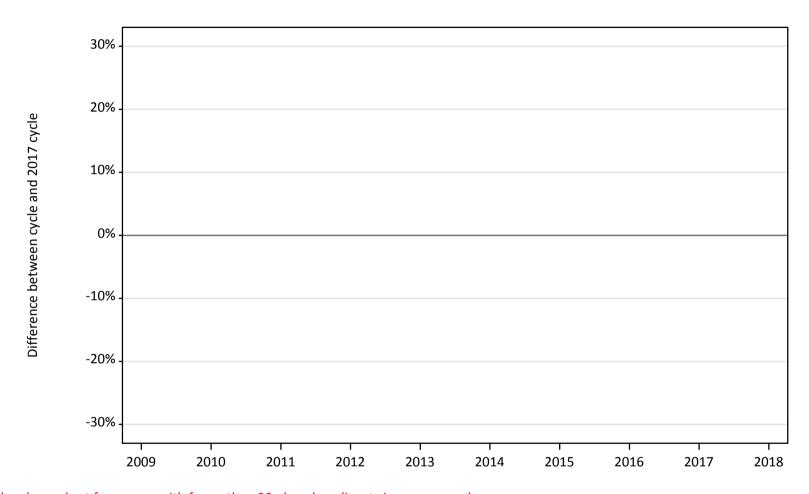
A.8 Placed main scheme applicants from Scotland: 28 days after A level results day

All Main scheme placed routes (excluding Adjustment): difference between cycle and 2017 cycle

Applicant type	Status	2009	2010	2011	2012	2013	2014	2015	2016	2017	2018
Main scheme	Placed (Clearing)	19%	12%	-16%	-0%	-9%	-21%	-1%	-1%	0%	-9%
	Placed (Firm)	-25%	-18%	-19%	-18%	-15%	-13%	-5%	-2%	0%	3%
	Placed (Insurance)	-4%	10%	2%	2%	-10%	-5%	-3%	-4%	0%	-12%
	Placed (Other)	55%	8%	14%	-11%	-28%	-27%	-23%	-5%	0%	-6%

Placed through adjustment: difference between cycle and 2017 cycle





A.10 Main scheme applicants placed through adjustment: 28 days after A level results day

Placed through adjustment: applicants at 28 days after A level results day

Applicant type Status	2009	2010	2011	2012	2013	2014	2015	2016	2017	2018
Main scheme Placed (Adjustment)	10	0	10	20	10	10	10	10	0	10

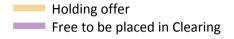
A.11 Main scheme applicants placed through adjustment: 28 days after A level results day

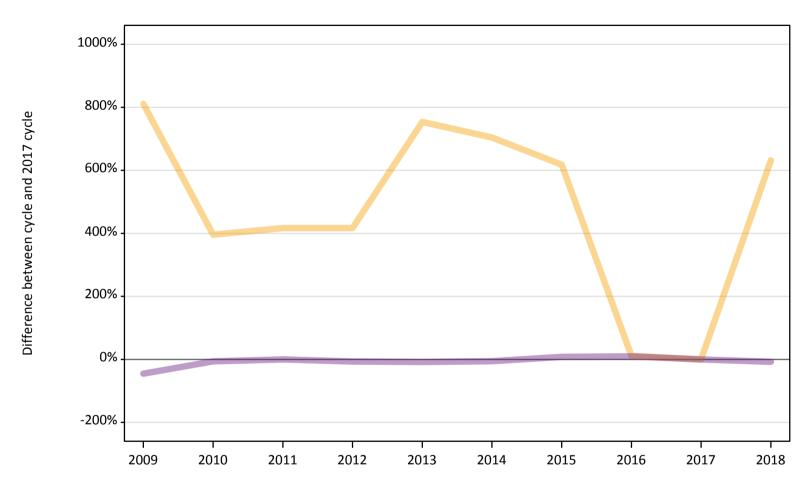
Placed through adjustment: difference between cycle and 2017 cycle

Applicant type	Status	2009	2010	2011	2012	2013	2014	2015	2016	2017	2018
Main scheme	Placed (Adjustment)										

A.12 Main scheme applicants not currently placed from Scotland: 28 days after A level results day

Applicants in unplaced states: difference between cycle and 2017 cycle





A.13 Main scheme applicants not currently placed from Scotland: 28 days after A level results day

Applicants in unplaced states: applicants at 28 days after A level results day

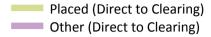
Applicant type	Status	2009	2010	2011	2012	2013	2014	2015	2016	2017	2018
Main scheme	Holding offer	670	360	380	380	620	590	520	80	70	530
	Free to be placed in Clearing	7,520	12,990	13,830	12,880	12,690	13,030	14,960	15,150	13,840	12,740

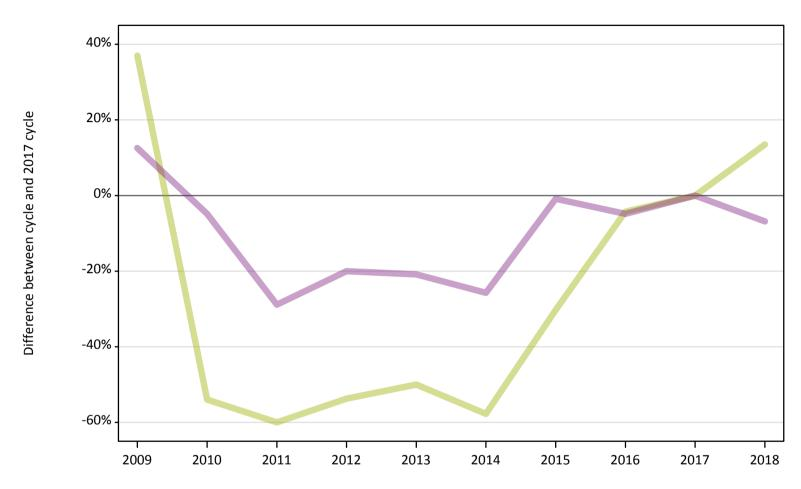
A.14 Main scheme applicants not currently placed from Scotland: 28 days after A level results day

Applicants in unplaced states: difference between cycle and 2017 cycle

Applicant type	Status	2009	2010	2011	2012	2013	2014	2015	2016	2017	2018
Main scheme	Holding offer	811%	396%	416%	416%	753%	704%	618%	11%	0%	632%
	Free to be placed in Clearing	-46%	-6%	-0%	-7%	-8%	-6%	8%	9%	0%	-8%

Direct to Clearing: difference between cycle and 2017 cycle





A.16 Direct to Clearing applicants from Scotland: 28 days after A level results day

Direct to Clearing 28 days after A level results day

Applicant type Status	2009	2010	2011	2012	2013	2014	2015	2016	2017	2018
Direct to Clearing Placed (Direct to Clearing)	550	180	160	190	200	170	280	380	400	450
Other (Direct to Clearing)	390	330	250	280	280	260	350	330	350	330

A.17 Direct to Clearing applicants from Scotland: 28 days after A level results day

Direct to Clearing: difference between cycle and 2017 cycle

Applicant type	Status	2009	2010	2011	2012	2013	2014	2015	2016	2017	2018
Direct to Clearing	Placed (Direct to Clearing)	37%	-54%	-60%	-54%	-50%	-58%	-30%	-4%	0%	14%
	Other (Direct to Clearing)	13%	-5%	-29%	-20%	-21%	-26%	-1%	-5%	0%	-7%