

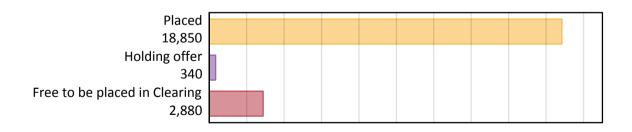
Daily Clearing Analysis: Overview

Analysis at 00:05 on Thursday 13 September 2018 (28 days after A level results day)

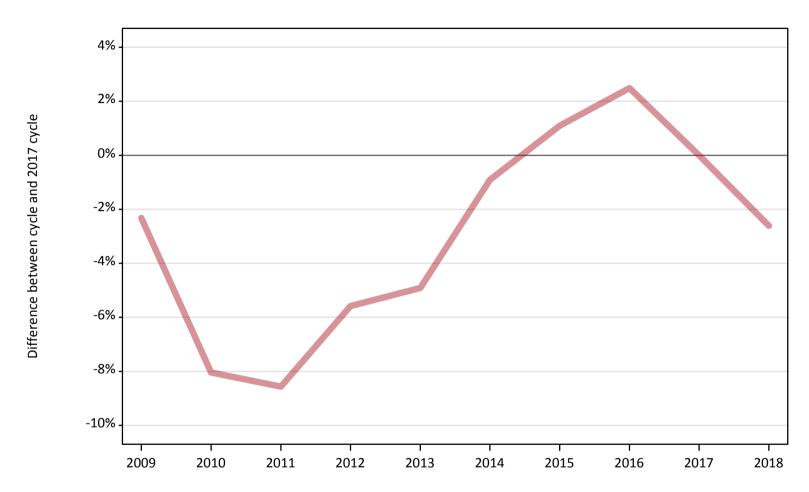
A.1 Applicants by type and status from Wales, 2018 cycle

Applicant type	Status	2018
Main scheme	Placed (Clearing)	1,290
	Placed (Adjustment)	30
	Placed (Firm)	15,510
	Placed (Insurance)	830
	Placed (Other)	540
	Holding offer	340
	Free to be placed in Clearing	2,880
Direct to Clearing	Placed (Direct to Clearing)	650
	Other (Direct to Clearing)	270
All applicants	Placed	18,850

A.2 Summary of applicants who are placed, holding offers or free to be placed in Clearing (Wales)



Placed



A.4 All placed applicants from Wales: 28 days after A level results day

All placed applicants: applicants at 28 days after A level results day

Applicant type Status	2009	2010	2011	2012	2013	2014	2015	2016	2017	2018
All applicants Placed	18,900	17,790	17,690	18,270	18,400	19,180	19,560	19,830	19,350	18,850

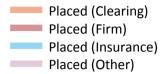
A.5 All placed applicants from Wales: 28 days after A level results day

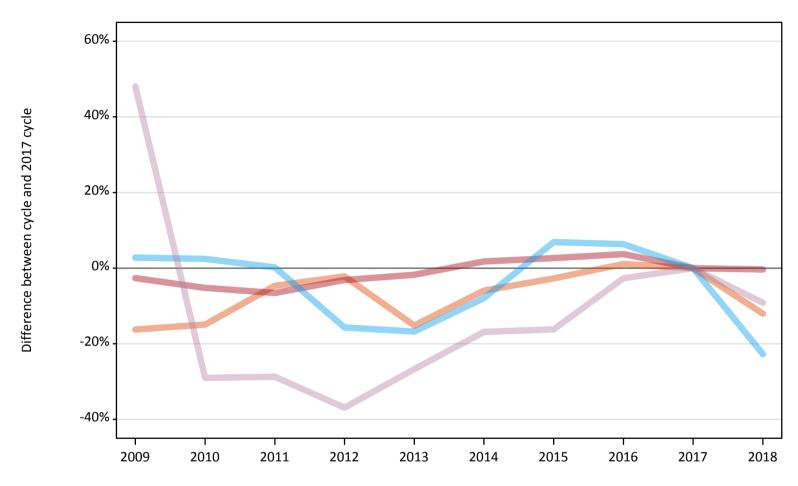
All placed applicants: difference between cycle and 2017 cycle

Applicant type Status	2009	2010	2011	2012	2013	2014	2015	2016	2017	2018
All applicants Placed	-2%	-8%	-9%	-6%	-5%	-1%	1%	2%	0%	-3%

A.6 Placed main scheme applicants from Wales: 28 days after A level results day

All Main scheme placed routes (excluding Adjustment): difference between cycle and 2017 cycle





A.7 Placed main scheme applicants from Wales: 28 days after A level results day

All Main scheme placed routes (excluding Adjustment): applicants at 28 days after A level results day

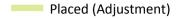
Applicant type	Status	2009	2010	2011	2012	2013	2014	2015	2016	2017	2018
Main scheme	Placed (Clearing)	1,220	1,240	1,390	1,430	1,240	1,370	1,420	1,480	1,460	1,290
	Placed (Firm)	15,150	14,750	14,540	15,070	15,290	15,840	15,980	16,140	15,560	15,510
	Placed (Insurance)	1,100	1,100	1,070	900	890	990	1,150	1,140	1,070	830
	Placed (Other)	890	430	430	380	440	500	500	580	600	540

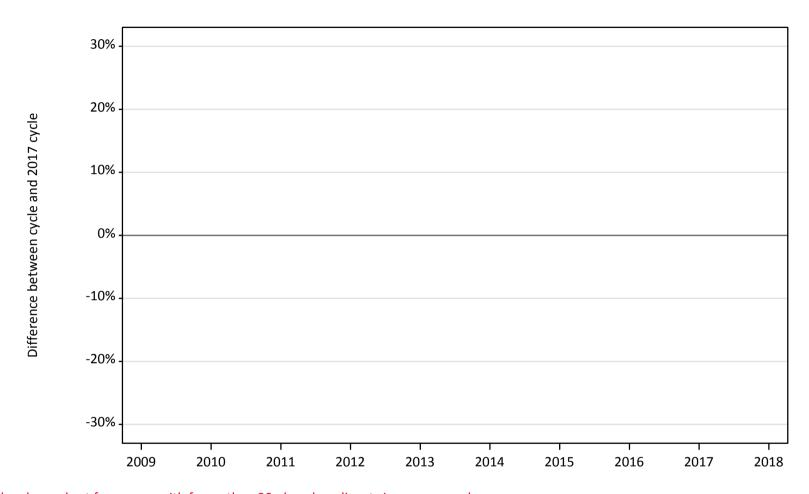
A.8 Placed main scheme applicants from Wales: 28 days after A level results day

All Main scheme placed routes (excluding Adjustment): difference between cycle and 2017 cycle

Applicant type	Status	2009	2010	2011	2012	2013	2014	2015	2016	2017	2018
Main scheme	Placed (Clearing)	-16%	-15%	-5%	-2%	-15%	-6%	-3%	1%	0%	-12%
	Placed (Firm)	-3%	-5%	-7%	-3%	-2%	2%	3%	4%	0%	-0%
	Placed (Insurance)	3%	2%	0%	-16%	-17%	-8%	7%	6%	0%	-23%
	Placed (Other)	48%	-29%	-29%	-37%	-27%	-17%	-16%	-3%	0%	-9%

Placed through adjustment: difference between cycle and 2017 cycle





A.10 Main scheme applicants placed through adjustment: 28 days after A level results day

Placed through adjustment: applicants at 28 days after A level results day

Applicant type Status	2009	2010	2011	2012	2013	2014	2015	2016	2017	2018
Main scheme Placed (Adjustment)	20	10	10	30	30	30	30	20	30	30

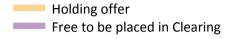
A.11 Main scheme applicants placed through adjustment: 28 days after A level results day

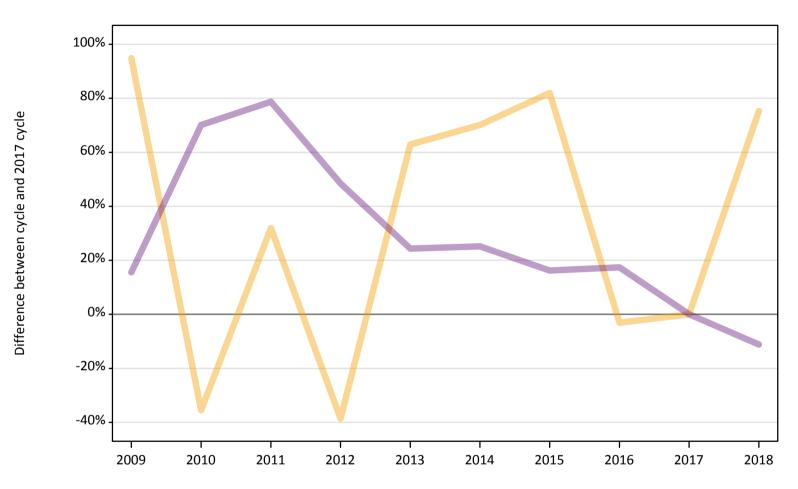
Placed through adjustment: difference between cycle and 2017 cycle

Applicant type Status	2009	2010	2011	2012	2013	2014	2015	2016	2017	2018
Main scheme Placed (Adjustment)	-53%	-59%	-69%	-9%	-19%	0%	-16%	-47%	0%	3%

A.12 Main scheme applicants not currently placed from Wales: 28 days after A level results day

Applicants in unplaced states: difference between cycle and 2017 cycle





A.13 Main scheme applicants not currently placed from Wales: 28 days after A level results day

Applicants in unplaced states: applicants at 28 days after A level results day

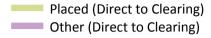
Applicant type	Status	2009	2010	2011	2012	2013	2014	2015	2016	2017	2018
Main scheme	Holding offer	380	130	260	120	320	330	350	190	190	340
	Free to be placed in Clearing	3,740	5,510	5,790	4,810	4,030	4,050	3,760	3,800	3,240	2,880

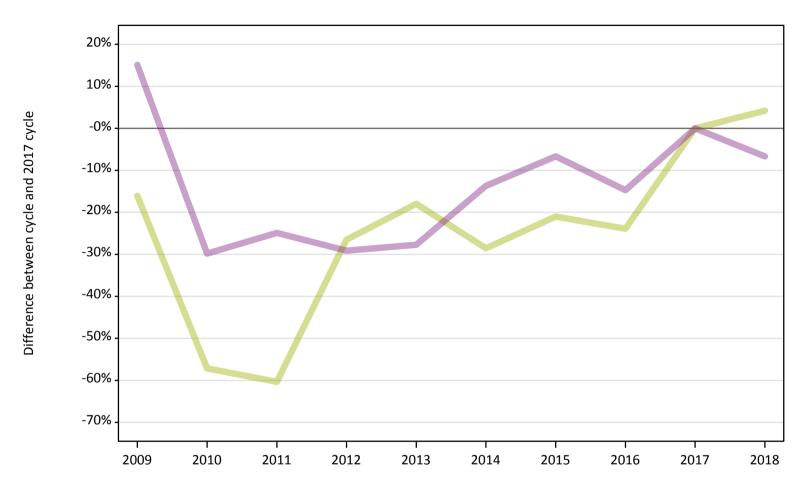
A.14 Main scheme applicants not currently placed from Wales: 28 days after A level results day

Applicants in unplaced states: difference between cycle and 2017 cycle

Applicant type	Status	2009	2010	2011	2012	2013	2014	2015	2016	2017	2018
Main scheme	Holding offer	95%	-36%	32%	-39%	63%	70%	82%	-3%	0%	75%
	Free to be placed in Clearing	16%	70%	79%	49%	24%	25%	16%	17%	0%	-11%

Direct to Clearing: difference between cycle and 2017 cycle





A.16 Direct to Clearing applicants from Wales: 28 days after A level results day

Direct to Clearing 28 days after A level results day

Applicant type Status	2009	2010	2011	2012	2013	2014	2015	2016	2017	2018
Direct to Clearing Placed (Direct to Clearing)	520	270	250	460	510	450	490	470	620	650
Other (Direct to Clearing)	330	200	210	200	210	250	270	240	290	270

A.17 Direct to Clearing applicants from Wales: 28 days after A level results day

Direct to Clearing: difference between cycle and 2017 cycle

Applicant type Status	2009	2010	2011	2012	2013	2014	2015	2016	2017	2018
Direct to Clearing Placed (Direct to Clearing)	-16%	-57%	-60%	-26%	-18%	-29%	-21%	-24%	0%	4%
Other (Direct to Clearing)	15%	-30%	-25%	-29%	-28%	-14%	-7%	-15%	0%	-7%