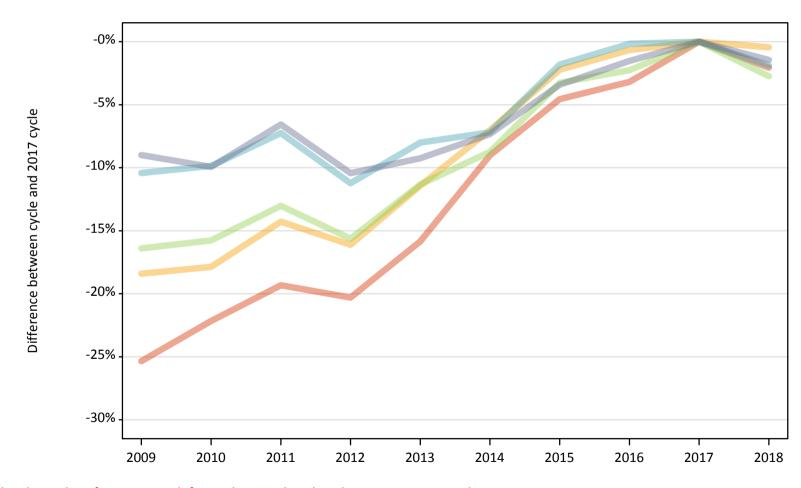




Analysis at 00:05 on Thursday 13 September 2018 (28 days after A level results day)

P.1 Placed 18 year old applicants from England by POLAR3 quintile: 28 days after A level results day Placed 18 year old applicants: change relative to 2017 cycle totals





P.2 Placed 18 year old applicants from England by POLAR3 quintile: 28 days after A level results day

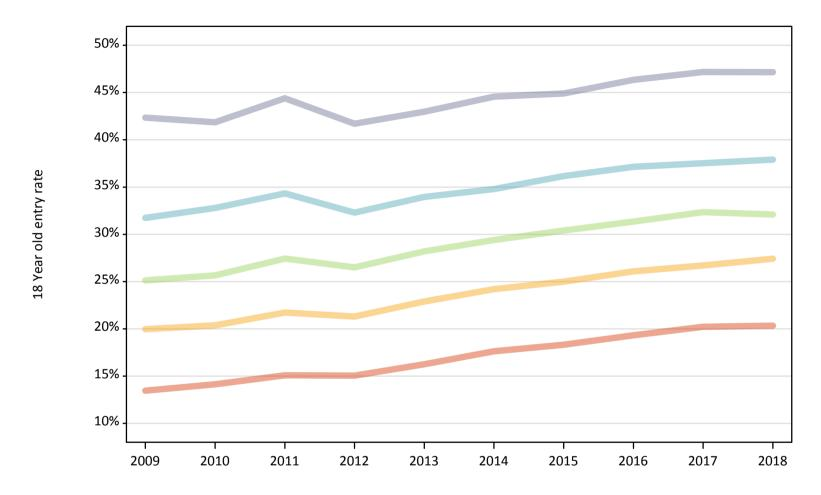
Applicant Status	POLAR3	2009	2010	2011	2012	2013	2014	2015	2016	2017	2018
Placed	Quintile 1	17,480	18,230	18,890	18,660	19,700	21,300	22,340	22,670	23,410	22,930
	Quintile 2	26,230	26,410	27,560	26,970	28,480	29,890	31,440	31,940	32,150	32,010
	Quintile 3	34,580	34,850	35,980	34,900	36,680	37,760	40,020	40,440	41,370	40,230
	Quintile 4	42,410	42,670	43,910	42,020	43,550	43,940	46,480	47,260	47,340	46,450
	Quintile 5	57,350	56,760	58,880	56,450	57,190	58,400	60,870	62,060	63,020	62,110

P.3 Placed 18 year old applicants from England by POLAR3 quintile: 28 days after A level results day

Placed 18 year old applicants: change relative to 2017 cycle totals

A	Applicant Status	POLAR3	2009	2010	2011	2012	2013	2014	2015	2016	2017	2018
F	Placed	Quintile 1	-25%	-22%	-19%	-20%	-16%	-9%	-5%	-3%	0%	-2%
		Quintile 2	-18%	-18%	-14%	-16%	-11%	-7%	-2%	-1%	0%	-0%
		Quintile 3	-16%	-16%	-13%	-16%	-11%	-9%	-3%	-2%	0%	-3%
		Quintile 4	-10%	-10%	-7%	-11%	-8%	-7%	-2%	-0%	0%	-2%
		Quintile 5	-9%	-10%	-7%	-10%	-9%	-7%	-3%	-2%	0%	-1%





P.5 Placed 18 year old applicants from England by POLAR3 quintile: 28 days after A level results day

Placed 18 year old applicants: entry rate

Applicant Status	POLAR3	2009	2010	2011	2012	2013	2014	2015	2016	2017	2018
Placed	Quintile 1	13.5%	14.1%	15.1%	15.0%	16.2%	17.6%	18.3%	19.3%	20.2%	20.3%
	Quintile 2	20.0%	20.4%	21.7%	21.3%	22.9%	24.2%	25.0%	26.1%	26.7%	27.4%
	Quintile 3	25.1%	25.7%	27.4%	26.5%	28.2%	29.4%	30.4%	31.3%	32.3%	32.1%
	Quintile 4	31.7%	32.8%	34.3%	32.3%	34.0%	34.8%	36.2%	37.2%	37.5%	37.9%
	Quintile 5	42.3%	41.9%	44.4%	41.7%	43.0%	44.6%	44.9%	46.3%	47.2%	47.2%

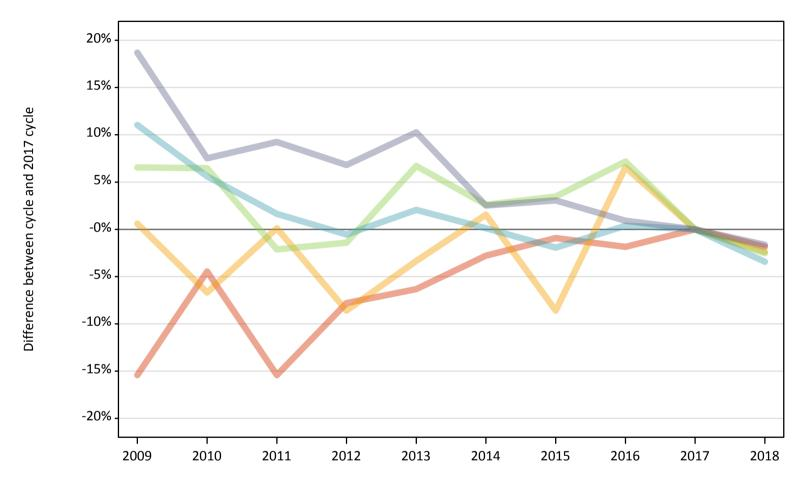
P.6 Placed 18 year old applicants from England by POLAR3 quintile: 28 days after A level results day

Applicant Status	POLAR3	2009	2010	2011	2012	2013	2014	2015	2016	2017	2018
Placed	Quintile 1	100	100	100	100	100	100	100	100	100	100
	Quintile 2	148	144	144	142	141	137	136	135	132	135
	Quintile 3	187	182	182	176	174	167	166	162	160	158
	Quintile 4	236	232	228	215	209	197	197	192	186	186
	Quintile 5	315	296	294	277	265	253	245	240	233	232

P.7 Placed 18 year old applicants from Northern Ireland by POLAR3 quintile: 28 days after A level results day

Placed 18 year old applicants: change relative to 2017 cycle totals





P.8 Placed 18 year old applicants from Northern Ireland by POLAR3 quintile: 28 days after A level results day

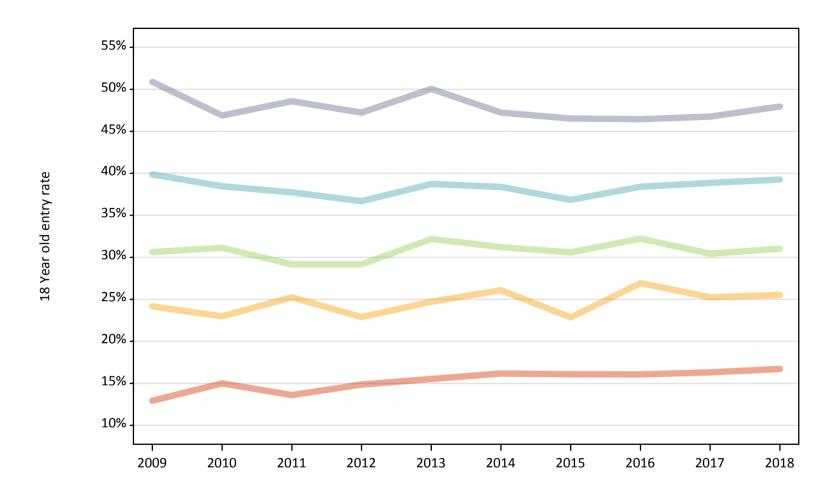
Applicant Status	POLAR3	2009	2010	2011	2012	2013	2014	2015	2016	2017	2018
Placed	Quintile 1	460	510	460	500	500	520	530	530	540	530
	Quintile 2	840	780	840	770	810	850	770	890	840	820
	Quintile 3	1,350	1,350	1,240	1,250	1,350	1,300	1,310	1,360	1,270	1,240
	Quintile 4	2,860	2,720	2,610	2,560	2,630	2,580	2,520	2,580	2,570	2,480
	Quintile 5	3,770	3,420	3,470	3,390	3,500	3,260	3,280	3,210	3,180	3,130

P.9 Placed 18 year old applicants from Northern Ireland by POLAR3 quintile: 28 days after A level results day

Placed 18 year old applicants: change relative to 2017 cycle totals

Applicant Status	POLAR3	2009	2010	2011	2012	2013	2014	2015	2016	2017	2018
Placed	Quintile 1	-15%	-4%	-15%	-8%	-6%	-3%	-1%	-2%	0%	-2%
	Quintile 2	1%	-7%	0%	-9%	-3%	2%	-9%	7%	0%	-2%
	Quintile 3	7%	6%	-2%	-1%	7%	3%	3%	7%	0%	-3%
	Quintile 4	11%	6%	2%	-1%	2%	0%	-2%	0%	0%	-3%
	Quintile 5	19%	8%	9%	7%	10%	3%	3%	1%	0%	-2%





P.11 Placed 18 year old applicants from Northern Ireland by POLAR3 quintile: 28 days after A level results day

Placed 18 year old applicants: entry rate

Applicant Status	POLAR3	2009	2010	2011	2012	2013	2014	2015	2016	2017	2018
Placed	Quintile 1	12.9%	15.0%	13.6%	14.9%	15.5%	16.2%	16.1%	16.1%	16.3%	16.7%
	Quintile 2	24.2%	23.0%	25.2%	22.9%	24.7%	26.1%	22.9%	26.9%	25.3%	25.5%
	Quintile 3	30.6%	31.1%	29.2%	29.2%	32.2%	31.2%	30.6%	32.2%	30.4%	31.0%
	Quintile 4	39.9%	38.5%	37.7%	36.7%	38.7%	38.4%	36.8%	38.4%	38.9%	39.3%
	Quintile 5	50.9%	46.9%	48.6%	47.2%	50.0%	47.2%	46.5%	46.4%	46.7%	47.9%

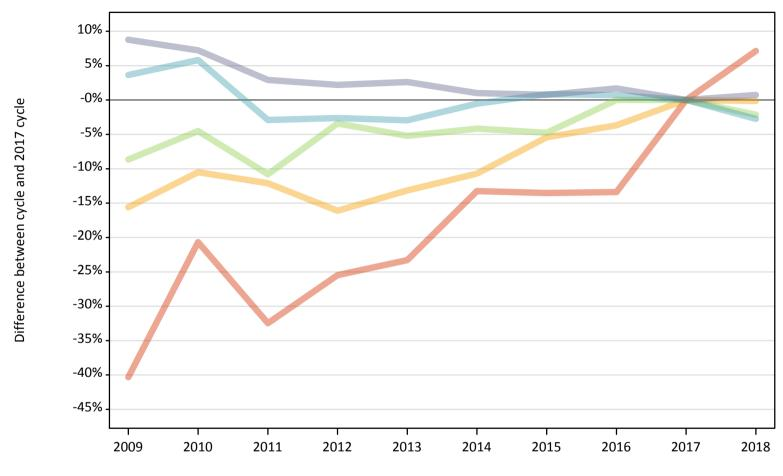
P.12 Placed 18 year old applicants from Northern Ireland by POLAR3 quintile: 28 days after A level results day

Applicant Status	POLAR3	2009	2010	2011	2012	2013	2014	2015	2016	2017	2018
Placed	Quintile 1	100	100	100	100	100	100	100	100	100	100
	Quintile 2	187	153	186	154	159	161	142	168	155	153
	Quintile 3	237	208	214	196	208	193	190	201	187	186
	Quintile 4	308	257	277	247	250	237	229	239	238	235
	Quintile 5	393	313	357	318	323	292	289	289	286	287

P.13 Placed 18 year old applicants from Scotland by POLAR3 quintile: 28 days after A level results day

Placed 18 year old applicants: change relative to 2017 cycle totals





P.14 Placed 18 year old applicants from Scotland by POLAR3 quintile: 28 days after A level results day

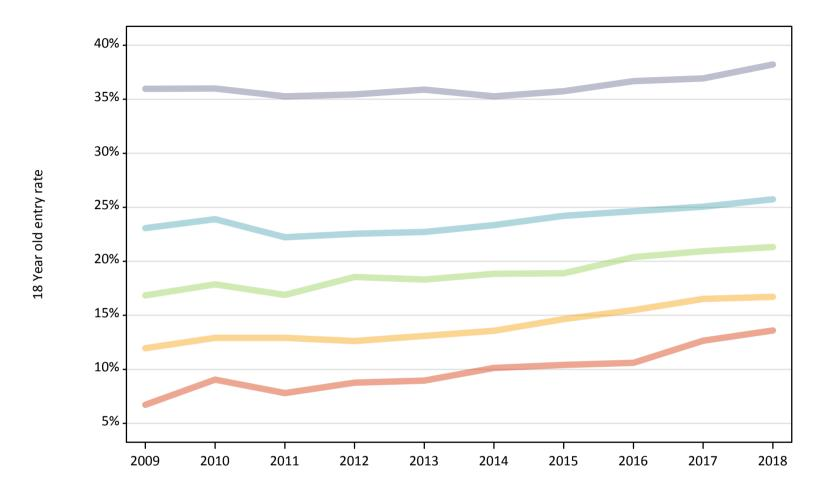
Applicant Status	POLAR3	2009	2010	2011	2012	2013	2014	2015	2016	2017	2018
Placed	Quintile 1	410	550	460	510	530	600	590	600	690	740
	Quintile 2	1,310	1,390	1,360	1,300	1,350	1,390	1,470	1,500	1,550	1,550
	Quintile 3	2,090	2,190	2,040	2,210	2,170	2,190	2,180	2,290	2,290	2,240
	Quintile 4	3,530	3,600	3,300	3,310	3,300	3,380	3,430	3,430	3,400	3,310
	Quintile 5	7,240	7,130	6,850	6,800	6,830	6,720	6,700	6,770	6,650	6,700

P.15 Placed 18 year old applicants from Scotland by POLAR3 quintile: 28 days after A level results day

Placed 18 year old applicants: change relative to 2017 cycle totals

Applicant Status	POLAR3	2009	2010	2011	2012	2013	2014	2015	2016	2017	2018
Placed	Quintile 1	-40%	-21%	-32%	-25%	-23%	-13%	-14%	-13%	0%	7%
	Quintile 2	-16%	-11%	-12%	-16%	-13%	-11%	-5%	-4%	0%	-0%
	Quintile 3	-9%	-5%	-11%	-3%	-5%	-4%	-5%	0%	0%	-2%
	Quintile 4	4%	6%	-3%	-3%	-3%	-1%	1%	1%	0%	-3%
	Quintile 5	9%	7%	3%	2%	3%	1%	1%	2%	0%	1%





P.17 Placed 18 year old applicants from Scotland by POLAR3 quintile: 28 days after A level results day

Placed 18 year old applicants: entry rate


Applicant Status	POLAR3	2009	2010	2011	2012	2013	2014	2015	2016	2017	2018
Placed	Quintile 1	6.7%	9.0%	7.8%	8.8%	9.0%	10.1%	10.4%	10.6%	12.7%	13.6%
	Quintile 2	12.0%	12.9%	12.9%	12.6%	13.1%	13.6%	14.7%	15.5%	16.5%	16.7%
	Quintile 3	16.8%	17.9%	16.9%	18.5%	18.3%	18.8%	18.9%	20.4%	20.9%	21.3%
	Quintile 4	23.1%	23.9%	22.2%	22.6%	22.7%	23.3%	24.2%	24.6%	25.1%	25.7%
	Quintile 5	36.0%	36.0%	35.3%	35.4%	35.9%	35.3%	35.8%	36.7%	36.9%	38.2%

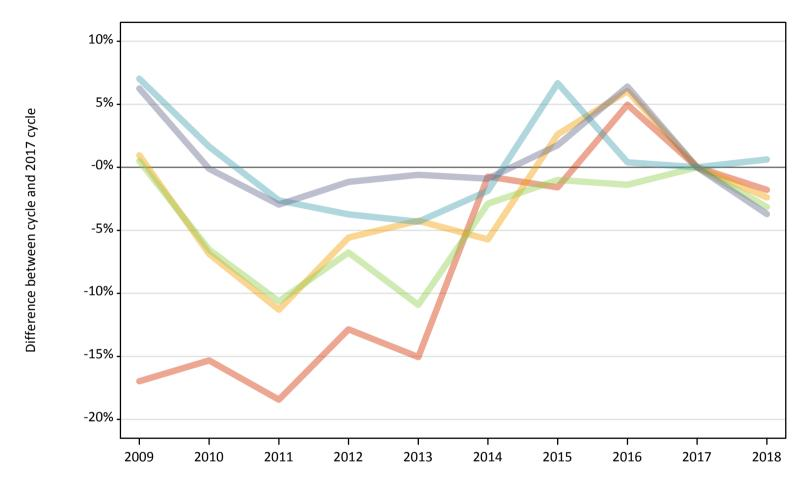
P.18 Placed 18 year old applicants from Scotland by POLAR3 quintile: 28 days after A level results day

Applicant Status	POLAR3	2009	2010	2011	2012	2013	2014	2015	2016	2017	2018
Placed	Quintile 1	100	100	100	100	100	100	100	100	100	100
	Quintile 2	178	143	166	144	146	134	141	146	131	123
	Quintile 3	250	198	216	211	205	186	181	192	166	157
	Quintile 4	343	264	285	257	254	231	233	232	198	189
	Quintile 5	535	398	452	404	401	348	344	346	292	281

P.19 Placed 18 year old applicants from Wales by POLAR3 quintile: 28 days after A level results day

Placed 18 year old applicants: change relative to 2017 cycle totals





P.20 Placed 18 year old applicants from Wales by POLAR3 quintile: 28 days after A level results day

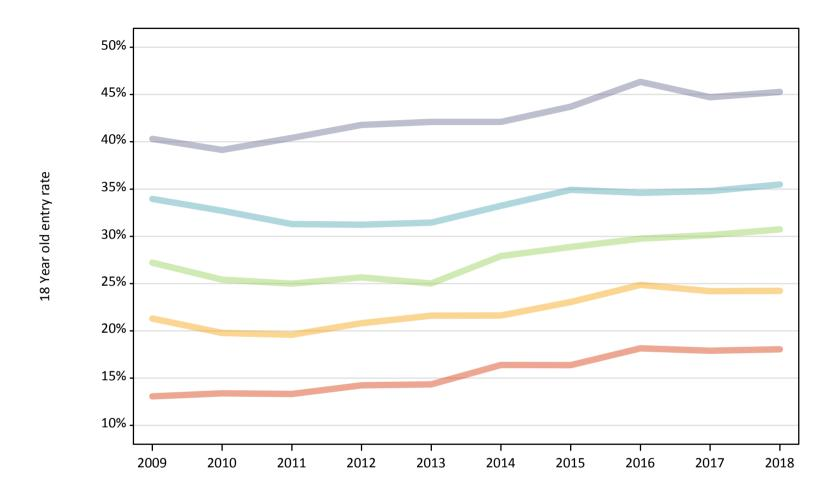
Applicant Status	POLAR3	2009	2010	2011	2012	2013	2014	2015	2016	2017	2018
Placed	Quintile 1	1,250	1,280	1,230	1,310	1,280	1,500	1,480	1,580	1,510	1,480
	Quintile 2	2,120	1,950	1,860	1,980	2,010	1,980	2,150	2,220	2,100	2,050
	Quintile 3	1,820	1,690	1,610	1,680	1,610	1,750	1,790	1,780	1,810	1,750
	Quintile 4	2,410	2,290	2,190	2,170	2,150	2,210	2,400	2,260	2,250	2,260
	Quintile 5	2,840	2,670	2,590	2,640	2,660	2,650	2,720	2,840	2,670	2,570

P.21 Placed 18 year old applicants from Wales by POLAR3 quintile: 28 days after A level results day

Placed 18 year old applicants: change relative to 2017 cycle totals

A	Applicant Status	POLAR3	2009	2010	2011	2012	2013	2014	2015	2016	2017	2018
P	Placed	Quintile 1	-17%	-15%	-18%	-13%	-15%	-1%	-2%	5%	0%	-2%
		Quintile 2	1%	-7%	-11%	-6%	-4%	-6%	3%	6%	0%	-2%
		Quintile 3	0%	-7%	-11%	-7%	-11%	-3%	-1%	-1%	0%	-3%
		Quintile 4	7%	2%	-3%	-4%	-4%	-2%	7%	0%	0%	1%
		Quintile 5	6%	-0%	-3%	-1%	-1%	-1%	2%	6%	0%	-4%





P.23 Placed 18 year old applicants from Wales by POLAR3 quintile: 28 days after A level results day

Placed 18 year old applicants: entry rate

Applicant Status	POLAR3	2009	2010	2011	2012	2013	2014	2015	2016	2017	2018
Placed	Quintile 1	13.1%	13.4%	13.3%	14.2%	14.3%	16.4%	16.4%	18.2%	17.9%	18.0%
	Quintile 2	21.3%	19.8%	19.6%	20.8%	21.6%	21.6%	23.0%	24.9%	24.2%	24.2%
	Quintile 3	27.2%	25.4%	25.0%	25.7%	25.0%	27.9%	28.9%	29.8%	30.1%	30.7%
	Quintile 4	34.0%	32.7%	31.3%	31.2%	31.5%	33.2%	34.9%	34.6%	34.8%	35.5%
	Quintile 5	40.3%	39.1%	40.4%	41.8%	42.1%	42.1%	43.7%	46.3%	44.7%	45.3%

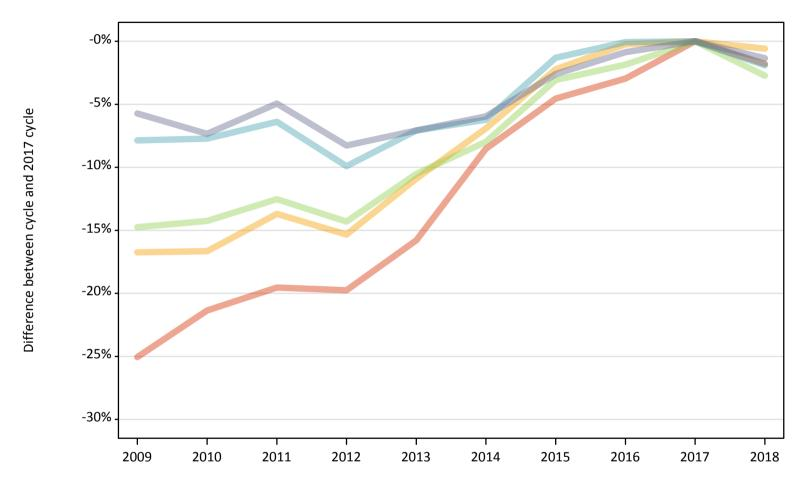
P.24 Placed 18 year old applicants from Wales by POLAR3 quintile: 28 days after A level results day

Applicant Status	POLAR3	2009	2010	2011	2012	2013	2014	2015	2016	2017	2018
Placed	Quintile 1	100	100	100	100	100	100	100	100	100	100
	Quintile 2	163	148	147	146	151	132	141	137	135	134
	Quintile 3	208	190	188	180	174	170	176	164	168	170
	Quintile 4	260	244	235	219	219	203	213	191	194	197
	Quintile 5	308	292	303	293	294	257	267	255	250	251

P.25 Placed 18 year old applicants from the UK by POLAR3 quintile: 28 days after A level results day

Placed 18 year old applicants: change relative to 2017 cycle totals






P.26 Placed 18 year old applicants from the UK by POLAR3 quintile: 28 days after A level results day

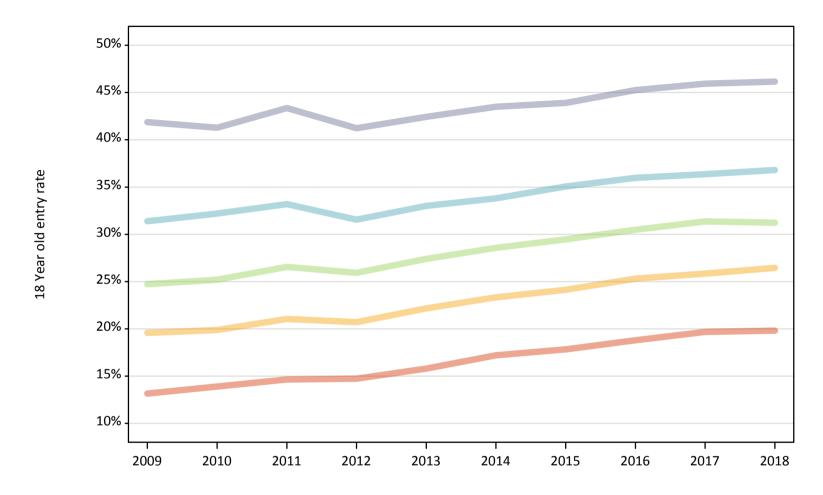
Applicant Status	POLAR3	2009	2010	2011	2012	2013	2014	2015	2016	2017	2018
Placed	Quintile 1	19,600	20,560	21,040	20,980	22,020	23,920	24,960	25,370	26,150	25,680
	Quintile 2	30,500	30,530	31,620	31,020	32,640	34,110	35,820	36,550	36,640	36,420
	Quintile 3	39,840	40,070	40,880	40,050	41,810	43,000	45,300	45,860	46,730	45,460
	Quintile 4	51,200	51,270	52,010	50,060	51,630	52,110	54,840	55,530	55,560	54,510
	Quintile 5	71,200	69,980	71,790	69,280	70,180	71,030	73,560	74,870	75,520	74,510

P.27 Placed 18 year old applicants from the UK by POLAR3 quintile: 28 days after A level results day

Placed 18 year old applicants: change relative to 2017 cycle totals

Ар	plicant Status	POLAR3	2009	2010	2011	2012	2013	2014	2015	2016	2017	2018
Pla	iced	Quintile 1	-25%	-21%	-20%	-20%	-16%	-9%	-5%	-3%	0%	-2%
		Quintile 2	-17%	-17%	-14%	-15%	-11%	-7%	-2%	-0%	0%	-1%
		Quintile 3	-15%	-14%	-13%	-14%	-11%	-8%	-3%	-2%	0%	-3%
		Quintile 4	-8%	-8%	-6%	-10%	-7%	-6%	-1%	-0%	0%	-2%
		Quintile 5	-6%	-7%	-5%	-8%	-7%	-6%	-3%	-1%	0%	-1%





P.29 Placed 18 year old applicants from the UK by POLAR3 quintile: 28 days after A level results day

Placed 18 year old applicants: entry rate

Applicant Status	POLAR3	2009	2010	2011	2012	2013	2014	2015	2016	2017	2018
Placed	Quintile 1	13.1%	13.9%	14.6%	14.7%	15.8%	17.2%	17.8%	18.8%	19.7%	19.8%
	Quintile 2	19.6%	19.9%	21.0%	20.7%	22.2%	23.3%	24.1%	25.3%	25.8%	26.5%
	Quintile 3	24.7%	25.2%	26.6%	25.9%	27.4%	28.6%	29.5%	30.5%	31.4%	31.2%
	Quintile 4	31.4%	32.2%	33.2%	31.5%	33.0%	33.8%	35.1%	36.0%	36.4%	36.8%
	Quintile 5	41.9%	41.3%	43.4%	41.2%	42.4%	43.5%	43.9%	45.3%	45.9%	46.2%

P.30 Placed 18 year old applicants from the UK by POLAR3 quintile: 28 days after A level results day

Applicant Status	POLAR3	2009	2010	2011	2012	2013	2014	2015	2016	2017	2018
Placed	Quintile 1	100	100	100	100	100	100	100	100	100	100
	Quintile 2	149	143	144	141	140	136	135	135	131	133
	Quintile 3	188	181	181	176	173	166	165	162	159	158
	Quintile 4	239	232	227	214	209	197	197	191	185	186
	Quintile 5	319	297	296	280	269	253	246	241	234	233