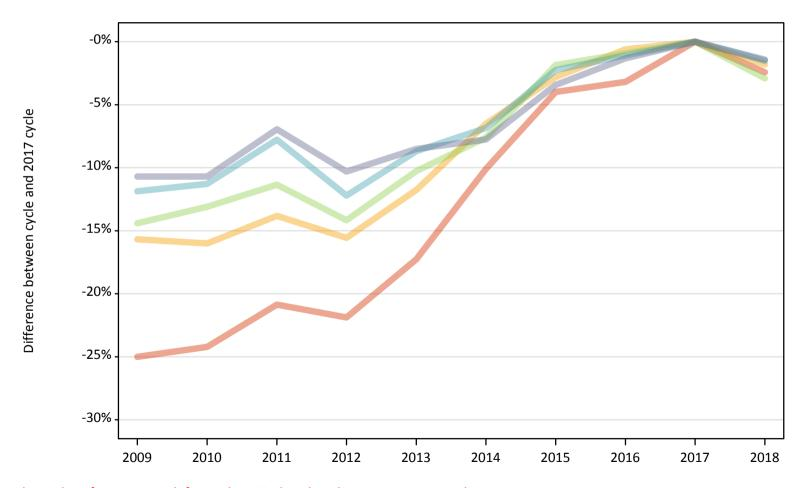
Daily Clearing Analysis: POLAR4



Analysis at 00:05 on Thursday 13 September 2018 (28 days after A level results day)

P.1 Placed 18 year old applicants from England by POLAR4 quintile: 28 days after A level results day Placed 18 year old applicants: change relative to 2017 cycle totals





P.2 Placed 18 year old applicants from England by POLAR4 quintile: 28 days after A level results day

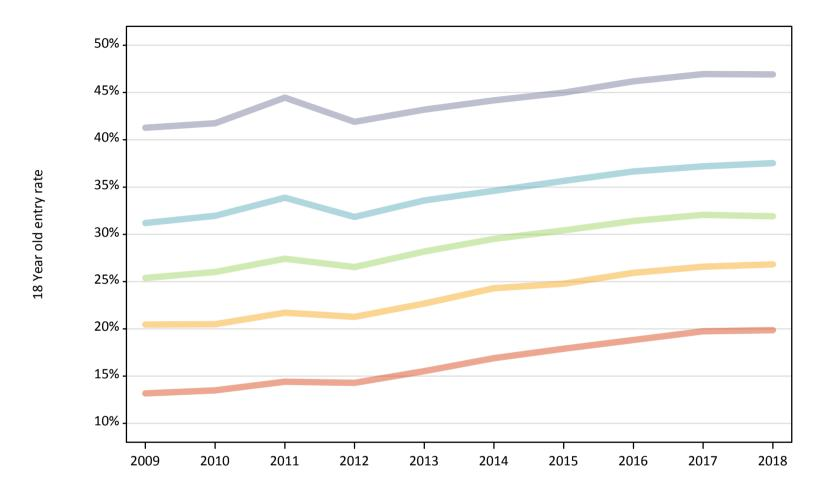
Applicant Status	POLAR4	2009	2010	2011	2012	2013	2014	2015	2016	2017	2018
Placed	Quintile 1	17,080	17,260	18,030	17,790	18,850	20,480	21,870	22,050	22,780	22,230
	Quintile 2	26,490	26,390	27,070	26,520	27,720	29,370	30,530	31,220	31,410	30,850
	Quintile 3	33,160	33,670	34,350	33,250	34,770	35,800	38,030	38,390	38,740	37,620
	Quintile 4	41,650	41,930	43,580	41,490	43,150	44,020	46,200	46,740	47,260	46,540
	Quintile 5	59,670	59,670	62,180	59,940	61,130	61,630	64,530	65,940	66,820	65,870

P.3 Placed 18 year old applicants from England by POLAR4 quintile: 28 days after A level results day

Placed 18 year old applicants: change relative to 2017 cycle totals

1	Applicant Status	POLAR4	2009	2010	2011	2012	2013	2014	2015	2016	2017	2018
I	Placed	Quintile 1	-25%	-24%	-21%	-22%	-17%	-10%	-4%	-3%	0%	-2%
		Quintile 2	-16%	-16%	-14%	-16%	-12%	-7%	-3%	-1%	0%	-2%
		Quintile 3	-14%	-13%	-11%	-14%	-10%	-8%	-2%	-1%	0%	-3%
		Quintile 4	-12%	-11%	-8%	-12%	-9%	-7%	-2%	-1%	0%	-2%
		Quintile 5	-11%	-11%	-7%	-10%	-9%	-8%	-3%	-1%	0%	-1%





P.5 Placed 18 year old applicants from England by POLAR4 quintile: 28 days after A level results day

Placed 18 year old applicants: entry rate

Applicant Status	POLAR4	2009	2010	2011	2012	2013	2014	2015	2016	2017	2018
Placed	Quintile 1	13.2%	13.5%	14.4%	14.3%	15.5%	16.9%	17.9%	18.8%	19.7%	19.9%
	Quintile 2	20.4%	20.5%	21.7%	21.3%	22.7%	24.3%	24.8%	25.9%	26.6%	26.8%
	Quintile 3	25.4%	26.0%	27.4%	26.5%	28.2%	29.5%	30.4%	31.4%	32.1%	31.9%
	Quintile 4	31.2%	32.0%	33.9%	31.8%	33.6%	34.6%	35.6%	36.6%	37.2%	37.5%
	Quintile 5	41.3%	41.8%	44.5%	41.9%	43.2%	44.2%	45.0%	46.2%	47.0%	46.9%

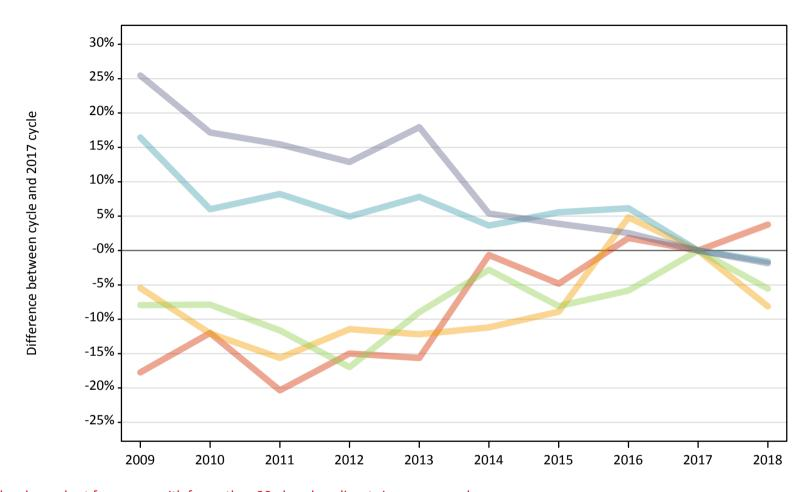
P.6 Placed 18 year old applicants from England by POLAR4 quintile: 28 days after A level results day

Applicant Status	POLAR4	2009	2010	2011	2012	2013	2014	2015	2016	2017	2018
Placed	Quintile 1	100	100	100	100	100	100	100	100	100	100
	Quintile 2	155	152	151	149	146	144	138	138	135	135
	Quintile 3	193	193	190	186	182	175	170	167	162	161
	Quintile 4	237	237	235	223	216	205	199	195	188	189
	Quintile 5	314	309	309	293	278	261	251	245	238	236

P.7 Placed 18 year old applicants from Northern Ireland by POLAR4 quintile: 28 days after A level results day

Placed 18 year old applicants: change relative to 2017 cycle totals






P.8 Placed 18 year old applicants from Northern Ireland by POLAR4 quintile: 28 days after A level results day

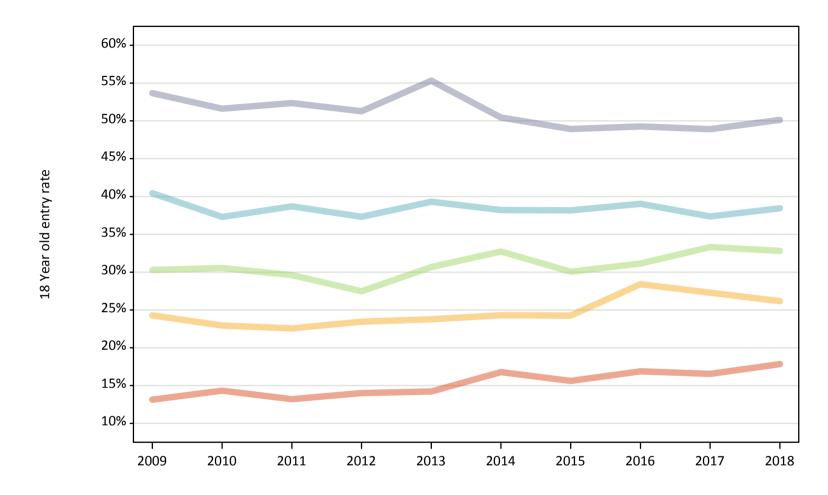
Applicant Status	POLAR4	2009	2010	2011	2012	2013	2014	2015	2016	2017	2018
Placed	Quintile 1	630	680	610	650	650	760	730	780	770	800
	Quintile 2	740	690	660	700	690	700	720	830	790	720
	Quintile 3	1,350	1,350	1,290	1,210	1,330	1,420	1,340	1,380	1,460	1,380
	Quintile 4	2,410	2,190	2,240	2,170	2,230	2,140	2,180	2,190	2,070	2,030
	Quintile 5	4,150	3,880	3,820	3,730	3,900	3,490	3,440	3,390	3,310	3,250

P.9 Placed 18 year old applicants from Northern Ireland by POLAR4 quintile: 28 days after A level results day

Placed 18 year old applicants: change relative to 2017 cycle totals

Applicant Statu	us POLAR4	2009	2010	2011	2012	2013	2014	2015	2016	2017	2018
Placed	Quintile 1	-18%	-12%	-20%	-15%	-16%	-1%	-5%	2%	0%	4%
	Quintile 2	-5%	-12%	-16%	-11%	-12%	-11%	-9%	5%	0%	-8%
	Quintile 3	-8%	-8%	-12%	-17%	-9%	-3%	-8%	-6%	0%	-6%
	Quintile 4	16%	6%	8%	5%	8%	4%	6%	6%	0%	-2%
	Quintile 5	25%	17%	15%	13%	18%	5%	4%	3%	0%	-2%





P.11 Placed 18 year old applicants from Northern Ireland by POLAR4 quintile: 28 days after A level results day

Placed 18 year old applicants: entry rate


Applicant Status	POLAR4	2009	2010	2011	2012	2013	2014	2015	2016	2017	2018
Placed	Quintile 1	13.1%	14.3%	13.2%	14.0%	14.2%	16.8%	15.6%	16.9%	16.5%	17.8%
	Quintile 2	24.3%	22.9%	22.6%	23.4%	23.8%	24.3%	24.3%	28.4%	27.3%	26.2%
	Quintile 3	30.3%	30.5%	29.6%	27.5%	30.7%	32.7%	30.1%	31.1%	33.3%	32.8%
	Quintile 4	40.4%	37.3%	38.7%	37.3%	39.3%	38.2%	38.2%	39.0%	37.4%	38.4%
	Quintile 5	53.7%	51.6%	52.4%	51.3%	55.3%	50.5%	48.9%	49.3%	48.9%	50.1%

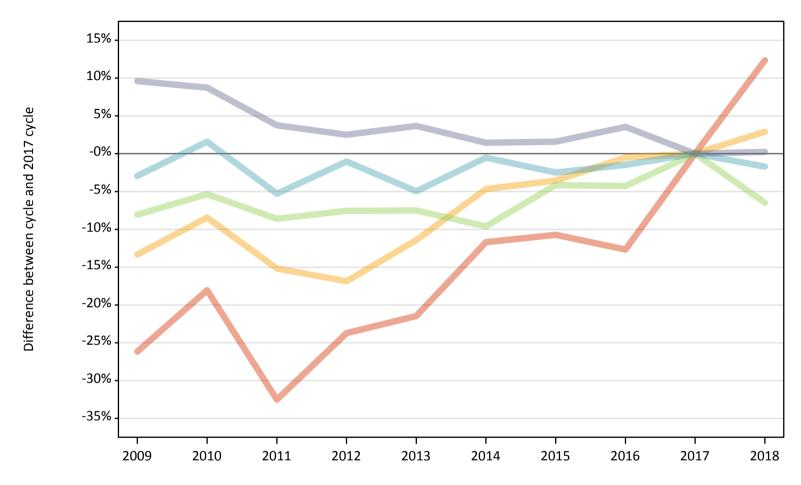
P.12 Placed 18 year old applicants from Northern Ireland by POLAR4 quintile: 28 days after A level results day

Applicant Status	POLAR4	2009	2010	2011	2012	2013	2014	2015	2016	2017	2018
Placed	Quintile 1	100	100	100	100	100	100	100	100	100	100
	Quintile 2	185	160	171	167	167	145	155	168	165	147
	Quintile 3	231	213	224	196	216	195	192	184	201	184
	Quintile 4	308	260	293	266	277	228	244	231	226	215
	Quintile 5	409	360	397	366	389	301	313	292	296	281

P.13 Placed 18 year old applicants from Scotland by POLAR4 quintile: 28 days after A level results day

Placed 18 year old applicants: change relative to 2017 cycle totals






P.14 Placed 18 year old applicants from Scotland by POLAR4 quintile: 28 days after A level results day

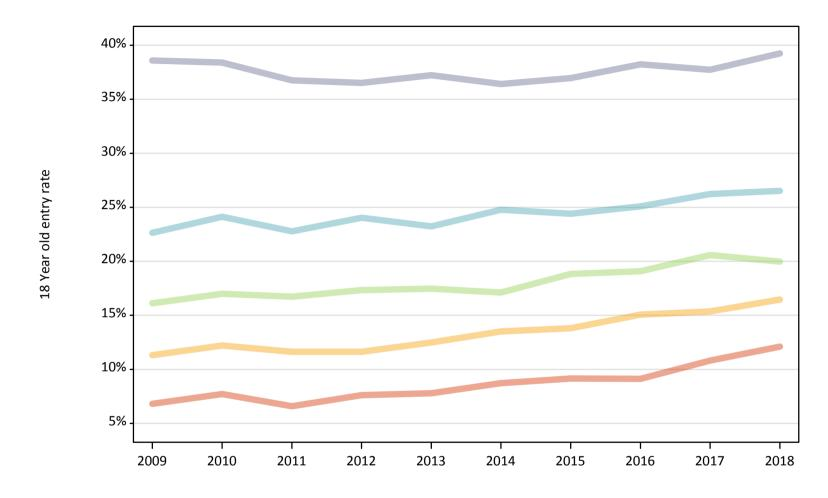
Applicant Status	POLAR4	2009	2010	2011	2012	2013	2014	2015	2016	2017	2018
Placed	Quintile 1	450	500	420	470	480	540	550	540	620	690
	Quintile 2	1,220	1,290	1,200	1,170	1,250	1,340	1,360	1,400	1,410	1,450
	Quintile 3	2,200	2,270	2,190	2,210	2,220	2,170	2,300	2,290	2,400	2,240
	Quintile 4	3,300	3,450	3,220	3,370	3,230	3,380	3,320	3,350	3,400	3,340
	Quintile 5	7,390	7,340	7,000	6,920	6,990	6,840	6,850	6,990	6,750	6,760

P.15 Placed 18 year old applicants from Scotland by POLAR4 quintile: 28 days after A level results day

Placed 18 year old applicants: change relative to 2017 cycle totals

Applicant Status	POLAR4	2009	2010	2011	2012	2013	2014	2015	2016	2017	2018
Placed	Quintile 1	-26%	-18%	-33%	-24%	-21%	-12%	-11%	-13%	0%	12%
	Quintile 2	-13%	-8%	-15%	-17%	-11%	-5%	-4%	-0%	0%	3%
	Quintile 3	-8%	-5%	-9%	-8%	-8%	-10%	-4%	-4%	0%	-6%
	Quintile 4	-3%	2%	-5%	-1%	-5%	-1%	-3%	-1%	0%	-2%
	Quintile 5	10%	9%	4%	3%	4%	1%	2%	4%	0%	0%





P.17 Placed 18 year old applicants from Scotland by POLAR4 quintile: 28 days after A level results day

Placed 18 year old applicants: entry rate

Applicant Status	POLAR4	2009	2010	2011	2012	2013	2014	2015	2016	2017	2018
Placed	Quintile 1	6.8%	7.7%	6.6%	7.6%	7.8%	8.7%	9.1%	9.1%	10.8%	12.1%
	Quintile 2	11.3%	12.2%	11.6%	11.6%	12.5%	13.5%	13.8%	15.1%	15.4%	16.5%
	Quintile 3	16.1%	17.0%	16.7%	17.3%	17.5%	17.1%	18.8%	19.1%	20.6%	20.0%
	Quintile 4	22.6%	24.1%	22.8%	24.0%	23.2%	24.8%	24.4%	25.1%	26.2%	26.5%
	Quintile 5	38.6%	38.4%	36.8%	36.5%	37.2%	36.4%	37.0%	38.2%	37.7%	39.2%

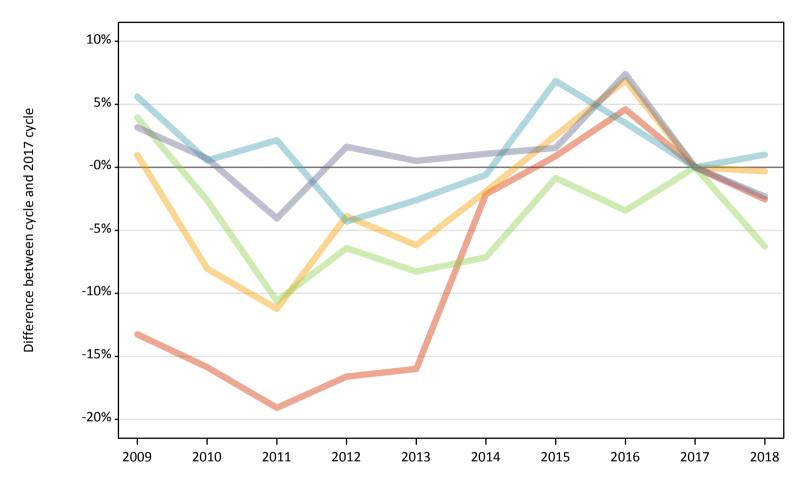
P.18 Placed 18 year old applicants from Scotland by POLAR4 quintile: 28 days after A level results day

Applicant Status	POLAR4	2009	2010	2011	2012	2013	2014	2015	2016	2017	2018
Placed	Quintile 1	100	100	100	100	100	100	100	100	100	100
	Quintile 2	166	158	177	153	160	155	151	165	142	136
	Quintile 3	237	220	254	228	224	196	206	209	190	165
	Quintile 4	333	313	346	316	298	284	267	275	243	219
	Quintile 5	567	498	558	480	478	418	404	420	349	324

P.19 Placed 18 year old applicants from Wales by POLAR4 quintile: 28 days after A level results day

Placed 18 year old applicants: change relative to 2017 cycle totals





P.20 Placed 18 year old applicants from Wales by POLAR4 quintile: 28 days after A level results day

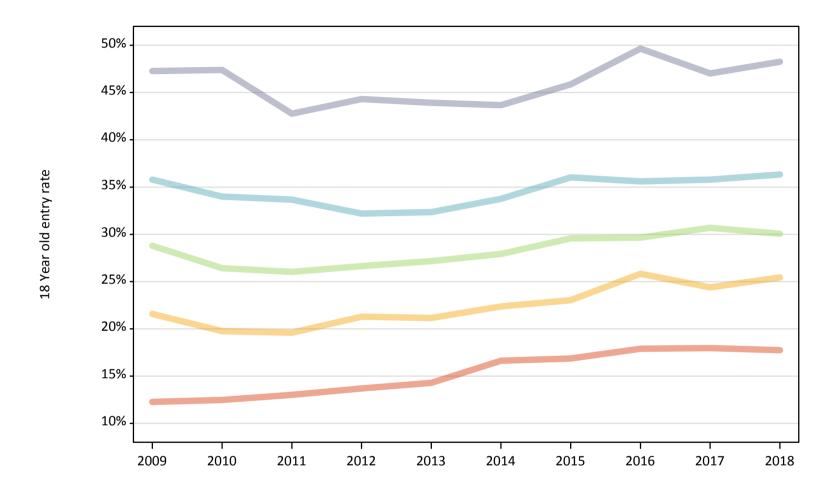
Applicant Status	POLAR4	2009	2010	2011	2012	2013	2014	2015	2016	2017	2018
Placed	Quintile 1	1,260	1,230	1,180	1,220	1,220	1,430	1,470	1,520	1,460	1,420
	Quintile 2	2,260	2,060	1,990	2,150	2,100	2,190	2,290	2,390	2,240	2,230
	Quintile 3	2,580	2,420	2,220	2,320	2,280	2,300	2,460	2,400	2,480	2,320
	Quintile 4	2,110	2,010	2,040	1,910	1,950	1,990	2,140	2,070	2,000	2,020
	Quintile 5	2,220	2,170	2,060	2,190	2,160	2,170	2,180	2,310	2,150	2,100

P.21 Placed 18 year old applicants from Wales by POLAR4 quintile: 28 days after A level results day

Placed 18 year old applicants: change relative to 2017 cycle totals

,	Applicant Status	POLAR4	2009	2010	2011	2012	2013	2014	2015	2016	2017	2018
ı	Placed	Quintile 1	-13%	-16%	-19%	-17%	-16%	-2%	1%	5%	0%	-3%
		Quintile 2	1%	-8%	-11%	-4%	-6%	-2%	3%	7%	0%	-0%
		Quintile 3	4%	-3%	-11%	-6%	-8%	-7%	-1%	-3%	0%	-6%
		Quintile 4	6%	1%	2%	-4%	-3%	-1%	7%	4%	0%	1%
		Quintile 5	3%	1%	-4%	2%	1%	1%	2%	7%	0%	-2%





P.23 Placed 18 year old applicants from Wales by POLAR4 quintile: 28 days after A level results day

Placed 18 year old applicants: entry rate

Applicant Status	POLAR4	2009	2010	2011	2012	2013	2014	2015	2016	2017	2018
Placed	Quintile 1	12.3%	12.5%	13.0%	13.7%	14.3%	16.6%	16.9%	17.9%	18.0%	17.7%
	Quintile 2	21.6%	19.8%	19.6%	21.3%	21.1%	22.4%	23.0%	25.8%	24.4%	25.4%
	Quintile 3	28.8%	26.4%	26.0%	26.6%	27.2%	27.9%	29.6%	29.6%	30.7%	30.1%
	Quintile 4	35.8%	34.0%	33.7%	32.2%	32.3%	33.8%	36.0%	35.6%	35.8%	36.3%
	Quintile 5	47.3%	47.4%	42.8%	44.3%	43.9%	43.7%	45.9%	49.6%	47.0%	48.3%

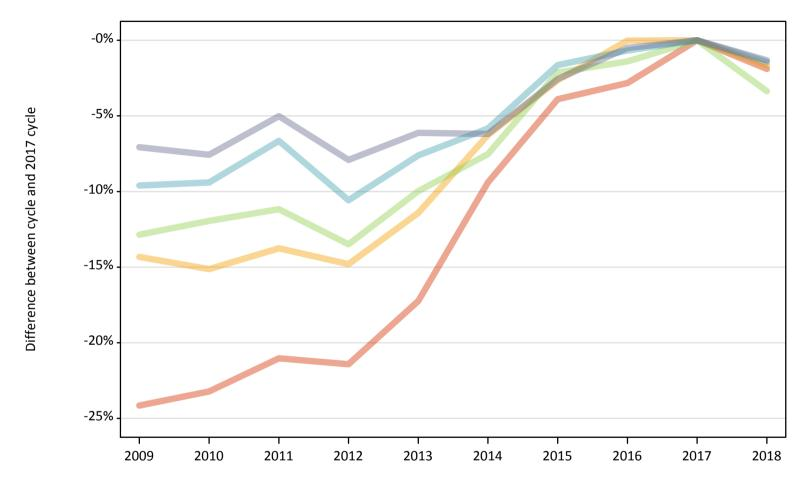
P.24 Placed 18 year old applicants from Wales by POLAR4 quintile: 28 days after A level results day

Applicant Status	POLAR4	2009	2010	2011	2012	2013	2014	2015	2016	2017	2018
Placed	Quintile 1	100	100	100	100	100	100	100	100	100	100
	Quintile 2	176	159	150	156	148	135	137	144	136	143
	Quintile 3	235	212	200	195	190	168	175	166	171	169
	Quintile 4	292	273	259	235	226	203	214	199	199	205
	Quintile 5	385	380	329	324	307	263	272	277	262	272

P.25 Placed 18 year old applicants from the UK by POLAR4 quintile: 28 days after A level results day

Placed 18 year old applicants: change relative to 2017 cycle totals






P.26 Placed 18 year old applicants from the UK by POLAR4 quintile: 28 days after A level results day

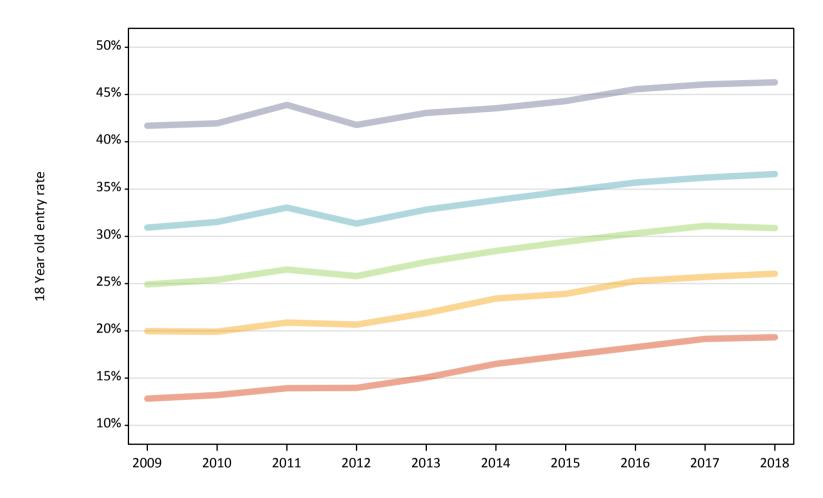
Applicant Status	POLAR4	2009	2010	2011	2012	2013	2014	2015	2016	2017	2018
Placed	Quintile 1	19,430	19,670	20,230	20,130	21,200	23,210	24,620	24,890	25,620	25,130
	Quintile 2	30,710	30,430	30,920	30,540	31,760	33,600	34,900	35,840	35,850	35,250
	Quintile 3	39,290	39,700	40,050	39,000	40,590	41,690	44,120	44,450	45,080	43,560
	Quintile 4	49,470	49,580	51,080	48,930	50,550	51,530	53,830	54,350	54,720	53,940
	Quintile 5	73,430	73,050	75,060	72,770	74,190	74,130	77,000	78,630	79,030	77,980

P.27 Placed 18 year old applicants from the UK by POLAR4 quintile: 28 days after A level results day

Placed 18 year old applicants: change relative to 2017 cycle totals

A	Applicant Status	POLAR4	2009	2010	2011	2012	2013	2014	2015	2016	2017	2018
F	Placed	Quintile 1	-24%	-23%	-21%	-21%	-17%	-9%	-4%	-3%	0%	-2%
		Quintile 2	-14%	-15%	-14%	-15%	-11%	-6%	-3%	-0%	0%	-2%
		Quintile 3	-13%	-12%	-11%	-13%	-10%	-8%	-2%	-1%	0%	-3%
		Quintile 4	-10%	-9%	-7%	-11%	-8%	-6%	-2%	-1%	0%	-1%
		Quintile 5	-7%	-8%	-5%	-8%	-6%	-6%	-3%	-1%	0%	-1%





P.29 Placed 18 year old applicants from the UK by POLAR4 quintile: 28 days after A level results day

Placed 18 year old applicants: entry rate

Applicant Status	POLAR4	2009	2010	2011	2012	2013	2014	2015	2016	2017	2018
Placed	Quintile 1	12.8%	13.2%	13.9%	14.0%	15.1%	16.5%	17.4%	18.3%	19.1%	19.3%
	Quintile 2	20.0%	19.9%	20.9%	20.7%	21.9%	23.4%	23.9%	25.3%	25.7%	26.1%
	Quintile 3	24.9%	25.4%	26.5%	25.8%	27.3%	28.4%	29.4%	30.3%	31.1%	30.9%
	Quintile 4	30.9%	31.5%	33.0%	31.4%	32.8%	33.8%	34.8%	35.7%	36.2%	36.6%
	Quintile 5	41.7%	42.0%	43.9%	41.8%	43.1%	43.6%	44.3%	45.6%	46.1%	46.3%

P.30 Placed 18 year old applicants from the UK by POLAR4 quintile: 28 days after A level results day

Applicant Status	POLAR4	2009	2010	2011	2012	2013	2014	2015	2016	2017	2018
Placed	Quintile 1	100	100	100	100	100	100	100	100	100	100
	Quintile 2	156	151	150	148	145	142	137	138	134	135
	Quintile 3	194	192	190	185	181	172	169	166	162	160
	Quintile 4	241	239	237	225	218	205	200	195	189	189
	Quintile 5	325	318	315	299	286	264	255	249	241	240