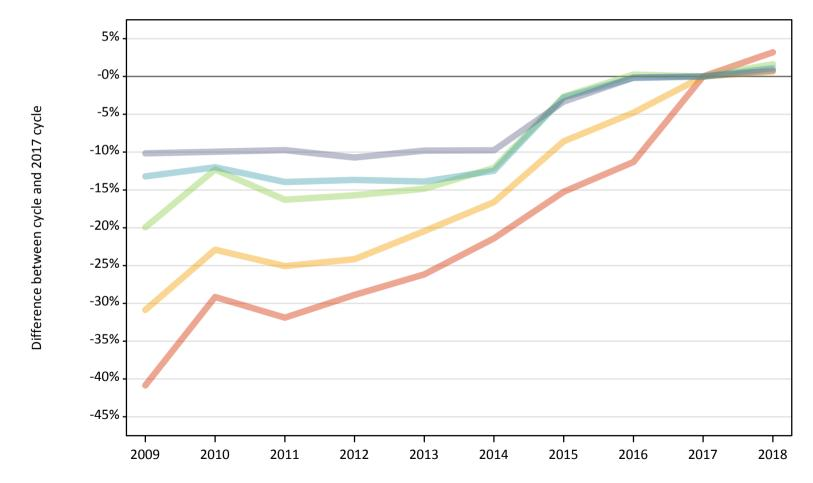
Daily Clearing Analysis: SIMD16



Analysis at 00:05 on Thursday 13 September 2018 (28 days after A level results day)

J.1 Placed applicants from Scotland by SIMD16 quintile: 28 days after A level results day Placed applicants: change relative to 2017 cycle totals





Note: The percentage change is not plotted in the above chart for groups with fewer than 30 placed applicants in any one cycle.

J.2 Placed applicants from Scotland by SIMD16 quintile: 28 days after A level results day

Applicant Status	SIMD16	2009	2010	2011	2012	2013	2014	2015	2016	2017	2018
Placed	Quintile 1	3,000	3,600	3,460	3,610	3,750	3,990	4,300	4,500	5,080	5,240
	Quintile 2	3,790	4,230	4,110	4,160	4,360	4,570	5,010	5,220	5,480	5,520
	Quintile 3	5,040	5,520	5,260	5,300	5,360	5,530	6,120	6,310	6,290	6,390
	Quintile 4	6,740	6,830	6,680	6,700	6,680	6,800	7,550	7,750	7,760	7,850
	Quintile 5	8,880	8,900	8,920	8,830	8,920	8,920	9,560	9,870	9,880	9,960

J.3 Placed applicants from Scotland by SIMD16 quintile: 28 days after A level results day

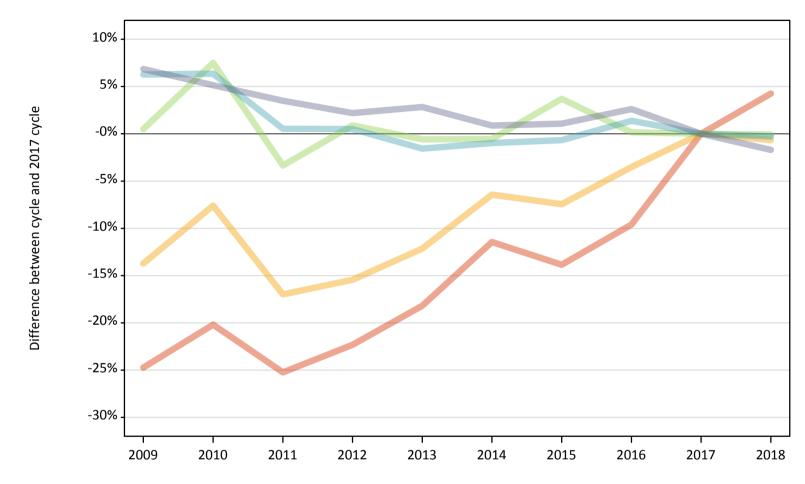
Placed applicants: change relative to 2017 cycle totals

Applicant Status	SIMD16	2009	2010	2011	2012	2013	2014	2015	2016	2017	2018
Placed	Quintile 1	-41%	-29%	-32%	-29%	-26%	-21%	-15%	-11%	0%	3%
	Quintile 2	-31%	-23%	-25%	-24%	-20%	-17%	-9%	-5%	0%	1%
	Quintile 3	-20%	-12%	-16%	-16%	-15%	-12%	-3%	0%	0%	2%
	Quintile 4	-13%	-12%	-14%	-14%	-14%	-12%	-3%	-0%	0%	1%
	Quintile 5	-10%	-10%	-10%	-11%	-10%	-10%	-3%	-0%	0%	1%

Note: The percentage change is not recorded in the above table for groups with fewer than 10 placed applicants in that cycle or in the 2017 cycle.

J.4 Placed 18 year old applicants from Scotland by SIMD16 quintile: 28 days after A level results day Placed 18 year old applicants: change relative to 2017 cycle totals





Note: The percentage change is not plotted in the above chart for groups with fewer than 30 placed applicants in any one cycle.

J.5 Placed 18 year old applicants from Scotland by SIMD16 quintile: 28 days after A level results day

Applicant Status	SIMD16	2009	2010	2011	2012	2013	2014	2015	2016	2017	2018
Placed	Quintile 1	1,060	1,120	1,050	1,090	1,150	1,250	1,210	1,270	1,410	1,470
	Quintile 2	1,690	1,810	1,630	1,660	1,720	1,840	1,820	1,890	1,960	1,950
	Quintile 3	2,580	2,760	2,480	2,590	2,550	2,550	2,660	2,570	2,570	2,570
	Quintile 4	3,790	3,790	3,580	3,580	3,510	3,530	3,540	3,610	3,570	3,560
	Quintile 5	5,440	5,350	5,270	5,200	5,230	5,130	5,150	5,220	5,090	5,000

J.6 Placed 18 year old applicants from Scotland by SIMD16 quintile: 28 days after A level results day

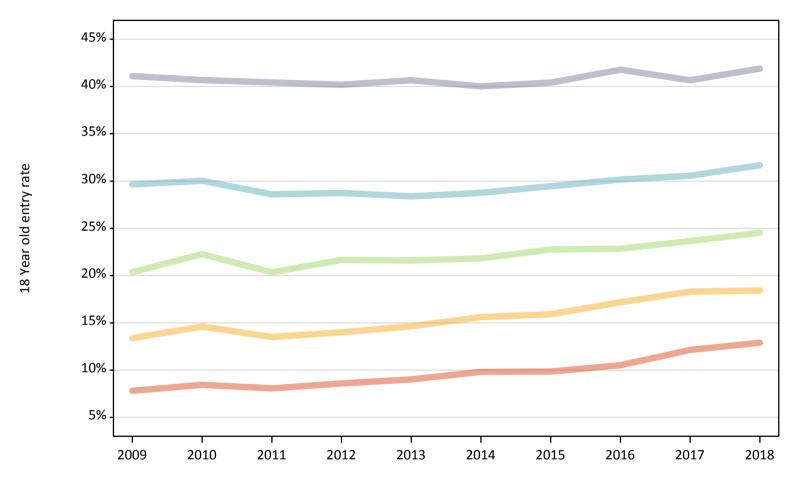
Placed 18 year old applicants: change relative to 2017 cycle totals

Applicant Status	SIMD16	2009	2010	2011	2012	2013	2014	2015	2016	2017	2018
Placed	Quintile 1	-25%	-20%	-25%	-22%	-18%	-11%	-14%	-10%	0%	4%
	Quintile 2	-14%	-8%	-17%	-15%	-12%	-6%	-7%	-4%	0%	-1%
	Quintile 3	1%	8%	-3%	1%	-1%	-1%	4%	0%	0%	-0%
	Quintile 4	6%	6%	1%	1%	-2%	-1%	-1%	1%	0%	-0%
	Quintile 5	7%	5%	3%	2%	3%	1%	1%	3%	0%	-2%

Note: The percentage change is not recorded in the above table for groups with fewer than 10 placed applicants in that cycle or in the 2017 cycle.

J.7 Placed 18 year old applicants from Scotland by SIMD16 quintile: 28 days after A level results day Placed 18 year old applicants: entry rate





J.8 Placed 18 year old applicants from Scotland by SIMD16 quintile: 28 days after A level results day

Placed 18 year old applicants: entry rate

Applicant Status	SIMD16	2009	2010	2011	2012	2013	2014	2015	2016	2017	2018
Placed	Quintile 1	7.8%	8.4%	8.1%	8.6%	9.0%	9.8%	9.8%	10.5%	12.1%	12.9%
	Quintile 2	13.4%	14.6%	13.5%	14.0%	14.6%	15.6%	15.9%	17.2%	18.3%	18.4%
	Quintile 3	20.4%	22.3%	20.3%	21.7%	21.6%	21.8%	22.8%	22.8%	23.7%	24.5%
	Quintile 4	29.7%	30.0%	28.6%	28.7%	28.4%	28.8%	29.5%	30.2%	30.6%	31.7%
	Quintile 5	41.1%	40.7%	40.4%	40.2%	40.7%	40.0%	40.4%	41.8%	40.7%	41.9%

J.9 Placed 18 year old applicants from Scotland by SIMD16 quintile: 28 days after A level results day

Placed 18 year old applicants: entry rate (indexed to 100 = Quintile 1)

Applicant Status	SIMD16	2009	2010	2011	2012	2013	2014	2015	2016	2017	2018
Placed	Quintile 1	100	100	100	100	100	100	100	100	100	100
	Quintile 2	171	173	167	163	162	159	162	163	151	143
	Quintile 3	261	264	252	252	239	223	231	217	195	190
	Quintile 4	380	356	354	335	315	293	299	286	252	246
	Quintile 5	526	482	501	468	451	408	411	397	335	325